

TERRA ANTICA™ COLORBODY™ PORCELAIN



At first glance, Terra Antica is a stunning tile that emits a pure, Old World charm. Designed to simulate terra cotta but, upon further inspection, one can easily recognize the thoroughly modern design influences that are also at work. Random shading highlights this dazzling combination of textures and colors, making Terra Antica the perfect solution for both residential and commercial environments. It comes in four distinct colors, a variety of sizes and is enhanced by dramatic borders and corners with metallic insets. With an imported Mediterranean feel, Terra Antica brings a classic yet modern look to floors, walls, countertops, and more.



TERRA ANTICA™ colorbody™ porcelain

Field Tile





ROSSO TA02









CELESTE/GRIGIO TA04

Decorative Accents



ORO TA01 6 x 12 Decorative Border



ORO TA01 6 x 6 Decorative Border/Insert




BRUNO TA03 6 x 12 Decorative Border




BRUNO TA03 6 x 6 Decorative Border/Insert



ROSSO TA02 6 x 12 Decorative Border



ROSSO TA02 6 x 6 Decorative Border/Insert



CELESTE/GIGIO TA04 6 x 12 Decorative Border



CELESTE/GIGIO TA04 6 x 6 Decorative Border/Insert

CREATIVE IDEAS

Color

ORO TA01

Accent



ROSSO TA02



BRUNO TA03



CELESTE/GRIGIO TA04



TUMBLED STONE
WALNUT TS17
2 x 12 Rope Accent Strip



FASHION ACCENTS BURNISHED HONED FA09 2 x 12 Accent Strip



TUMBLED STONE TERMESSOS TS64 4 x 13 Accent Strip



TUMBLED STONE AUTUMN MIST/MULTI TS93 5 x 9 Accent Strip

Backsplash Design Ideas



Backsplash features Celeste/Grigio 12×12 field tile and coordinating 6×6 decorative insert.

Pattern Ideas



BRICK PATTERN WITH BORDER



GRID PATTERN



HOPSCOTCH PATTERN



DIAMOND PATTERN WITH CORNER AND BORDER

SIZES

		SQ.FT. CARTON	PCS. PER CARTON
18 x 18 Field Tile	(17-13/16" x 17-13/16") (45.2 cm x 45.2 cm)	18.00	8
I2 x I2 Field Tile	(11-13/16" x 11-13/16") (30.0 cm x 30.0 cm)	15.00	15
6 x 6 Field Tile	(5-13/16" × 5-13/16") (14.7 cm × 14.7 cm)	11.00	44
6 x 12 Decorative Border	(5-13/16" x 11-13/16") (14.7 cm x 30.0 cm)		10
6 x 6 Decorative Corner/Insert	(5-13/16" x 5-13/16") (14.7 cm x 14.7 cm)		4

RESIDENTIAL USAGE

FLOORS	WALLS	COUNTERTOPS	EXTERIOR PATIOS	EXTERIOR POOL DECKS
F	W	С	EP	ED

COMMERCIAL USAGE

		INTERIOR		EXT	ERIOR
	RESIDENTIAL	LIGHT COMMERCIAL	COMMERCIAL	RESIDENTIAL	. COMMERCIAL
Floors/Patios	✓	✓	✓	~	
Walls/Backsplashes	~	✓	✓	~	✓
Countertops	~	✓	✓	~	✓
Pool Decking	~			~	
Pool Linings	~	✓	~	✓	~

Suitable for freezing and non-freezing climates when proper installation methods are followed.

NOTES

Special care should be taken when grouting with dark pigmented colors. A grout release is recommended to prevent finely powdered pigments from lodging in the pores of the tile surface. Use of a modified latex thin-set is recommended for installation.

Since there is shade variation in all natural products, the tile and trim supplied for your particular installation may not match these samples. Final selection should be made from actual tiles and trim and not from tile and trim samples or color reproductions. Manufactured in accordance with ANSI A137.1 standards.

Strong random shading is a part of the natural beauty of this product. To achieve the maximum intended results, tile should be pulled from multiple cartons and placement decided upon prior to installation.

Water, oil, grease, etc. create slippery conditions. Floor applications with exposure to these conditions require extra caution in product selection. Not for use on ramps.

For additional information, refer to "Factors to Consider" at http://daltile.com/factors-to-consider.cfm.

TRIM

TY	PE	NUMBER	SIZE	PCS. PER CARTON
Bul	Inose	P-43C9	3 x 12	30
Co	ve Base*	S-36C9T	6 x 12	30
Co	ve Base Outcorner	SC-36C9T	I × 6	15

^{*} Cove Base trim is intended to coordinate with floor field tile in the standard 90-degree installation position.

SHADE VARIATION



RANDOM (V4)

Extreme color and texture variation from tile to tile and within each tile; a random look.

INSTALLATION

THICKNESS	GROUT JOINT RECOMMENDATION	
5/16"	3/16"	

DYNAMIC C.O.F. (WET): 2

The higher the rating, the higher the slip resistance.

I < .42			
2 ≥ .42			

STATIC C.O.F. (WET): 3

Ι	I < .50	
2	2 .5059	
3	3 ≥ .60	

TEST RESULTS

	ASTM#	RESULT
Water Absorption	C373	< 0.5%
Breaking Strength	C648	> 437 lbs.
Scratch Hardness	MOHS	8.5
Chemical Resistance	C650	Resistant
Dynamic C.O.F.	A137.1	≥ 0.42
Static C.O.F.	C1028	Wet: ≥ 0.60 Dry: ≥ 0.75
Abrasion Resistance	C1027	4

Dynamic C.O.F. (Wet) value as measured by the DCOF Acu $\mathrm{Test}^{\scriptscriptstyle{\mathrm{TM}}}$ helps to assess a products suitability for a commercial environment. For more information, visit our website at www.daltile.com/DCOF.

TERRA ANTICA™ colorbody™ porcelain







By their very design, Daltile products can help make it easier for you to earn LEED $^{\circ}$ points and/or points towards many industry leading green home building programs. From using recycled material content to establishing manufacturing facilities within 500 miles of your project, we help ensure you don't have to compromise your design to be environmentally conscious. For detailed information, visit daltilegreenworks.com.











All or selected items within this series are made in the USA. For more information visit www.daltile.com/TerraAntica

