

Buy it for looks. Buy it for life.®

DESCRIPTION

- Metal construction with various finishes identified by suffix
- Designed to be installed through 2, 1-1/4" and 1, 1" min. dia holes 8" on center
- 1/2" copper connections
- Adaptable for non-8" centers

OPERATION

- Maximum handle rotation angle is 90° to full on for either handle
- Rotate hot side counterclockwise to open and clockwise to close
- Rotate cold side clockwise to open and counterclockwise to close

Flow

 Flow is limited to 1.5 gpm max (5.7L/min) at 60 psi, for products made before October 2008 flow is limited to 2.2 gpm max (8.3 L/min)

CARTRIDGE

 1224 cartridge design nonmetallic/nonferrous and stainless steel material

STANDARDS

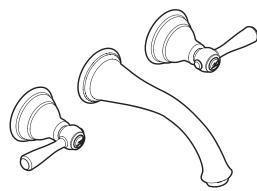
When trim kit is added to M-Pact valve, the product is:

- Third party certified to WaterSense,® ASME A112.18.1, ICC A117.1 and all applicable requirements referenced therein
- Certified to ANSI/NSF 61/9
- Complies with California Proposition 65 and with the Federal Safe Water Drinking Act
- ADA for lever handle

WARRANTY

- Lifetime limited warranty against leaks, drips and finish defects to the original consumer purchaser
- 5 year warranty if used in commercial installations

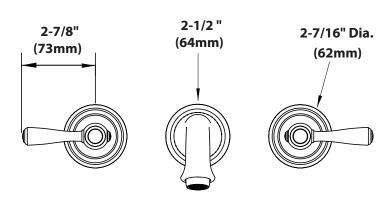


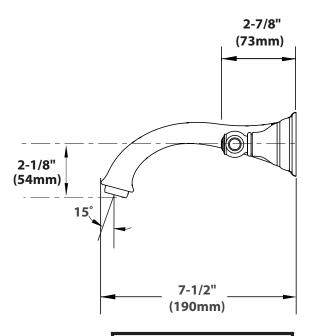


Kingsley™ Two-Handle Wall Mount Faucet

Models: T6107 series







M•Pact™ System

CRITICAL DIMENSIONS

(DO NOT SCALE)

MAX WALL THICKNESS 1-3/4" (45mm)

FOR MORE INFORMATION CALL: 1-800-BUY-MOEN www.moen.com