

DESCRIPTION Various finishes identified by suffix Handheld shower 69" double interlock spiral hose (metal)

- Double check valves in handshower
- 30" slide bar with push button height selection

OPERATION

- 4-function: massage, vigorous, full and combination: rotate outer ring to select
- Handshower holder rotates to adjust angle of hand shower

FLOW

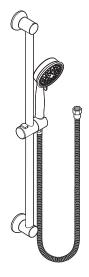
EP suffix models are limited to 2.0 gpm (7.6 L/min) at 80 psi

STANDARDS

- Designed and manufactured to comply with the applicable requirements of ASME A112.18.1/CSA B-125.1 and ASSE 1014 and all applicable specifications referenced therein
- EP suffix models are third party certified to WaterSense®

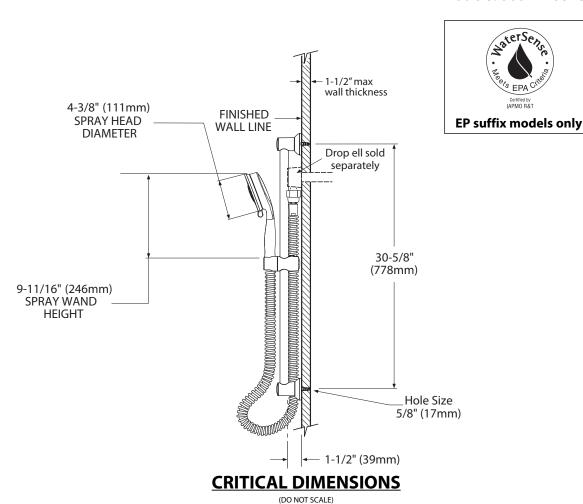
WARRANTY

Lifetime limited warranty against material or manufacturing defects



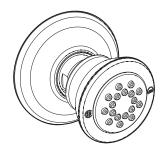
4-Function Massaging Handshower w/Slide Bar

Models: 3667EP series



FOR MORE INFORMATION CALL: 1-800-BUY-MOEN





Small Single Function Body Spray

Models: A501 series

DESCRIPTION

- Metallic spray face and shell
- Brass swivel ball assembly
- 1/2" IPS connection
- Available in various finishes identified by suffix

OPERATION

Single spray function

FLOW

• Designed to deliver 1.75 gpm max (6.6 L/min) at 80 psi

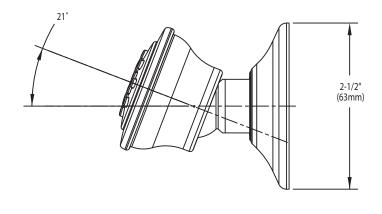
STANDARDS

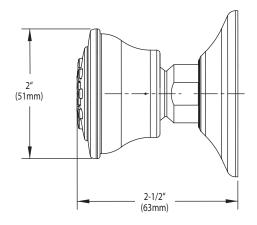
 Third party certified to ASME A112.18.1/CSA B125.1 and all applicable requirements referenced therein

WARRANTY

· Warranted for one year against material or manufacturing defects

A501 Series





CRITICAL DIMENSIONS

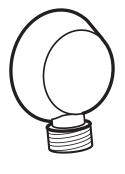
(DO NOT SCALE)

FOR MORE INFORMATION CALL: 1-800-BUY-MOEN



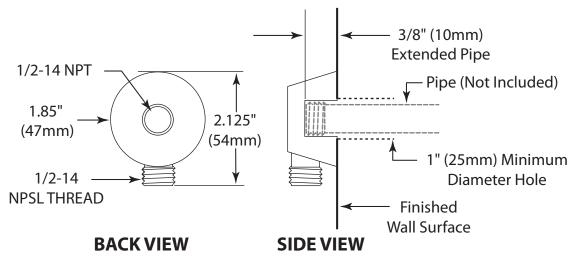
DESCRIPTION

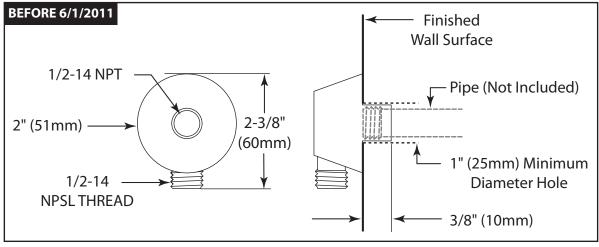
- Metal construction with various finishes identified by suffix WARRANTY
- Warranted for one year against material or manufacturing defects



DROP ELL

Models: A725 series





CRITICAL DIMENSIONS

(DO NOT SCALE)

FOR MORE INFORMATION CALL: 1-800-BUY-MOEN



DESCRIPTION

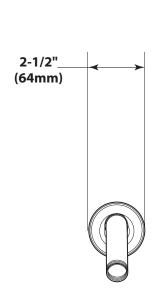
Metal construction with various finishes identified by suffix WARRANTY

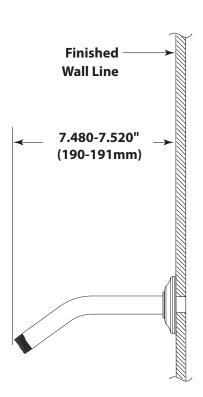
- Lifetime limited warranty against finish defects to the original consumer purchaser
- 5 year warranty if used in commercial installations



Shower Arm and Flange

Models: S122 series





CRITICAL DIMENSIONS

(DO NOT SCALE)



Buy it for looks. Buy it for life.®

DESCRIPTION

• Digital thermostatic valve design with 3/4" inlet push fit connections and 1/2" outlet push fit connections

OPERATION

- Temperature range adjustment from 60 degrees F to 120 degrees F (16 degrees C to 49 degrees C). Factory maximum setting is 115 degrees (46 degrees C)
- Must be used with TS3420 or TS295 series
- · Valve must be installed in an area that has an access panel
- Electrical power supply requirements 240V/ 50-60Hz or 120V/ 60Hz

FLOW

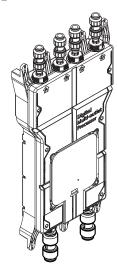
- Designed to deliver 17.5gpm (66 L/min) at 45 psi unrestricted flow. Min flow 2.4 gpm (9.1 L/min)
- Designed to deliver 6.0 gpm (22.7 L/min) at 45 psi (one outlet)

STANDARDS

- Third party certified to meet ASME A112.18.1/CSA B-125.1, CSA B125.3, ASSE 1016, ASSE 1070 and all applicable requirements referenced therein
- Third party certified to meet UL1951
- Third party certified to meet FCC part 15

WARRANTY

- Lifetime 5 year warranty against leaks, drips and operation defects to the original consumer purchaser
- 1 year warranty if used in commercial installations



ioDIGITAL[™] Thermostatic Shower Valve

Model: \$3384

				Pressure Differential-psi (kPa) (one outlet)										
			Pressure	psig kPa	5 34	10 69	20 138	30 207	45 310	60 413	80 551	100 689		
	STANDARD 16"		Flow	gpm L/min	2.53 9.6	4.01 15.2	4.57 17.3	5.68 21.5	6.75 25.5	7.48 28.3	8.2 31.0	8.7 32.9		
	STANDARD 16"————————————————————————————————————													
	13-3/4" MIN (349mm)		STUD — -	1										
	(349mm)	•	3100											
				1										
	13-1/2" (342mm)		2 11/22"											
	(34211111)		3-11/32" (85mm)	1										
1						Valve Mounting Orientations								
								M Sa _						
	Valve Mounting Orientat									-				
												_		
		PUSH FIT CONNECTORS		1] '						
		TO BE USED WITH COPPER, PEX, OR CPVC						/						
		COPPER, PEX, OR CPVC					7							
						25	.		_					
	Digital Multi-outlet	_				₽				4 3	A			
	Processor 6													
23-1/8"±1/4" 29-5/8" (587±6mm) (752mm)		<i>></i>)				9	8							
(752mm)		$(\mathcal{L},$							`	4				
					Œ	M .			_					
		POWER CABLE (6')(_{2m)}		Œ				e Toman		aê ale	ا ما		
	·		,		€t	3			3					
					•									
				1					9					
				1	1 6									
<u> </u>				}	`	@ L		***						
				2x4"	0				ECEO					
•	HOT \ COLD									W				
						X				•	= <u>=</u> =			
						_ A		 .				-		
		▲Caution: Risk of Product Damage												
		CRITICAL	DIMENS	ION	ς									
	DATA CABLE (30')(9.2 m)	CITITIONE	DIMENS	·	<u></u>									

(DO NOT SCALE)

TO ORDER PARTS CALL: 1-800-BUY-MOEN



FAUCET DESCRIPTION

- Metal construction with various finishes identified by suffix
- Immersion™ Rainshower Technology channels water through a spoke design – concentrating and magnifying the natural force of your water to dramatically enhance your shower experience.

OPERATION

Single function

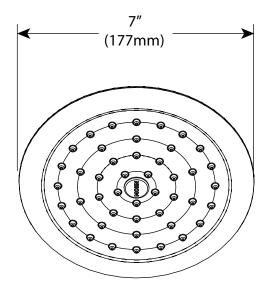
FLOW

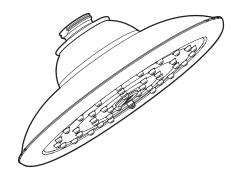
- Showerhead limited to 2.5 gpm (9.5 L/min) at 80 psi EP suffix models are limited to 2.0 gpm (7.76 L/min) at 80 psi

- Third party certified to meet ASME A112.18.1/ CSA B125.1 and
- all applicable requirements referenced therein EP suffix models are IAPMO Green listed and third party certified to WaterSense®

WARRANTY

- Lifetime limited warranty against leaks, drips and finish defects to the original consumer purchaser
- 5 year warranty if used in commercial installations




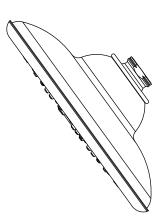


Single Function Rainfall Showerhead with Immersion™ Rainshower **Technology**

Models: S6310 series







CRITICAL DIMENSIONS

(DO NOT SCALE)

FOR MORE INFORMATION CALL: 1-800-BUY-MOEN



Buy it for looks. Buy it for life.®

Specifications

DESCRIPTION

- Metal construction with various finishes identified by suffix
- Includes four single-function body sprays
- Includes 7" rainshower showerhead, arm and flange
- Includes four function hand shower with 69" hose assembly, drop ell and slide bar
- Includes digital controller for temperature, flow, & spray outlet on/off control

OPERATION

- Digital Thermostatic control
- Digital control dial controls temperature with LED indicators & numeric readout on LCD screen
- Digital control dial controls the flow rate with LED indicators
- Digital on/off button
- Digital pause button
- Digital spray outlet on/off control with graphics on LCD screen
- 4 digital presents for temperature, flow rate, and spray outlet on/off selections
- Temperature range adjustment from 60 degrees F to 120 degrees F (16 degrees C to 49 degrees C). Factory maximum setting is 115 degrees (46 degrees C)

FLOW

- Showerhead and handshower limited to 2.5 gpm (9.5 L/min)
- Bodysprays limited to 1.75 gpm (6.6 L/min) each

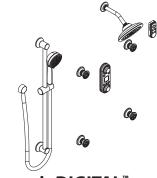
STANDARDS

- Third party certified to meet ASME A112.18.1/CSA B-125.1 and all applicable requirements referenced therein including ASSE 1016
- Digital controller third party certified to meet UL1951
- Digital controller and Remote control third party certified to meet FCC part 15

WARRANTY

- Lifetime limited warranty against finish defects to the original consumer
- 5 year warranty against leaks, drips and operation defects to the original consumer purchaser
- 5 year warranty against finish defects if used in commercial installations

commercial installations

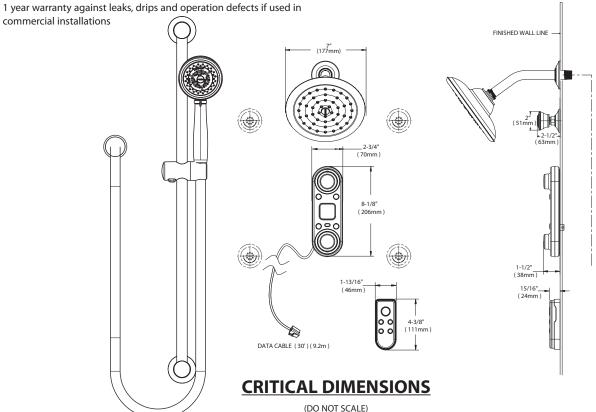


ioDIGITAL[™] 3/4" Vertical Spa

Models: TS295 series, TS3420 series **Optional Remote:** SA340 series

(Sold separately)

Valve: S3384 (Sold separately)



TO ORDER PARTS CALL: 1-800-BUY-MOEN www.moen.com