# ASSEMBLY & INSTALLATION INSTRUCTIONS



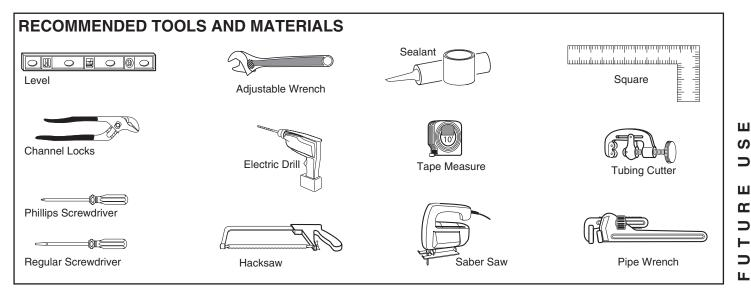
### **Porcher Solutions Lavatories**

#### Semi-Encastre Lavatory 23500

Thank you for selecting our Porcher product. To ensure that your installation proceeds smoothly, read these instructions carefully before you begin. Also, review the recommended tools and materials section. Carefully unpack and examine your new plumbing fixture.

**CAUTION: CHINA LAVATORIES MAY BE HEAVY AND ARE FRAGILE. USE EXTREME CARE WHEN HANDLING!** NOTE: Pictures may not exactly define contour of china and components.

## ALL INSTALLATION PROCEDURES MUST COMPLY IN STRICT ACCORDANCE WITH APPLICABLE LOCAL PLUMBING AND BUILDING CODES



#### **REPLACEMENT USE**

When replacing an original unit be sure to shut off water supply *before* removing the unit or disconnecting water supply lines and drain fittings. Original supply lines and shutoff valves should be replaced and used with fittings and adapters to match the hookups on the replacement unit.

#### **A** USE TEFLON SEALANT TAPE ON PIPE THREADS FOR WATERTIGHT CONNECTIONS!

PORCHER SOLUTIONS SEMI-ENCASTRE:	LAVATORY NUMBER	TEMPLATE	MOUNTING KIT 262
Single Hole Lavatory	23500-01.XXX	7301530-400	7301531-100.0070A
Three Holes (8" spread) Lavatory	23500-03.XXX	7301530-400	7301531-100.0070A

£

0

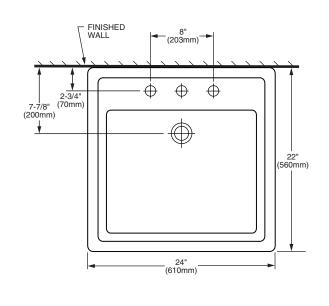
ш.

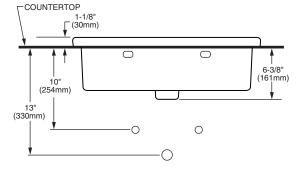
А < В

ഗ

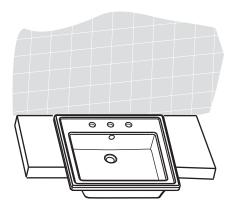
#### **ROUGH-IN DIMENSIONS**

Note: dimensions are nominal and may vary within the range of manufacturing tolerances.

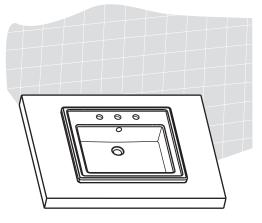





This lavatory can be installed 2 different ways. Please follow the instructions for your installation method.

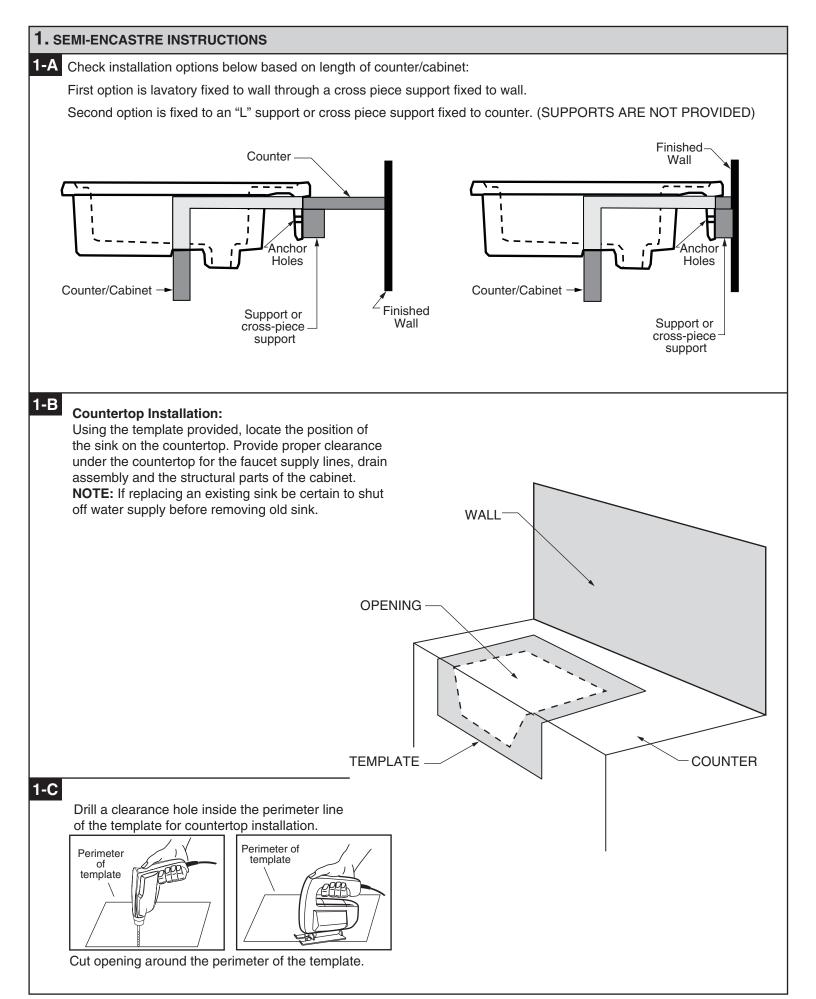


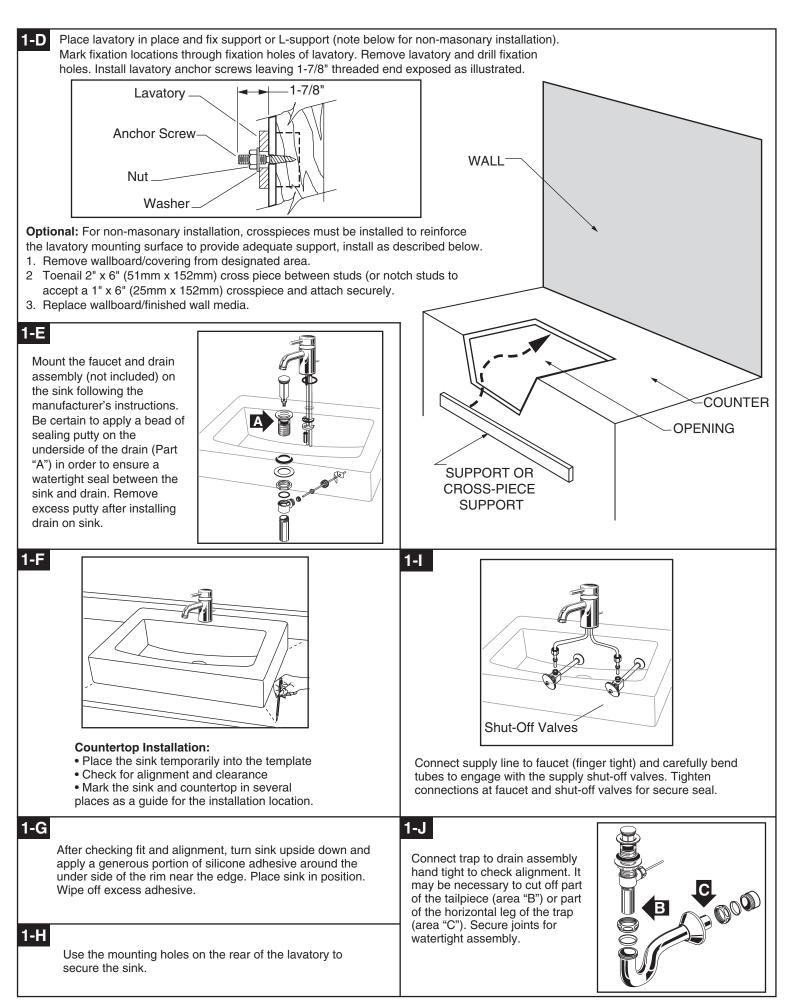
1. SEMI-ENCASTRE ABOVE COUNTER

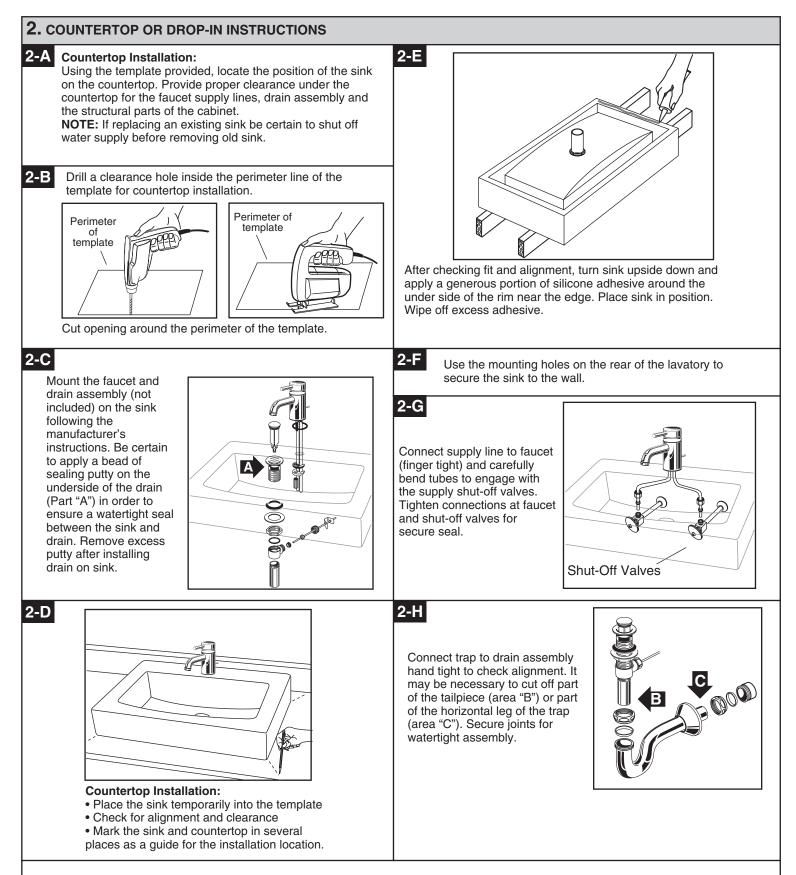


2. COUNTERTOP DROP-IN









#### CARE AND MAINTENANCE

Do not use harsh abrasives or caustic cleaners to clean fixture surfaces. A mild detergent, warm water, and a soft cloth will remove normal dirt and soap accumulations from fittings and surfaces. Rinse thoroughly after cleaning and polish with a soft dry cloth to restore original luster of material.

#### PORCHER ONE-YEAR LIMITED WARRANTY

If inspection of this Porcher plumbing product, within one year after its initial purchase, confirms that it is defective in materials or workmanship, Porcher will repair or, at its option, exchange the product for a similar model.

This warranty **does not apply** to local building code compliance. Since local building codes vary considerably, the purchaser of this product should check with a local building or plumbing contractor to insure local code compliance before installation.

This warranty **shall be void** if the product has been moved from its initial place of installation; if it has been subjected to faulty maintenance, abuse, misuse, accident or other damage; if it was not installed in accordance with Porcher's instructions; or if it has been modified in a manner inconsistent with the product as shipped by Porcher.

Porcher's option to repair or exchange the product under this warranty does not cover any labor or other costs of removal or installation, nor shall Porcher be responsible for any other incidental or consequential damages attributable to a product defect or to the repair or exchange of a defective product, all of which are expressly excluded from this warranty. (Some states or provinces do not allow the exclusion or limitation of implied warranties, so this exclusion may not apply to you.)

This warranty gives you specific legal rights. You may have other statutory rights that vary from state to state or from province to province, in which case this warranty does not affect such statutory rights.

For service under this warranty, it is suggested that a claim be made through the contractor or dealer from or through whom the product was purchased, or that a service request (including a description of the product model and of the defect) be sent to the following address:

#### In the United States:

Porcher P.O. Box 6820 Piscataway, New Jersey, 08855 Attention: Director of Consumer Affairs

For residents of the United States, warranty information may also be obtained by calling the following toll free number: (800) 359-3261

#### In Canada:

Porcher 5900 Avebury Ave. Mississauga, Ontario Canada L5R 3M3

Toronto Area: (905) 306-1093 Toll Free: (800) 387-0369

#### In Mexico:

Porcher Planta Santa Clara Via Morelos #330 Santa Clara Coatitla Ecatepec de Morelos 55540, Estado de Mexico, Mexico