




Dryer Interlock Control Box Model IL115/IL230

No more worries about lint and humidity due to fan failure.



Dryer Starter Control IL115/IL230 is a pre-wired unit with dryer plug for easy and simple installation for the electrician. This control works in conjunction with the booster fan. When booster fan is in "ON" it will engage power to the starter control box and only then the dryer can be turned "ON".

NOTE:

If booster fan for any reason does not work, the dryer can not be turned "ON".

Dryer Starter Control Box is available as a complete assembly or separately packed rough in box. Control assembly, dryer receptacle and cover plate separately packed.

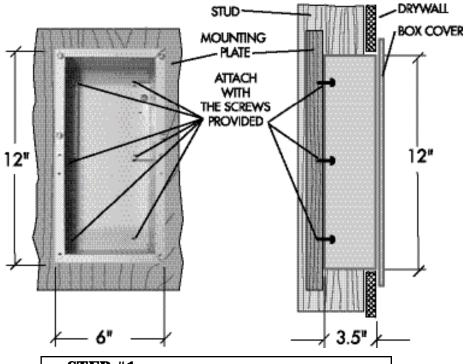
Soler & Palau USA


6393 Powers Avenue Jacksonville, FL 32217 p. 800.961.7370 f. 800.961.7379

www.solerpalau-usa.com



Installation Instructions



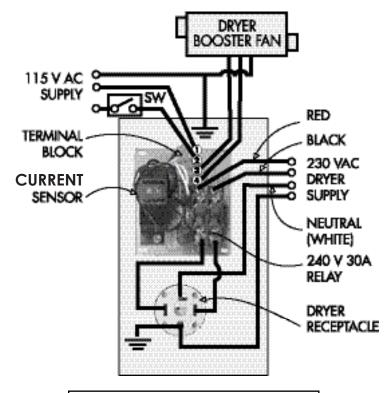


STEP #1 Install rough-in starter control box and provide power supply

STEP #2
Install control assembly



STEP #3 Install dryer receptacle

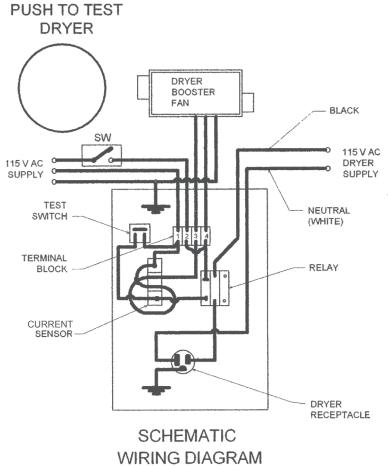


STEP #4 Connect power supply

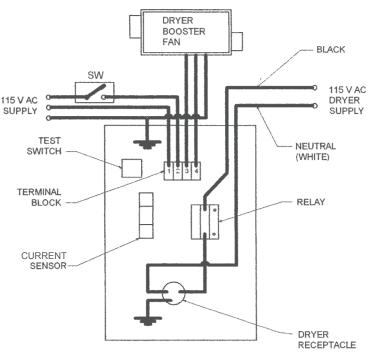


STEP #5 Install cover plate

Dryer Booster Fan Control IL115 & IL230



FAN: 115 V, 60Hz, 15A max. **DRYER:** 115 V, 60Hz, 15A max.



INSTALLATION CONNECTIONS



6393 Powers Avenue Jacksonville, FL 32217 p. 800.961.7370 f. 800.961.7379

www.solerpalau-usa.com