Cabo Grande Wall (Compact Fluorescent)

700WSCBOGH -CF 1.0



GENERAL PRODUCT INFORMATION:

This product is suitable for damp locations.

This product can mount to either a 4" square electrical box with round plaster ring or an octagon electrical box.

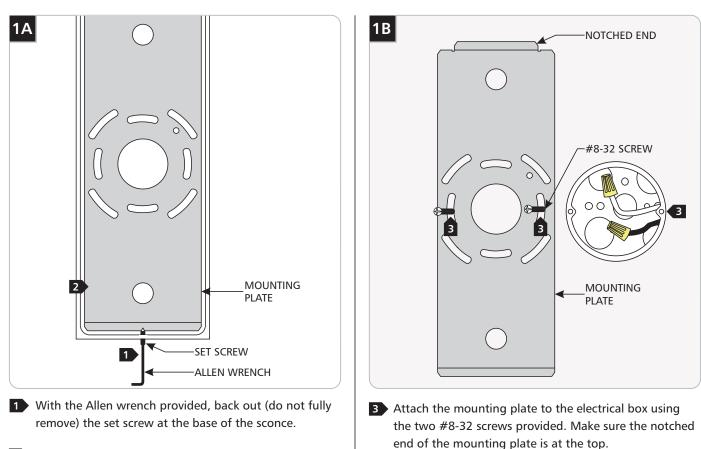




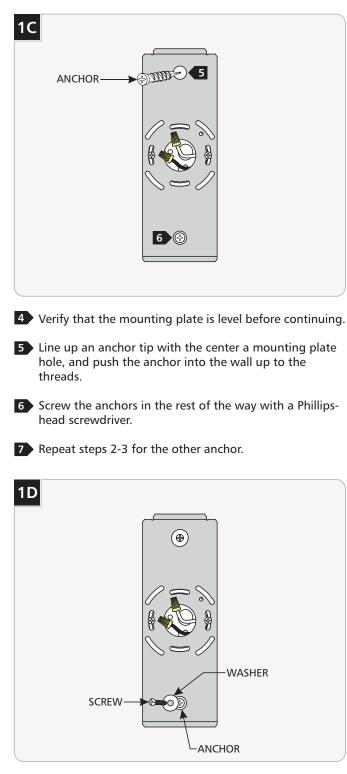
CAUTION-RISK OF FIRE

This product requires installation by a qualified electrician. Before installing be sure to read all instructions and DISCONNECT POWER TO THE ELECTRICAL BOX.

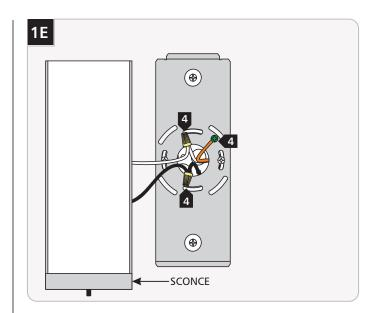
Mount the Sconce to the Electrical Box



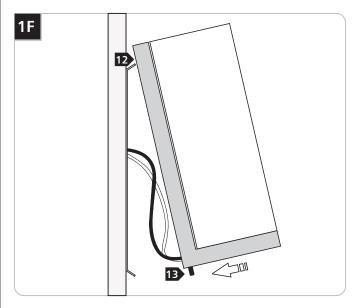
2 Remove the mounting plate from the back of the sconce.



Slide a #8 screw through a washer and screw it into an anchor. Repeat for the other anchor to secure the mounting plate to the wall.

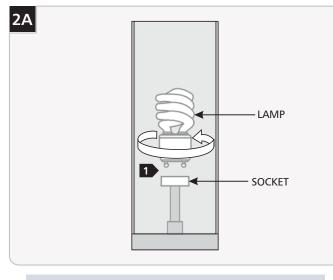


- Connect the mounting plate ground wire to a suitable ground according to local electrical codes.
- 10 Connect the white sconce wire to the neutral power line wire with a wire nut.
- 1 Connect the black sconce wire to the hot power line wire with a wire nut.



- 12 Hook the top of the sconce to the top of the mounting plate and swing the bottom of the sconce toward the plate until it is flush with the wall.
- Tighten the set screw at the bottom of the sconce to secure it to the mounting plate.

Install the Lamp



CAUTION: To reduce the risk of a burn or electric shock during relamping, disconnect the power to the fixture.

Use **MAX** 120 Volt, **18** Watt Type GU24 Base Self-Ballasted Spiral Compact Fluorescent Lamp.



Push the lamp pins into the large portion of the socket slots and rotate it clockwise to lock it in place securely.

Statement of Warranty

Tech Lighting warrants all products manufactured to be free from defects in material and workmanship under normal use for 3 years after the date of original purchase. This warranty only applies when components, including power supplies, have been provided by Tech Lighting.

Upon confirmation of a defect or failure, at our discretion we will repair or replace the item or will refund your purchase price if repair or replacement is not possible or practical. Our warranty covers only the product itself; we will assume no liability for labor costs, installation costs, or other losses.

SAVE THESE INSTRUCTIONS!



www.techlighting.com

© 2008 Tech Lighting, L.L.C. All rights reserved. The "Tech Lighting" graphic is a registered trademark of Tech Lighting, L.L.C. Tech Lighting reserves the right to change specifications for product improvements without notification. A Generation Brands Company