


SUBMITTAL COVER SHEET

PROJECT NAME _____ ARCHITECT _____ ENGINEER CONTRACTOR _____ REFERENCE DATE _____ SUBMITTED BY



SPECIFICATIONS			
Cooling Capacity (BTU/hr)	9000		
Heating Capacity (BTU/hr)	110	000	
Voltage/Phase/Frequency	208-230V, 1 Phase, 60 Hz		
Voltage Range	187-253V		
	Low	235	
Indoor Unit Air Flow (CFM)	Medium	259	
	High	294	
Drain Port O.D.	1"		
Drain Port Lift	20.8		
Recommended Breaker (Amps)	15		
	Low	33	
Sound Pressure (dB(A))	Medium	36	
	High	38	
Refrigerant	R410A		

- Single or multi-zone compatible
- Wireless Remote Control with "Follow Me" Technology
- Slim design for easy install between 16" joists
- Serviceable from below
- Washable filter
- Humidity sensor
- Built in drain pump
- Sleep Mode
- Turbo Mode
- 24-Hour Timer Feature
- Quiet operation as low as 31 dB
- High efficiency up to 24 SEER2

LINE SET REQUIREMENTS		
Connection Type	Flare	
Liquid	Ø1/4" (Ø6.35mm)	
Gas	Ø3/8" (Ø9.52mm)	

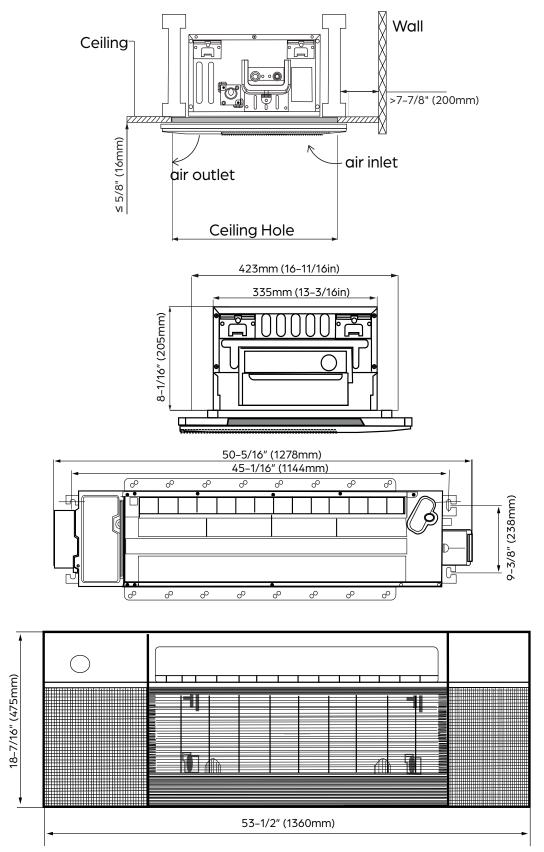
DIMENSIONS AND WEIGHT		
	Width	50-5/16"
Unit Dimensions	Depth	13–3/16"
	Height	9"
Carton Dimensions	Width	57-5/8"
	Depth	22–1/2"
	Height	22-1/2"
Net Weight	58.4 lbs.	
Gross Weight	81.3 lbs.	





IDU DIMENSIONS - DRAL09F1A






Specifications are subject to change without notice. © 2023 Ferguson Enterprises LLC www.durastar.com



SUBMITTAL COVER SHEET

PROJECT NAME _____ ARCHITECT _____ ENGINEER CONTRACTOR REFERENCE SUBMITTED BY DATE



SPECIFICATIONS				
Cooling Capacity (BTU/hr)	12000			
Heating Capacity (BTU/hr)	125	500		
Voltage/Phase/Frequency	208-230V, 1	208-230V, 1 Phase, 60 Hz		
Voltage Range	187-253V			
	Low	247		
Indoor Unit Air Flow (CFM)	Medium	282		
	High	312		
Drain Port O.D.	1"			
Drain Port Lift	20.8			
Recommended Breaker (Amps)	15			
	Low	34.5		
Sound Pressure (dB(A))	Medium	38.5		
	High	40.5		
Refrigerant	R410A			

- Single or multi-zone compatible
- Wireless Remote Control with "Follow Me" Technology
- Slim design for easy install between 16" joists
- Serviceable from below
- Washable filter
- Humidity sensor
- Built in drain pump
- Sleep Mode
- Turbo Mode
- 24-Hour Timer Feature
- Quiet operation as low as 32.5 dB
- High efficiency up to 23 SEER2

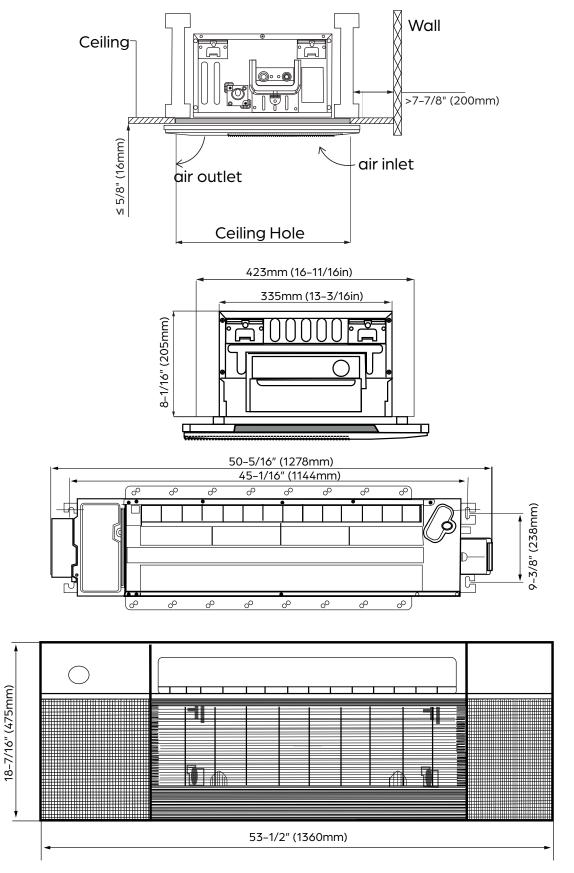
LINE SET REQUIREMENTS		
Connection Type	Flare	
Liquid	Ø1/4" (Ø12.70mm)	
Gas	Ø1/2" (Ø9.52mm)	

DIMENSIONS AND WEIGHT		
	Width	50-5/16"
Unit Dimensions	Depth	13–3/16"
	Height	9"
Carton Dimensions	Width	57-5/8"
	Depth	22-1/2"
	Height	22-1/2"
Net Weight	60.7 lbs.	
Gross Weight	82.9 lbs.	





IDU DIMENSIONS - DRAL12F1A




Specifications are subject to change without notice. © 2023 Ferguson Enterprises LLC www.durastar.com



SUBMITTAL COVER SHEET

PROJECT NAME _____ ENGINEER CONTRACTOR _____ REFERENCE SUBMITTED BY DATE



SPECIFICATIONS				
Cooling Capacity (BTU/hr)	18000			
Heating Capacity (BTU/hr)	190	000		
Voltage/Phase/Frequency	208-230V, 1 Phase, 60 Hz			
Voltage Range	187-253V			
	Low	207		
Indoor Unit Air Flow (CFM)	Medium	300		
	High	352		
Drain Port O.D.	1"			
Drain Port Lift	20.8			
Recommended Breaker (Amps)	15			
	Low	34		
Sound Pressure (dB(A))	Medium	41		
	High	44		
Refrigerant	R410A			

- Single or multi-zone compatible
- Wireless Remote Control with "Follow Me" Technology
- Slim design for easy install between 16" joists
- Serviceable from below
- Washable filter
- Humidity sensor
- Built in drain pump
- Sleep Mode
- Turbo Mode
- 24-Hour Timer Feature
- Quiet operation as low as 35 dB
- High efficiency up to 21 SEER2

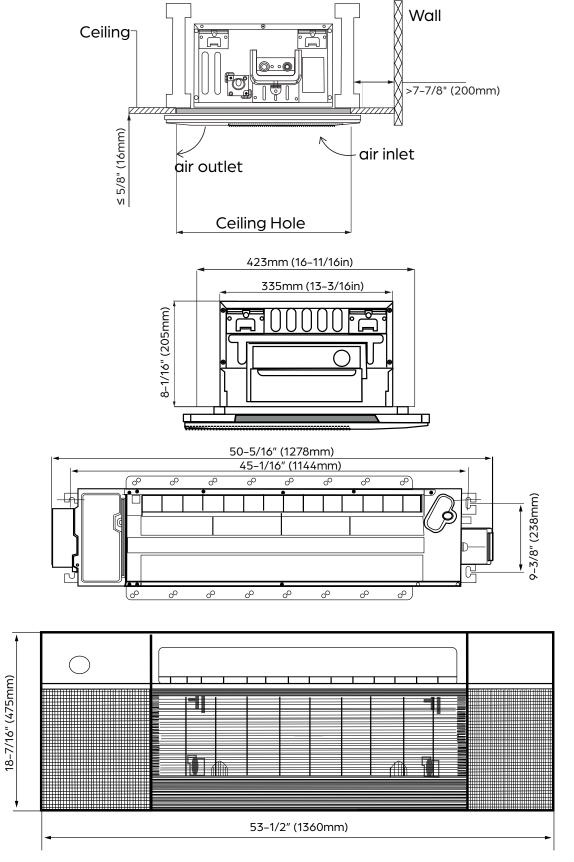
LINE SET REQUIREMENTS		
Connection Type	Flare	
Liquid	Ø1/4" (Ø6.35mm)	
Gas	Ø1/2" (Ø12.7mm)	

DIMENSIONS AND WEIGHT		
	Width	50-5/16"
Unit Dimensions	Depth	13–3/16"
	Height	9"
Carton Dimensions	Width	57-5/8"
	Depth	22-1/2"
	Height	22-1/2"
Net Weight	60.7 lbs.	
Gross Weight	82.9 lbs.	





IDU DIMENSIONS - DRAL18F1A





Specifications are subject to change without notice. © 2023 Ferguson Enterprises LLC www.durastar.com



55,000 BTU/H SIRIUS HEAT MULTI-ZONE HEAT PUMP

SUBMITTAL COVER SHEET





- High heating capacity at 0°F
- Variable speed inverter compressor
- Low ambient heating down to -22°F
- Low ambient cooling down to 5°F
- Quiet operation
- Included base pan heater
- Auto restart
- · Anti-corrosive coil coating
- Port adaptors included

CAPACITIES		DUCTLESS	MIXED	DUCTED
Cooling	Rated ¹	55000	55000	55000
	at 5°F³	43410	40660	37910
(BTU/hr)	Minimum	11600	15500	19400
	Maximum	56900	57000	57100
	Rated ²	55000	55000	55000
Heating (BTU/hr)	at 5°F4	45500	45750	46000
	Minimum	33000	48500	15500
	Maximum	63000	62300	61600
Nominal ODU Capacity ⁵		550	000	

SYSTEM DATA			
Refrigerant Type	R-410A		
Refrigerant Charge (oz.)	162.26		
Design Pressure (PSIG)	550/340		
Outdoor Coil Coating	Golden Fin Coating		

EFFICIENCY DATA	DUCTLESS	MIXED	DUCTED
SEER2	20.00	19.40	18.80
EER2	10.50	10.50	10.50
HSPF2	9.50	9.40	9.30
SEER	19.00	19.00	19.00
EER	10.50	10.50	10.50
HSPF	10.80	10.90	11.00
COP at 47°F	3.20	3.20	3.20
COP at 5°F	1.80	1.85	1.90





DURASTAR

55,000 BTU/H SIRIUS HEAT MULTI-ZONE HEAT PUMP

SPECIFICATIONS - DRA5H55M1A

SIRIUS HEAT

LINE SET REQUIREMENTS		
Connection Type	Flare	
Liquid	5 x Ø1/4" (Ø6.35mm)	
Gas	3 x Ø3/8" (Ø9.52mm) 2 x Ø1/2" (Ø12.7mm)	
Refrigeration Adaptors Included	3 x 3/8"1/2" 2 x 1/2"3/8" 2 x 1/4"3/8" 2 x 1/2"5/8"	
Minimum Indoor Units Connected	2	
Pre-Charge Length	123'	
Maximum Length (combined IDUs)	263'	
Maximum Length (per IDU)	115'	
Minimum Length (per IDU)	10'	
Max. Height Differential between IDU and ODU	49'	
Max. Height Differential between IDUs	33'	
Additional Refrigerant for Ø1/4" Liquid Pipe (oz./ft)	0.161	
Additional Refrigerant for Ø3/8" Liquid Pipe (oz/ft)	0.322	

ELECTRICAL DATA	DUCTLESS	DUCTED
Voltage/Phase/Frequency	208-230V, 1 Phase, 60 Hz	
Voltage Range	187-253V	
Recommended Breaker (Amps)	60	
Minimum Circuit Ampacity (Amps)	40	
Communication Wire Size	14*4 AWG Stranded	
Rated Current - Cooling (Amps) ¹	23.5	23.5
Rated Current - Heating (Amps) ²	22.5	22.5

¹ AHRI Rated at 95°F (AFull).

² AHRI Rated at 47°F (H1Full).

 3 Sensible Capacity: Indoor 80°F DB, 67°F WB // Outdoor 5°F DB, 4°F WB 4 AHRI Rated Capacity at 5°F (H42)

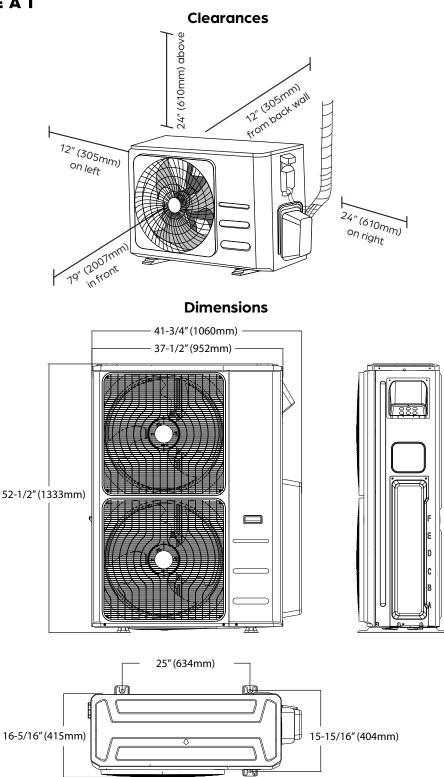
⁵ If the total indoor unit load exceeds the nominal capacity of the outdoor unit, the practical output capacity of each indoor unit will be correspondingly reduced. This situation is very evident during heating mode.

OUTDOOR UNIT DATA			
Unit Dimensions	Width	37-1/2"	
	Depth	16-5/16"	
	Height	52–1/2"	
Carton Dimensions	Width	43-1/8"	
	Depth	19–1/2"	
	Height	58–1/4"	
Net Weight	233 lbs.		
Gross Weight	266 lbs.		
Cooling Operating Temperature	5°F – 122°F		
Heating Operating Temperature	–22°F – 75°F		
Airflow (CFM)	4500		
Sound Pressure (dB(A))	61		
Fan Speed (r/min)	Low	750	
	Medium	800	
	Medium	850	
	High	900	
Fan Motor Current Type	DC		

COMPRESSOR	
Туре	DC Inverter Twin Cylinder Rotary
Oil Type	VG74
Oil Charge (oz.)	49 (1460mL)



55,000 BTU/H SIRIUS HEAT MULTI-ZONE HEAT PUMP ODU DIMENSIONS - DRA5H55M1A



NOTE

• Illustrations in this document are for explanatory purposes. The actual shape of your mini-split equipment may vary slightly.