FRIGIDAIRE



Home Comfort

FFRH2522R2



Signature Features

Effortless™ Temperature Control

Our air conditioners maintain the preset room temperature, so you will remain comfortable at all times.

Programmable 24-Hour On/Off Timer

With the 24-Hour On/Off Timer, you can ensure your home will be cool and comfortable when you want it to be without having to worry about running up your utility bills. The built-in timer allows you to preset the unit to turn on and off in half-hour increments.

Energy Saver Mode

Reduce your utility bills in this mode. It cools similarly to central air, with the unit turning on and off at different intervals to ensure the room temperature stays at the set temperature.

Multi-Speed Fan

Features three different fan speeds, for more cooling flexibility.

Heavy-Duty Air Conditioner / Heater

Product Dimensions

Height	18-5/8"
Width	26-1/2"
Depth	26-1/2"

More Easy-To-Use Features

Supplemental Heating Option

With our supplemental heating capability, you can be comfortable regardless of the temperature outside — you have both heating and cooling solutions!

Sleep Mode

With Sleep Mode, the temperature gradually increases a few degrees over the evening, saving energy and creating a comfortable environment during the evening hours.

Remote Control

Offers you the flexibility to control the temperature and fan speed from anywhere in the room

Effortless™ Clean Filter

Our antibacterial filter reduces bacteria, room odors and other airborne particles for a healthier, more comfortable environment.

SpaceWise® Adjustable Side Panels

With the Adjustable Side Panels, the side panels will extend to best fit your window.

Power Cord

Comes with an extra long three-prong cord — makes extension cords unnecessary.

Effortless™ Restart

Automatically resumes operating at its previous settings when power is restored to your unit.

Clean Filter Alert

Alert notifies you when your filter needs to be cleaned so you don't have to keep track of it yourself.

Ready-Select® Controls

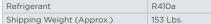
Easily select options with the touch of a button.

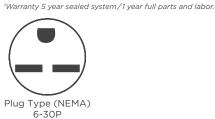
Performance	BTUs
Cool	25,000/24,700
Heat	16,000/13,000

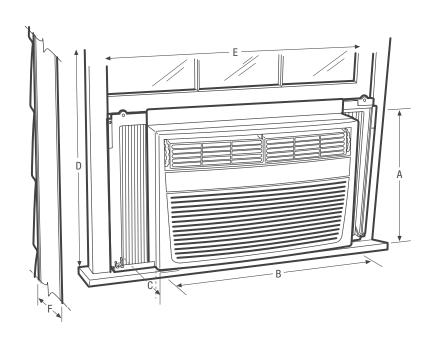
FFRH2522R2 Heavy-Duty Air Conditioner/Heater

Performance	
BTU (Cool)	25,000/24,700
BTU (Heat)	16,000/13,000
Dehumidification (Pints/Hour)	8.0
Cool Area (Up To Sq. Ft.)	1,600
Combined Energy Efficiency Ratio	9.4
Energy Efficiency Ratio	9.4
Electrical	
Volts	230/208
Amps (Cool)	11.3/12.4
Amps (Heat)	22.5/20.0
Watts (Cool)	2,551/2,520
Watts (Heat)	4,900/4,000
Length of Power Cord (Min./Max.)	5'/6'
Plug Type (NEMA)	LCDI (6-30P)
Features	
Electronic Controls	Ready-Select® Controls
Fan Speeds (Cool/Fan/Heat)	3/3/3
Low Voltage Start-Up	Yes
Auto Cool Function	Yes
Energy Saver Mode	Yes
Sleep Mode	Yes
Filter Check	Yes
24-Hour On/Off Timer	Yes
Clean Air Ionizer	
Remote Control	Full-Function with Heat
Air CFM (High/Med/Low)	523/485/445
Air Direction Control	8-Way
Fresh Air/Exhaust Vent/Closed	Yes/Yes/Yes
Filter Type	Antibacterial Mesh
Filter Access	Tilt-Out
Slide-Out Chassis	Yes
Window Mounting Kit (Included)	Pleated Quick Mount
Warranty ¹	Yes
Certifications	
Performance	AHAM
Specifications	
Refrigerant	R410a
Shipping Weight (Approx.)	153 Lbs.

FRIGIDAIRE.







NOTE: For planning purposes only. Always consult local and national electric codes.
Refer to Product Installation Guide for detailed installation instructions on the web at frigidaire.com.



Product Dimensions	
A-Height	18-5/8"
B-Width	26-1/2"
C-Depth	26-1/2"

Window Dimensions	
D - Height (Min.)	19-1/2"
E - Width (Min./Max.)	31" / 42"
Wall Cutout Dimensions	
F - Max. Wall Thickness	10"
Height	18-7/8"
Width	26-3/4"

Accessories information available on the web at frigidaire.com