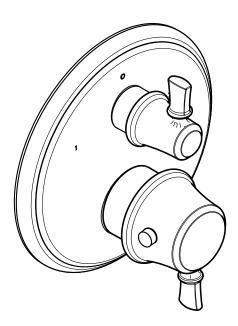
C Trim, Thermostat with Volume Control and Diverter



Product Features

- Thermostatic temperature control
- Volume control and diverter for two outlets
- 100° F safety stop
- Flow rate 8 gpm @ 44 psi

Code Compliance

This unit meets or exceeds the following:

- ASME A112.18.1 / CSA B125.1
- ASSE 1016
- Listed by IAPMO
- Approved for use in Massachusetts

Available Finishes

Chrome	04221000
Oil Rub Bronze	04221620
Brushed Nickel	04221820
Polished Nickel	04221830
Rubbed Bronze	04221920

Required Accessories

iBox Universal Plus	01850181

Optional Accessories

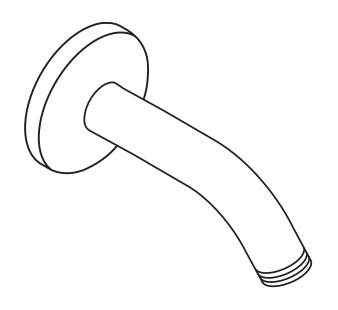
Shallow extension set

The measurements shown are for reference only.

Products and specifications shown are subject to change without notice.

Specification sheet revised 8/2010

hansgrohe



Product Features

- ½" male inlet
- Includes escutcheon
- Not for use with oversized or square showerheads

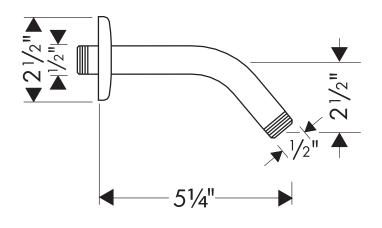
Available Finishes

27411003
27411623
27411823
27411833
27411923
27411933

Optional Accessories

C Escutcheon for standard showerarm

04068XX0



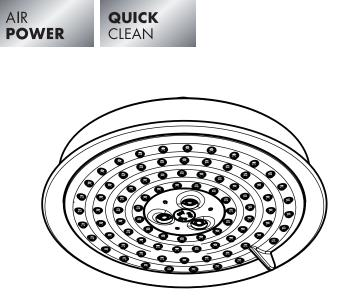
The measurements shown are for reference only.

Products and specifications shown are subject to change without notice.

Specification sheet revised 1/2009

hansgrohe

Raindance C 150 AIR 3-Jet Showerhead



Product Features

- Oversized spray face
- AIR injection technology
- Three spray modes: Rain AIR, Balance AIR, Whirl AIR
- 1/2" female inlet
- 86 no-clog spray channels
- 2.5 GPM

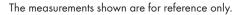
Code Compliance

This unit meets or exceeds the following:

- ASME A112.18.1 / CSA B125.1
- Listed by IAPMO

Available Finishes

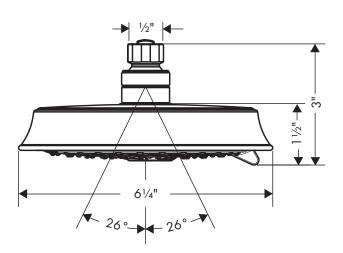
Chrome	28471001
Oil Rub Bronze	28471621
Brushed Nickel	28471821
Polished Nickel	28471831
Rubbed Bronze	28471921
Polished Brass	28471931



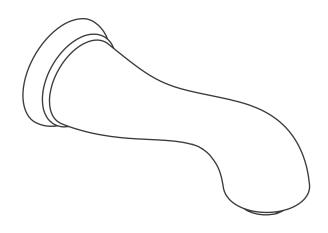
Products and specifications shown are subject to change without notice.

Specification sheet revised 10/2010

hansgrohe



C Tub Spout



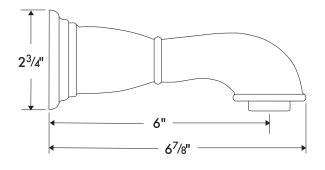
Product Features

- Solid brass
- ½" female NPT inlet

Code Compliance

This unit meets or exceeds the following:

- ASME A112.18.1
- CSA B125.1
- Listed by IAPMO
- Approved for use in Massachusetts



Available Finishes

5088000
5088620
5088820
5088830
5088920

Installation Notes

• Requires 1/2" NPT male nipple, extending 3" - 31/4" outside the surface of the finished wall

The measurements shown are for reference only.

Products and specifications shown are subject to change without notice.

Specification sheet revised 01/2009

