NEWPORT BRASS.

Features

- Solid brass construction
- Face plate with ADA compliant traditional cross handle
- ADA compliant traditional cross handle assembly for control valve
- Intended for use with Newport Brass rough valve(s) as specified (Required Accessory)

• ASSE 1016

Codes / Standards Compliance

- Meets or exceeds the following at date of manufacture:
- ASME A112.18.1/CSA B125.1
- IAPMO/cUPC

- All applicable US Federal and
- State material regulations

- IPC • ADA
- ICC/ANSI A117.1

Colors / Finishes

- 10B: Oil Rubbed Bronze
- •15: Polished Nickel
- •15S: Satin Nickel
- 26: Polished Chrome

• Other: Refer to the Newport Brass catalog for additional color/finish options.

Specified Model

Model	Description	Colors / Finishes		
4-2404BP	Tub or Shower Trim (less tub spout or showerhead, arm & flange)	□ 10B □ 15 □ 15S □ 26	Other	
3-374	Shower System Control Valve Trim (Escutcheon/Handle)	□ 10B □ 15 □ 15S □ 26	Other	

Required Accessory:

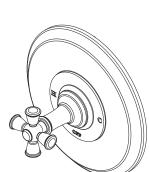
Trim(s), above, and Rough Valve(s), below, must be specified.

Application	Tub Only Valve*	Shower (or Tub) Valve	Tub & Shower Valve	Shower System Valve	Control Valve
Description	2-Cartridge Assembly	Balance Pressure (BP)	BP w/ Diverter	Thermostatic	Diverter (3/4 port)
Inlet/Outlet Size	1/2"	1/2"	1/2"	3/4"	1/2"
Part Number	D NA	1-594	□ NA	□ NA	1-617
Image					

Product Specification:

Add "Color / Finish" suffix to Model number, below.

The single-control Tub or Shower Trim (less tub spout or showerhead, arm & flange) shall be made of solid brass construction. Tub or Shower Trim shall include faceplate with ADA compliant handle. Shower System Control Valve Trim(s) (Escutcheon/Handle) shall be ADA compliant when used with specified Shower System Control Valve. Tub or Shower Trim (less tub spout or showerhead, arm & flange) shall be Newport Brass Model 4-2404BP/ and single-control Tub or Shower rough valve shall be Newport Brass Model 1-594. Shower System Control Valve Trim (Escutcheon/Handle) shall be 3-374/____ and Shower System Control Valve shall be 1-617.







AYLESBURY

Tub or Shower Trim

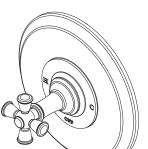
Also 3-374

(less tub spout or showerhead, arm & flange)

4-2404B

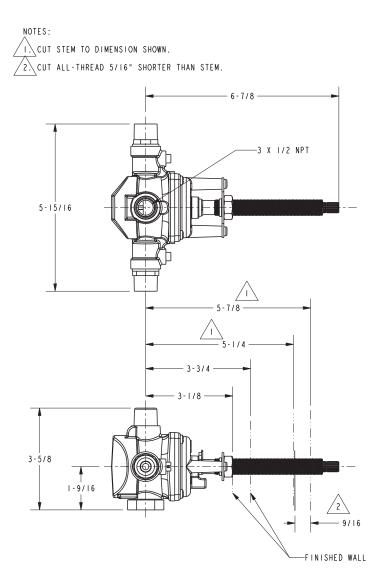


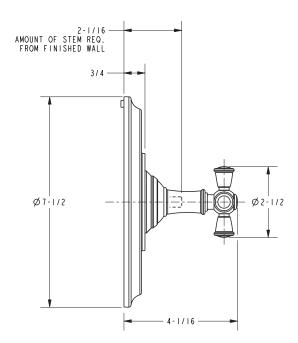




4-2404BP

Product Dimensions (units are in inches)





Aylesbury Tub or Shower Trim (less tub spout or showerhead, arm & flange) 4-2404BP page 2 of 2 spec_4-2404BP_rev-a



t: 949.417.5207 | www.newportbrass.com