

NEO Angle Shower Floors

With Fit-Flo Drain

Veritek[®] SHOWER FLOORS

Manufactured from Swanstone Veritek[®]

(see page 2 for detailed information)



FEATURES

- Will not mold or mildew, no grout to clean
- Coordinates with Swanstone shower and bath walls, vanity tops and wainscoting
- Pebbled, slip-resistant surface
- Made of Veritek with no surface coating to chip or crack

	Nominal	Rough-In Dimensions				
Model	Size	Α	В	25"	12"	
R-36NEO	36" x 36"	36-1/8"	18-3/16"	25-1/8"	12-3/16"	
R-38NEO	38" x 38"	38-1/8"	20-3/16"	25-1/8"	12-3/16"	

IMPORTANT: Rough-in dimensions are provided for reference only. You must measure the actual shower floor and check local building code requirements before construction of the stud wall.

SPECIFICATIONS

NEO Angle Shower Floors With Fit-Flo Drain

			Ship	Ship	Carton	
Model	Part	Nominal Size Dimensions	Wt. Lb.	UPS	Dims. In.	Cu. Ft.
R-36NEO	FN00036MD	36" D x 36" W (914 mm x 914 mm)	40	-	42 x 42 x 10	11
R-38NEO	FN00038MD	38" D x 38" W (965 mm x 965 mm)	44	-	44 x 43 x 10	11

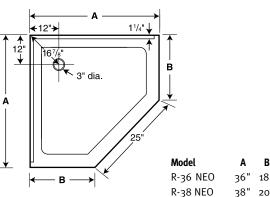
Kit Includes: One code approved compression molded Veritek[®] shower floor with molded-in Fit-Flo drain and complete installation instructions. Packaging: Each floor packed in a rectangular carton.

STANDARDS AND RATINGS

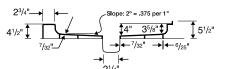
Class B fire rating American National Standard Institute—ANSI Z124.1.2-2005 International Association of Plumbing and Mechanical Officials (IAPMO)-listed cUPC listed-Certified to CSA Standard B45 by IAPMO American Society for Testing and Materials National Electrical Manufacturers Association

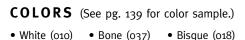
SUPPORT DOCUMENTS

Installation instructions available on line at www.swanstone.com









MAINTENANCE AND **CLEANING INFORMATION**

Everyday cleaning should consist of liquid cleaners such as Dow or Lysol foaming bubbles, Top Job, Mr. Clean or liquid Lysol along with a sponge. Remove hard water stains, mineral or soap build-up with scale removers such as Lime-Away. If necessary, you may use an abrasive cleaner such as Ajax or Comet with a nylon brush or pad to remove build up on the pebble surface. Do not use steel wool or a wire brush. An abrasive cleaner, brush or pad will not remove the finish because the color is molded throughout. However, it is best to avoid the higher sheen surface of the floor. Prolonged scrubbing of this area could cause it to look dull and promote soap build up.