

Features

- · Ash solids and veneers
- Self-close adjustable door(s)
- 23-3/4" (60.3 cm) x 18-1/4" (46.4 cm) x 32-1/2" (82.6 cm)

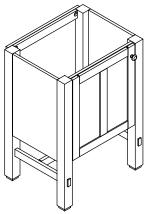
Codes/Standards Applicable

Specified model meets or exceeds the following:

- ANSI/KCMA A 161.1
- ATCM Sec. 93120-93120.12, Title 17, CA. Code of Regulations
- CARB P2



VANITY



Colors/Finishes

• F69: Woodland

Accessories

- 0: White
- CP: Polished Chrome
- F69: Woodland
- Other: Refer to Price Book for additional colors/finishes

Specified Model

Model	Description		Colors/Finishes	
K-2604	Vanity - 23-3/4" (60.3 cm)		□ F69	
Recommend	ded Lavatory			
K-2979	Integrated top and basin lavatory		0	☐ Other
Recommend	ded Accessories			
K-2607	Vanity bridge with marble top		1 F69	
K-2684	Chifforobe		1 F69	
K-8998	Adjustable P-Trap			□ CP

Product Specification

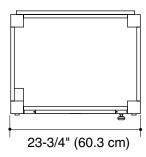
The vanity shall be 23-3/4" (60.3 cm) in width, 18-1/4" (46.4 cm) in depth, and 32-1/2" (82.6 cm) in height. Vanity shall be made of ash solids and veneers. Vanity shall include self-close adjustable door(s). Vanity shall be Kohler Model K-2604-____.

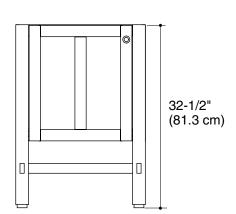
Installation Notes

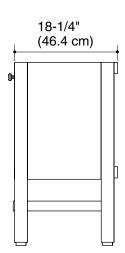
Install this product according to the installation guide.

Decorative cabinet hardware is supplied. Refer to the Kohler bath accessories line for additional decorative cabinet hardware to complement your vanity

Select the type of fastener based on the wall material. A minimum of 500 lbs (227 kg) load bearing fastener is recommended.







Product Diagram

