Fresh Living Tip

Capable of storing 154 12-oz cans, this high-capacity, full-depth outdoor refrigerator is perfect for stocking up for a pool party or an outdoor gathering at home.

FINISH OPTIONS



24" Marvel Outdoor High-Capacity Refrigerator

MORE124

Storage Adaptability

- 5.3 cu. ft. capacity stores (154) 12-oz cans
- (2) cantilevered, fully adjustable FreshFlo commercial-grade stainless steel shelves

Cooling Performance

- · Designed for outdoor use
- Dynamic cooling technology delivers rapid cool down, frost-free operation and precise temperature stability
- Proprietary shelving design plus perforated FreshFlo openings allow for cool air to circulate throughout cabinet for temperature consistency from top to bottom
- Thermal-efficient cabinet insulates cooling environment and conserves energy while maximizing capacity
- Sound-buffering design

Convenient Controls


- Multifunction controls allow you to select a precise temperature from 34° F to 60° F
- Features easy-to-use settings and options

Fit & Finish

- Corrosion-resistant stainless steel exterior, sturdy pro-style handle and rugged stainless steel toe kick
- Bright arctic white interior easily wipes clean
- Efficient arctic white LED lighting brightly illuminates interior for better viewing of contents
- Reversible door allows for right or left swing for adaptable installation
- Stainless steel toe kick adjustable to 4" with leveling legs
- · Door lock provides added safety and security

Warranty

1-year parts and labor warranty and 5-year sealed system parts warranty



Cantilevered FreshFlo shelves are a fully adjustable, commercial-grade stainless steel design that's perforated to ensure optimum cool air circulation.

DOOR STYLE	MODEL NUMBER
Solid Stainless Steel	MORE124-SS31A





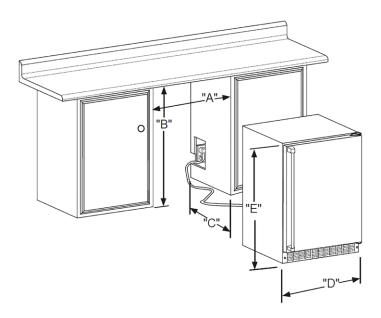


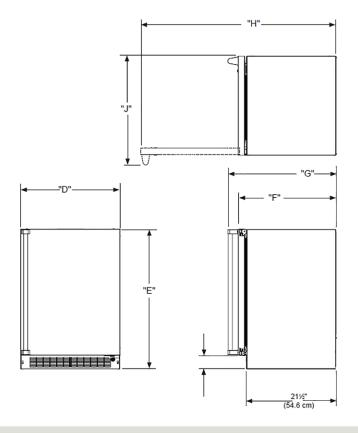












Rough In Dimensions

"A"	"B"	"C"
24"	34-1/4" to 35-1/4"	24"
(61 CM)	(87 CM to 89.5 CM)	(61 CM)

Ca	binet	Dimer	nsions

"D"	"E"	"F"	"G"	"H"	"J"
23-7/8"	33-5/8" TO 34-5/8"	23-5/8"	26-1/8"	47-3/4"	26-1/2"
(60.7 CM)	(85.4 CM TO 87.9 CM)	(60 CM)	(66.3 CM)	(146.6 CM)	(67.3 CM)

Capacity5.3 CU. FT.Control TypeElectronicSabbath ModeYes

Temperature Range34° F to 60° FHandle StyleProfessionalDoor SwingReversibleInterior LightingWhite LEDShelving SystemCantileveredToe Grille FinishStainless Steel

Lock Yes

Electrical Requirements 115V / 60 Hz / 15A

Cord Length 6 FT.

Shipping Dimensions 28" W x 31" D x 37" H

Shipping Weight 160 LBS
Agency Approval UL
Refrigerant Type R600a

For comprehensive installation instructions, please visit marvelrefrigeration.com to access the owner's guide.

