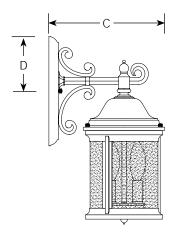


Incandescent Ashmore Outdoor

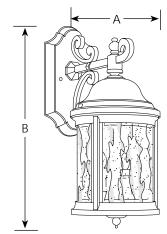
	Туре	
	-20	-31
P5649		
P5650		
P5651		
P5652		
P5653		

Finish

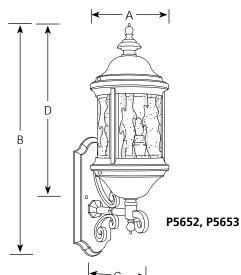
Catalog	Antique Bronze			Dimensions (Inches)			
No.			Lamping	<u>A</u>	<u>B</u>	<u>C</u>	<u>D</u>
P5649	-20	-31	2-60w (c)	6-5/8	14-13/16	9-3/8	4
P5650	-20	-31	3-60w (c)	8-5/8	17-1/4	10-3/8	4-1/2
P5651	-20	-31	3-60w (c)	9-5/8	20-1/2	12-3/4	7
P5652	-20	-31	3-60w (c)	8-5/8	26-1/4	12-3/8	20-5/8
P5653	-20	-31	3-60w (c)	9-5/8	28	12-3/4	21



Side view P5649, P5650, P5651



P5649, P5650, P5651



Specifications:

General

- Water seeded glass curved panels
 - P5649: 4-7/16", 5-7/8" ht.
 - P5650: 5-13/16", 6-15/16" ht.
 - P5651: 6-3/4", 7-11/16" ht.
 - P5652: 15-13/16", 6-15/16" ht.
 - P5653: 6-3/4", 7-11/16" ht.
- Each glass panel replaceable
- Painted Antique Bronze (-20), Textured Black (-31) finish
- · Candle covers match fixture finish
- Die-cast aluminum construction
- Solid brass interior components
- Companion Chain hung lantern, Closeto-ceiling, Landscape, Post top lantern, Wall lantern, fixtures are available

Mounting

- Wall mount
- Back plate covers a standard 4" hexagonal recessed outlet box
 - P5649: 5" W., 14" ht.
 - P5650: 5-13/16", 6-15/16" ht.
 - P5651: 6-3/4", 7-11/16" ht.
 - P5652: 15-13/16", 6-15/16" ht.
 - P5653: 6-3/4", 7-11/16" ht.
- Mounting strap for outlet box included

Electrical

- Candelabra base phenolic sockets
- 6" of wire supplied
- · Pre-wired

Labeling

UL-CUL Wet location listed

Progress Lighting 701 Millennium Blvd. Greenville, South Carolina 29607