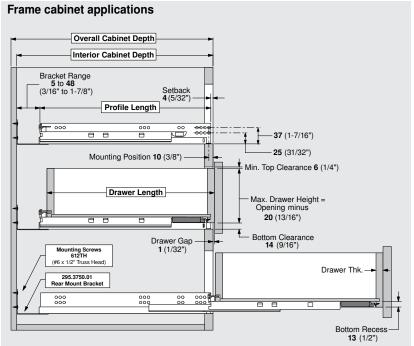
Cabinet & Drawer Specifications



	Overall Cabinet	Interior Cabinet Depth		Drawer	Max. Drawer	Profile
Runner	Depth	Maximum	Minimum	Length	Thk.	Length
562F5330B	610 (24")	598 (23-9/16")	555 (21-7/8")	533 (21")		546 (21-1/2")
562F4570B	533 (21")	522 (20-9/16")	479 (18-7/8")	457 (18")	19	470 (18-1/2")
562F3810B	457 (18")	446 (17-9/16")	403 (15-7/8")	381 (15")	(3/4")	394 (15-1/2")
562F3050B	381 (15")	369 (14-9/16")	326 (12-7/8")	305 (12")	, ,	317 (12-1/2")
562F2290B	305 (12")	266 (10-15/32")	299 (11-13/16")	229 (9")		257 (10-1/8")

T51.1700.04R Locking device (right)
T51.1700.04L Locking device (left)

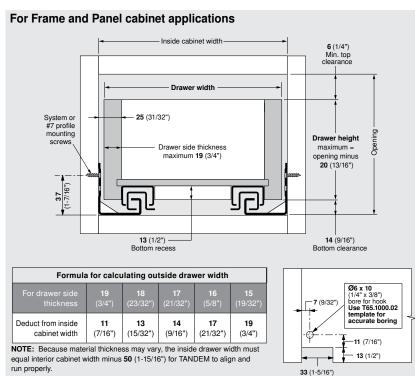
295.3750.01 Rear mounting bracket, non-handed

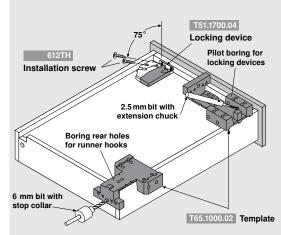
295.3700.21 562H2290B Rear bracket, non-handed 295.3700.22 562H2290B Rear bracket, non-handed

612TH Installation screw (for locking devices and rear mounting brackets)
707N Installation screw (for mounting runner to cabinet side)

Bottom mount application 295.4000 Universal drawer bracket set • Includes (4) brackets • Includes (8) M4 screws 19.5 (3/4") 19.5 (3/4") 19.5 (3/4")

Drawer Size & Mounting Positions





Preparing drawer for hardware installation

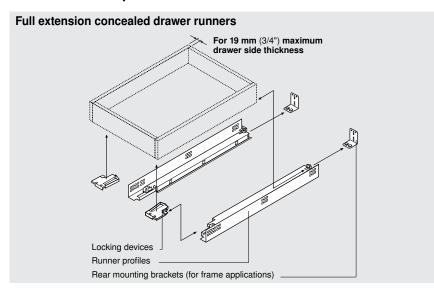
Important: Use of the T65.1000.02 template is recommended for accurate location and angle of locking device pilot holes.

295.3750.01 21 (13/16') Face frame rail 295.3700.2x for 2290B only 30.5 (1-9/16') Face frame rail NOTE: For frame applications. Minimum 3 screws per bracket.

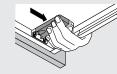
All dimensions in millimeters. (Inch equivalents as noted)

Subject to technical modifications without notice. Copyright 2009

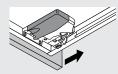
Installation InstructionsTANDEM plus BLUMOTION 562F



Drawer removal and installation



- Squeeze orange handles on locking devices
- 2. Pull drawer straight out and up

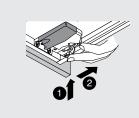


 Place drawer on runners and close, locking devices will automatically connect to runners

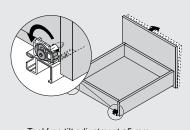
Tilt adjustment

Height adjustment

- 1. Press up on adjustment tab.
- Push towards back of drawer.
 Max. 3mm (1/8") rise of drawer.



Rotate the tilt adjustment lever on the rear of each runner profile to tilt the top of the drawer front forward.



Tool free tilt adjustment +5 mm.

INST-TDM562FB.11.09

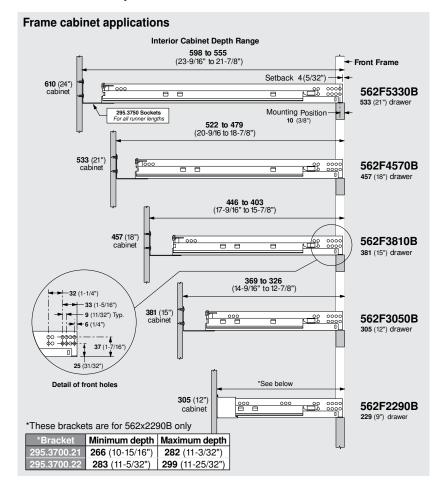
Subject to technical modifications without notice. Copyright 2009 INDR 776.816.0 MA-192/1EN

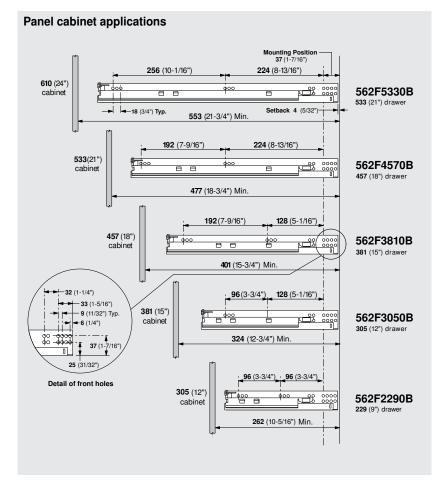


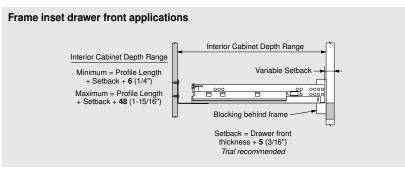
All dimensions in millimeters. (Inch equivalents as noted)

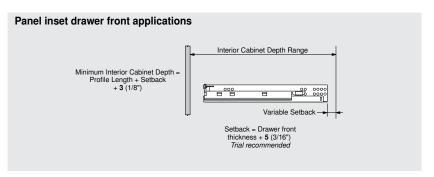
Subject to technical modifications without notice. Copyright 2009

TANDEM plus BLUMOTION 562F Cabinet Profile Specifications

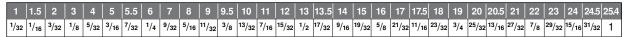




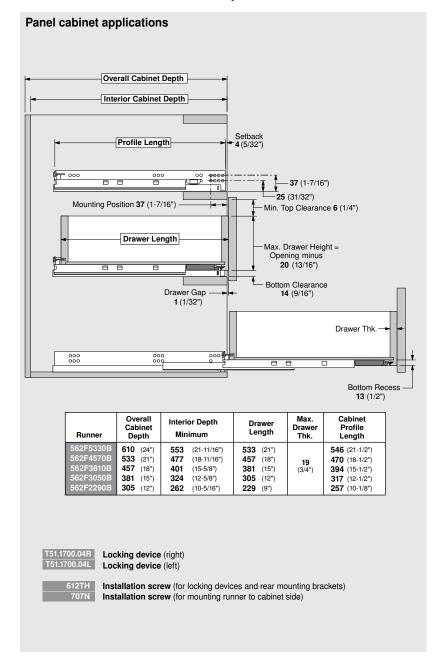


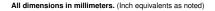


Millimeter to inch equivalents



Cabinet & Drawer Specifications





Subject to technical modifications without notice. Copyright 2009

