

12,000 BTU/H FLOOR MOUNTED IDU

SUBMITTAL COVER SHEET

PROJECT NAME		
ENGINEER		
CONTRACTOR		
REFERENCE		
SUBMITTED BY	DATE	

Indoor Unit (IDU): DRAS12F1B	Wireless Remote Control

CAPACITIES			
Cooling Capacity (BTU/hr)	Rated 12000		
Heating Capacity (BTU/hr)	Rated 12000		
ELECTRICAL DATA			
Voltage/Phase/Frequency	uency 208–230V, 1 Phase, 60 Hz		
LINE SET REQUIREMENTS			
Connection Type	Flare		
Liquid	Ø1/4" (Ø6.35mm)		
Gas	Ø1/2" (Ø12.7mm)		
Drain Port O.D. / Drain Hose I.D.	Ø5/8" (Ø16mm)		
INDOOR UNIT FAN DATA			

Braint of C.B./ Braintiese i.B.		,
INDOOR UNIT FAN DATA		
Air Flow (CFM)	Low	248
	Medium	316
	High	365
Туре	DC	
RLA	1.0	
	Low	34.5
Sound Pressure (dB(A))	Medium	43
	High	45

INDOOR UNIT DIMENSIONS			
Unit Dimensions	Width	27 9/16"	
	Depth	8 1/4"	
	Height	23 5/8"	
Carton Dimensions	Width	30 11/16"	
	Depth	11 13/16"	
	Height	27"	
Net Weight	32.6 lbs.		
Gross Weight	41.0 lbs.		

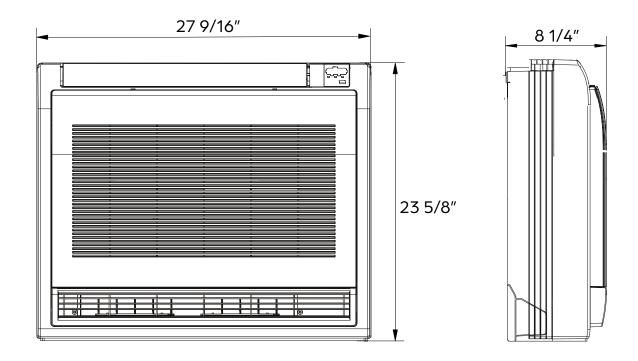
PRODUCT FEATURES

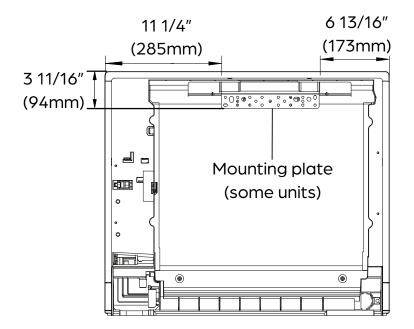
- Wireless Remote Control with "Follow Me" Technology
- Auto Restart
- Auto Changeover
- 24-hour Timer
- Self Clean Function

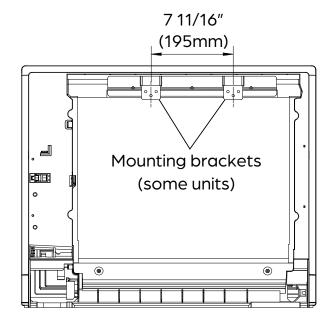















28,000 BTU/H MULTI-ZONE HEAT PUMP SYSTEM

SUBMITTAL COVER SHEET

DDO IECT NAME	
PROJECT NAME	
LOCATION	
ARCHITECT	
ENGINEER	
CONTRACTOR	
REFERENCE	
SUBMITTED BY	DATE



PRODUCT FEATURES

- Variable speed inverter compressor
- Quiet operation
- Low ambient heating down to $-13\,^{\circ}F$
- $\bullet\,$ Low ambient cooling down to 5 °F
- Included base pan heater
- Auto restart
- · Anti-corrosive coil coating
- Port adaptors included

CAPACITIES DUCTLES		DUCTLESS	MIXED	DUCTED
	Rated ¹	27000	27000	28000
Cooling (BTU/hr)	at 5 °F³	21010	21615	22220
	Minimum	8500	8888	9277
	Maximum	32000	31388	30776
	Rated ²	28000	28000	28000
Heating (BTU/hr)	at 5 °F ⁴	17680	16590	15500
	Minimum	8200	8264	8388
	Maximum	35000	31934	28869
Nominal IDU Capacity ⁵ (Min/Max)		15000/	/36000	

SYSTEM DATA		
Refrigerant Type	R-410A	
Refrigerant Charge (oz.)	91.7	
Design Pressure (PSIG)	550/340	
Outdoor Coil Coating	Golden Fin Coating	

EFFICIENCY DATA	DUCTLESS	MIXED	DUCTED
SEER2	23.50	22.25	21.00
EER2	12.20	11.95	11.70
HSPF2	9.20	9.20	9.20
SEER	22.50	21.75	21.00
EER	12.00	11.60	11.20
HSPF	10.20	10.20	10.20
COP at 47 °F	3.70	3.68	3.66
COP at 5 °F	1.93	1.78	1.62







28,000 BTU/H MULTI-ZONE HEAT PUMP SYSTEM

SPECIFICATIONS - DRA3U28M1B

LINE SET REQUIREMENTS			
Connection Type	Flare		
Liquid	3 x Ø1/4" (Ø6.35mm)		
Gas	3 x Ø3/8" (Ø9.52mm)		
Refrigeration Adaptors Included	3 x 3/8"1/2"		
Minimum Indoor Units Connected	2		
Pre-Charge Length	22.5'		
Maximum Length (combined IDUs)	197'		
Maximum Length (per IDU)	98'		
Minimum Length (per IDU)	10'		
Max. Height Differential between IDU and ODU	49'		
Additional Refrigerant for Ø1/4" Liquid Pipe (oz./ft)	0.161		

ELECTRICAL DATA	DUCTLESS	DUCTED
Voltage/Phase/Frequency	208-230V, 1	Phase, 60 Hz
Voltage Range	187-253V	
Recommended Breaker (Amps)	30	
Minimum Circuit Ampacity (Amps)	24.5	
Communication Wire Size	14*4 AWG Stranded	
Rated Current – Cooling (Amps) ¹	11.0	11.5
Rated Current – Heating (Amps) ²	11.0	10.5

¹ Measured at 95 °F.

OUTDOOR UNIT DATA			
	Width	37 1/4"	
Unit Dimensions	Depth	16 1/8"	
	Height	31 7/8"	
	Width	42 15/16"	
Carton Dimensions	Depth	19 11/16"	
	Height	34 13/16"	
Net Weight	139.8 lbs.		
Gross Weight	150.6 lbs.		
Cooling Operating Temperature	5 °F - 122 °F		
Heating Operating Temperature	−13 °F − 75 °F		
Airflow (CFM)	2129.4		
Sound Pressure (dB(A))	61		
	Low	850	
Fan Speed (r/min)	Medium	900	
	High	1050	
Fan Motor Current Type	DC		

COMPRESSOR	
Туре	DC Inverter Twin Cylinder Rotary
Oil Type	VG74
Oil Charge (oz.)	21 (620 ml)

 $^{^{2}}$ Measured at 47 °F.

 $^{^3}$ Sensible Capacity: Indoor 80 °F DB, 67 °F WB // Outdoor 5 °F DB, 4 °F WB

⁴Maximum Capacity: Indoor 70 °F DB, 67 °F WB // Outdoor 5 °F DB, 4 °F WB

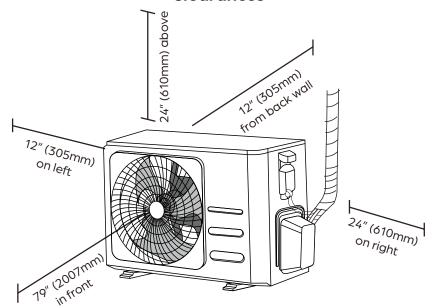
⁵ If the total indoor unit load exceeds the nominal capacity of the outdoor unit, the practical output capacity of each indoor unit will be correspondingly reduced. This situation is very evident during heating mode.



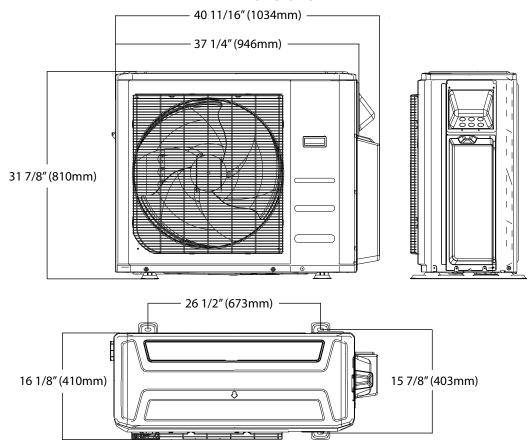
28,000 BTU/H MULTI-ZONE HEAT PUMP SYSTEM

ODU DIMENSIONS - DRA3U28M1B

Clearances



Dimensions





NOTE

Illustrations in this document are for explanatory purposes. The actual shape of your mini–split equipment may vary slightly.