


# 48,000 BTU/H MULTI-ZONE HEAT PUMP SYSTEM

SUBMITTAL COVER SHEET

DDO JECT NAME	
PROJECT NAME	
LOCATION	
ARCHITECT	
ENGINEER	
CONTRACTOR	
REFERENCE	
SUBMITTED BY	DATE



### **PRODUCT FEATURES**

- Variable speed inverter compressor
- Quiet operation
- Low ambient heating down to  $-13\,^{\circ}F$
- $\bullet\,$  Low ambient cooling down to 5 °F
- Included base pan heater
- Auto restart
- · Anti-corrosive coil coating
- · Port adaptors included

CAPACIT	TIES	DUCTLESS	MIXED	DUCTED
	Rated <sup>1</sup>	48000	48500	49000
Cooling	at 5 °F³	36410	35280	34150
(BTU/hr)	Minimum	11600	15500	19400
	Maximum	49700	50350	51000
	Rated <sup>2</sup>	48000	49000	50000
Heating	at 5 °F <sup>4</sup>	27040	28180	29320
(BTU/hr)	Minimum	33000	24250	15500
	Maximum	52900	54450	56000
Nominal IDU Capacity <sup>5</sup> (Min/Max)		24000/60000		

SYSTEM DATA		
Refrigerant Type	R-410A	
Refrigerant Charge (oz.)	162	
Design Pressure (PSIG)	550/340	
Outdoor Coil Coating	Golden Fin Coating	

EFFICIENCY DATA	DUCTLESS	MIXED	DUCTED
SEER2	21.10	20.80	20.50
EER2	11.00	10.90	10.80
HSPF2	9.50	9.60	9.70
SEER	21.00	20.75	20.50
EER	11.00	10.55	10.10
HSPF	10.50	11.00	11.50
COP at 47 °F	3.22	3.39	3.57
COP at 5 °F	1.63	1.67	1.70







# 48,000 BTU/H MULTI-ZONE HEAT PUMP SYSTEM

SPECIFICATIONS - DRA5U48M1B

LINE SET REQUIREMENTS		
Connection Type	Flare	
Liquid	5 x Ø1/4" (Ø6.35mm)	
Gas	3 x Ø3/8" (Ø9.52mm) 2 x Ø1/2" (Ø12.7mm)	
Refrigeration Adaptors Included  3 x 3/8"1/2 2 x 1/2"3/8 2 x 1/4"3/8 2 x 1/2"5/8		
Minimum Indoor Units Connected	2	
Pre-Charge Length	37.5'	
Maximum Length (combined IDUs)	262'	
Maximum Length (per IDU)	115'	
Minimum Length (per IDU)	10'	
Max. Height Differential between IDU and ODU	33'	
Additional Refrigerant for Ø1/4" Liquid Pipe (oz./ft)	0.161	
Additional Refrigerant for Ø3/8" Liquid Pipe (oz/ft)	0.322	

ELECTRICAL DATA	DUCTLESS	DUCTED
Voltage/Phase/Frequency	208–230V, 1 Phase, 60 Hz	
Voltage Range	187-2	253V
Recommended Breaker (Amps)	6	0
Minimum Circuit Ampacity (Amps)	40	
Communication Wire Size	14*4 AWG Stranded	
Rated Current – Cooling (Amps) <sup>1</sup>	20	21.5
Pated Current – Heating (Amps) <sup>2</sup> 20 18.2		18.2

 $<sup>^{\</sup>rm 1}$  Measured at 95 °F.

OUTDOOR UNIT DATA		
Unit Dimensions	Width	37 1/2"
	Depth	16 5/16"
	Height	52 1/2"
	Width	43 1/8"
Carton Dimensions	Depth	19 1/2"
	Height	55 1/4"
Net Weight	225 lbs.	
Gross Weight	256 lbs.	
Cooling Operating Temperature	5 °F - 122 °F	
Heating Operating Temperature	–13 °F – 75 °F	
Airflow (CFM)	4500	
Sound Pressure (dB(A))	62	
Fan Speed (r/min)	Low	750
	Medium	800
	Medium	850
	High	900
Fan Motor Current Type	DC	

COMPRESSOR	
Туре	DC Inverter Twin Cylinder Rotary
Oil Type	VG74
Oil Charge (oz.)	47 (1400 ml)

<sup>&</sup>lt;sup>2</sup> Measured at 47 °F.

 $<sup>^3</sup>$  Sensible Capacity: Indoor 80 °F DB, 67 °F WB // Outdoor 5 °F DB, 4 °F WB

<sup>&</sup>lt;sup>4</sup>Maximum Capacity: Indoor 70 °F DB, 67 °F WB // Outdoor 5 °F DB, 4 °F WB

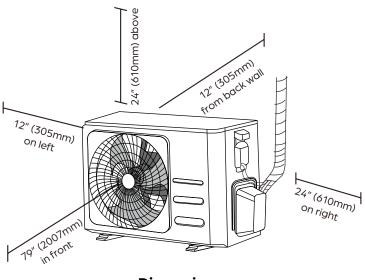
<sup>&</sup>lt;sup>5</sup> If the total indoor unit load exceeds the nominal capacity of the outdoor unit, the practical output capacity of each indoor unit will be correspondingly reduced. This situation is very evident during heating mode.



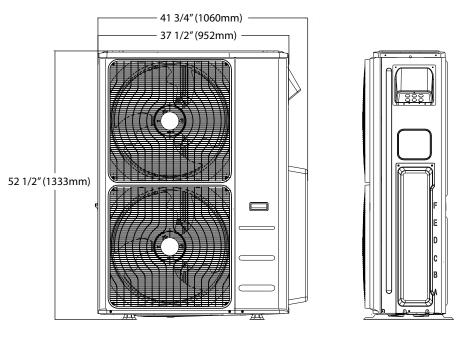
## 48,000 BTU/H MULTI-ZONE HEAT PUMP SYSTEM

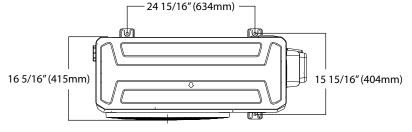
ODU DIMENSIONS - DRA5U48M1B

### Clearances



## **Dimensions**







## NOTE

Illustrations in this document are for explanatory purposes. The actual shape of your mini–split equipment may vary slightly.

3