

STANDARD FEATURES

An Outdoor Living Suite consists of multiple cutouts (appliances sold separately) in an 8 foot suite to accommodate a:

- 36" Hestan grill
- 36" Hestan Access Door, Drawer/Door Cabinet or Sealed Pantry,
- 12" Hestan Double Side Burner
- 24" Hestan Refrigeration Product

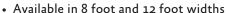
An Outdoor Living Suite consists of multiple cutouts (appliances sold separately) in a 12 foot suite to accommodate a:

Countertop Option



• 42" Hestan grill

- 42" Hestan Access Door or Drawer/Door Cabinet
- 12" Hestan Double Side Burner
- 16" Double Drawers
- 20" Trash and Recycle Center Storage Drawer
- Trash Chute
- 24" Refrigeration Product



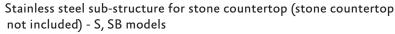


- Single point electrical connection to pre-wired junction box
- Single point gas connection
- · Heavy gauge welded body construction
- · Stainless steel front, sides, and bottom
- Stainless steel curb base
- Monogrammed corner panels

Assembly required.







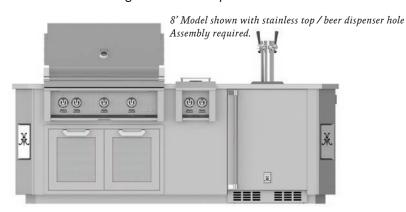
- Fully welded 1-piece stainless countertop SD, SS models
- Fully welded 1-piece stainless raised bar with Marquise™ bellybar, stainless backsplash with electrical outlets and waterproof outlet covers (one in 8 foot and two in 12 foot suite) - SSB, SDB models
- Beverage Dispenser Hole Ø SD, SDB models
- Outdoor Living Suite covers



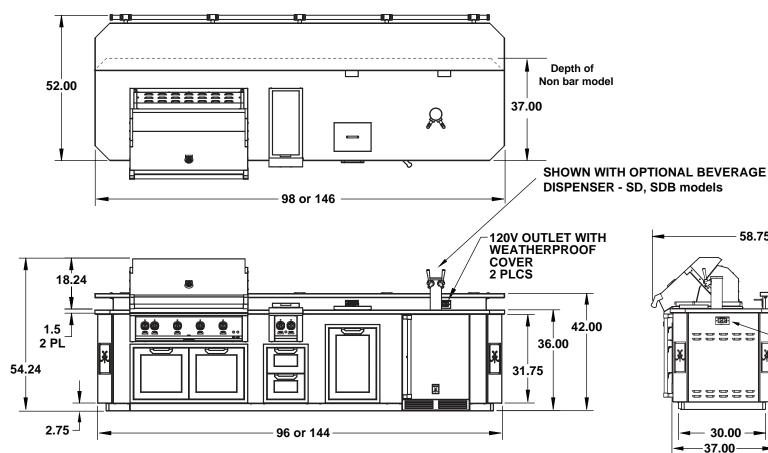
Weatherproof Outlet

Marquise™ bellybar option





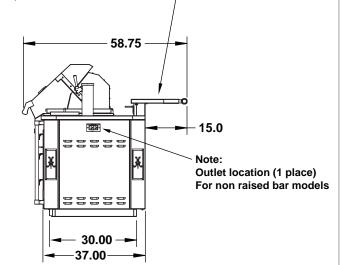




INSTALLATION/ASSEMBLY SHOULD BE PERFORMED BY A QUALIFIED SERVICE TECHNICIAN OR PROFESSIONAL OUTDOOR EQUIPMENT INSTALLER. THE ELECTRICAL COMPONENTS SUPPLIED WITH SUITES MUST BE INSTALLED BY A LICENSED ELECTRICIAN AND CONNECTED IN ACCORDANCE WITH LOCAL CODES. GAS CONNECTIONS MUST BE MADE BY A LICENSED PLUMBER IN ACCORDANCE WITH LOCAL CODES.

Built - In Models	Description	Weight (lbs)	Note: Weights are approximate depending with or without tops or elevated bar top. The unit ships in pieces and assembly is required. Appliances not included.
GE8	8' Cooking Suite	650	
GE12	12' Cooking Suite	940	

S: no top SD: ss top w/ beer dispenser SS: ss top SSB: ss top w/bar SDB: ss top w/bar and beer dispenser SB: no top w/ bar



SHOWN WITH

OPTIONAL RAISED BAR - SSB, SDB models

GAS REQUIREMENTS: 1/2" NPT gas connection.

Minimum gas supply is 7" water column for natural gas and 11" for propane. Operating pressure at the manifold is 4" water column for natural gas and 10" for propane.

All units require a regulated gas supply. (included)

ELECTRICAL REQUIREMENTS:

120V, 60Hz, 20 amp circtuit breaker from main service panel

Hestan Outdoor products are approved for outdoor use only. Hestan Commercial Corporation reserves the right to change materials and specifications without notice. Specify type of gas when ordering.





