## Job Name/Location:

LMU363HV

Performance:

EER2

COP

SEER2

HSPF2

**Electrical:** 

MOP (A)

MCA (A)

Piping:

Cooling Nominal Test Conditions:

Power Supply (V/Hz/Ø)<sup>1</sup>

Cooling Rated Amps (A)

Heating Rated Amps (A) Compressor (A)

Locked Rotor Amps (A)

MOP - Maximum Overcurrent Protection

Refrigerant Charge (lbs.)

Liquid Line Connection (in., O.D.)

Vapor Line Connection (in., O.D.)

Min. / Max. ODU to IDU Piping (ft.)

Piping Length (no add'l refrigerant, ft.)

Maximum Elevation between ODU and IDU (ft.)

Maximum Total Piping<sup>2</sup> (ft.)

Fan Motor (A)

Recommended Fuse Size (A)

Indoor: 80°F DB / 67°F WB

Outdoor: 95°F DB / 75°F WB

Multi F Inverter Heat Pump Outdoor Unit

Cooling Capacity (Min.-Rated-Max., Btu/h) Heating Capacity (Min.-Rated-Max., Btu/h)

Max. Heating Capacity at 5°F (Btu/h)

Max. Heating Capacity at 0°F (Btu/h) Max. Heating Capacity at -4°F (Btu/h)

Engr: Rep:

(Company)

Tag	No:

Date:	F	or:	File	Resubmit	_
PO No.:			Approval	Other	
Architect:	GC:				

Heating Nominal Test Conditions:

MCA - Minimum Circuit Ampacity

Indoor: 70°F DB / 60°F WB

Outdoor: 47°F DB / 43°F WB

Mech:

(Project Manager)

8,400~32,800~38,400

10,080~36,000~41,600

25.200

22.750

20,800

12.5

21.5

3.9

9.0

25

25 15.03

18.4

15.03

13.5

0.73

19.0

6.17

1/4 x 4

3/8 x 4

9.8 / 82.0

246.1

98.4

49.2

24.6

208-230V, 60, 1







#### **Operating Range:**

Cooling (°F DB)	14 to 118
Heating (°F WB)	-4 to +64

#### Unit Data:

Refrigerant Type	R410A
Refrigerant Control	EEV
Sound Pressure (Cool / Heat) ±1 dB(A	A) <sup>3</sup> 51 / 54
Net / Shipping Weight (lbs.)	138.9 / 154.3
Heat Exchanger Coating	Gold Fin™
Minimum No. of Indoor Units	2
Maximum No. of Indoor Units	4

#### **Compressor:**

Туре	Twin Rotary
Quantity	1
Oil / Type	FVC68D

#### Fan

ran.	
Туре	Propeller
Quantity	1
Motor / Drive	Brushless Digitally Controlled/Direct
Max. Airflow Rate (CFM)	2.119

#### Notes:

1. Acceptable operating voltage: 187V - 253V.

2. Piping lengths are equivalent.

- 3. Sound pressure levels are tested in an anechoic chamber under ISO Standard 3745
- 4. All power / communication cable to be minimum 14 AWG, 4-conductor, stranded, shielded or unshielded wire, and must comply with applicable local and national codes. If shielded, the wire must be grounded to the chassis at the outdoor unit only.

5. Power wiring size must comply with the applicable local and national codes. 6. This data is rated 0 ft. above sea level, with 0 ft. level difference between outdoor

- and indoor units, and the following refrigerant pipe lengths:
- LMU183HV: 16.4 ft. x 2 = 32.8 ft.
- LMU243HV: 16.4 ft. x 3 = 49.2 ft.
- LMU303HV: 16.4 ft. x 4 = 65.6 ft. LMU363HV: 16.4 ft. x 4 = 65.6 ft.
- All capacities are net with a combination ratio between 95 105%.
- 7. Must follow installation instructions in the applicable LG installation manual.
- 8. Refer to the Combintion Data Manual for combination capacity tables.
- 9. See the Performance Data Manual for sensible and latent capacities.

- Auto restart Inverter (variable speed compressor)
- Defrost / Deicing

Auto operation

ODU = Outdoor Unit

Features:

#### **Optional Accessories:**

□ PI-485 - PMNFP14A1 □ MultiSITE Comm. Mgr. -**PBACNBTROA** AC Smart 5 - PACS5A000  $\square$  ACP 5 - PACP5A000 □ Power Distribution Indicator (PDI) Premium - PQNUD1S41

- Restart delay (three [3] minutes)
- Self diagnosis
- Soft start
- Low ambient cooling down to 14°F

□ Mobile LGMV - PLGMVW100 Drain Pan Heater - PQSH1200 Low Ambient Baffle Kit (Cooling operation to -4°F) - ZLABGP04A







For a complete list of available accessories, contact your LG representative For continual product development, LG reserves the right to change specifications without notice.

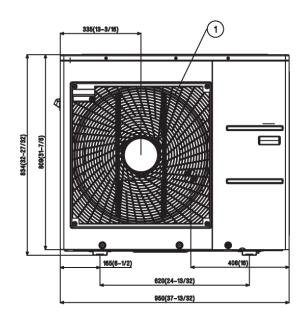
© LG Electronics U.S.A., Inc., Englewood Cliffs, NJ. All rights reserved. "LG Life's Good" is a registered trademark of LG Corp. /www.lghvac.com

Maximum Elevation between IDU and IDU (ft.) IDU = Indoor Unit

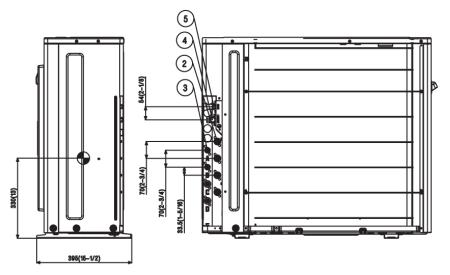
# LMU363HV Multi F Inverter Heat Pump Outdoor Unit



 [Unit : mm(inch)] Gravity point



No.	Part Name	
1	Air discharge grille	
2	Vapor pipe connection	
3	Liquid pipe connection	
4	Main service valve (Liquid)	
5	Main service valve (Vapor)	



# Notes:

- 1. Unit must be installed in compliance with the installation manual.
- 2. Unit must be grounded in accordance with the local or state regulations and applicable national codes.
- 3. All field-supplied electrical components and materials must comply with local, state, and national codes.
- 4. Electrical characteristics must be considered for electrical work and design. The capacity of power cable and circuit breaker for the outdoor unit must follow local, state, national, and manufacturer requirements.

Job	Name/	Location:
000	· · · · · · · · · · · · · · · · · · ·	Location

# PO No.:

Architect:

Engr:

Rep: (Company)

# LAN090HSV5

# Multi F Wall Mounted Art Cool<sup>™</sup> Mirror Indoor Unit 9,000 Btu/h



# **Performance:**

Nominal Cooling Capacity (Btu/h) Nominal Heating Capacity (Btu/h)		9,000 10,900
Cooling Nominal Test Conditions: Indoor: 80°F DB / 67°F WB Outdoor: 95°F DB / 75°F WB	Heating Nominal Test Conditions: Indoor: 70°F DB / 60°F WB Outdoor: 47°F DB / 43°F WB	

## **Electrical:**

Power Supply (V <sup>1</sup> /Hz/Ø)	208-230/60/1
Rated Amps (A)	0.4

#### **Piping:**

Installed Liquid Pipe (in., O.D.)	ø1/4
Installed Vapor Pipe (in., O.D.)	ø3/8
Liquid Connection (in., O.D.)	ø1/4
Vapor Connection (in., O.D.)	ø3/8
Drain (in., O.D. / I.D.)	27/32 , 5/8
Temperature Sensor	Thermistor

### **Controls Features:**

- 4-Way auto swing
- 24-Hour on/off timer Auto operation

• Auto restart

Chaos wind

Jet cool/Jet heat

- Sleep mode

- Compatible with Single Zone

# Included Accessories:

• Inverter (variable speed fan)

Wireless Remote Controller — AKB74955602

# **Optional Accessories:**

- □ MultiSITE™ CRC1 PREMTBVC0 □ MultiSITE CRC1+ PREMTBVC1 □ Dry Contact PDRYCB300

• 3M Micro Filter Self-cleaning indoor coil

For:

GC:

Mech:

(Project Manager)

File

Approval

- Condensate sensor connection
- Built-in Wi-Fi via Smart ThinQ app
- HSV5 Outdoor Units

# **Entering Mixed Air:**

Cooling (°F DB)	57 ~ 77
Heating (°F WB)	59 ~ 81

## Unit Data:

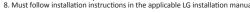
Refrigerant Type	R410A
Refrigerant Control	EEV
Sound Pressure (H/M/L) (±3 dB[A]) <sup>2</sup>	36 / 32 / 27
Primary Filter	Washable Pre-filter
Secondard Filter	3M Micro Dust
Net Weight (lbs.)	20.5
Shipping Weight (lbs.)	25.6

### Fan:

Туре	Cross Flow
Quantity	1
Motor/Drive	Brushless Digitally Controlled/Direct
Air Flow H/M/L (CFM)	268 / 218 / 169

#### Notes:

Notes:
1. Acceptable operating voltage: 187V-253V.
2. Sound Pressure levels are tested in an anechoic chamber under ISO Standard 3745.
3. See Engineering Manual for sensible and latent capacities.
4. All communication / connection (power) cable from the outdoor unit to the indoor unit is field supplied and must be a minimum of four-conductor, 18 AWG, stranded, shielded or unshielded (if shielded, it must be grounded to the chassis of the outdoor unit only), and must comply with applicable local and national codes.
5. Power wiring cable isze must comply with the applicable coll and national code.
6. The indoor unit comes with a dry helium charge.
7. Corresponding refrigerant piping length is in accordance with standard length of each outdoor unit and the level difference is 0 ft. All capacities are net with a combination ratio between 95 - 105%.
8. Must follow installation instructions in the applicable LG installation manual.







For a complete list of available accessories, contact your LG representative.

© LG Electronics U.S.A., Inc., Englewood Cliffs, NJ. All rights reserved. "LG Life's Good" is a registered trademark of LG Corp. /www.lghvac.com

Tag #:

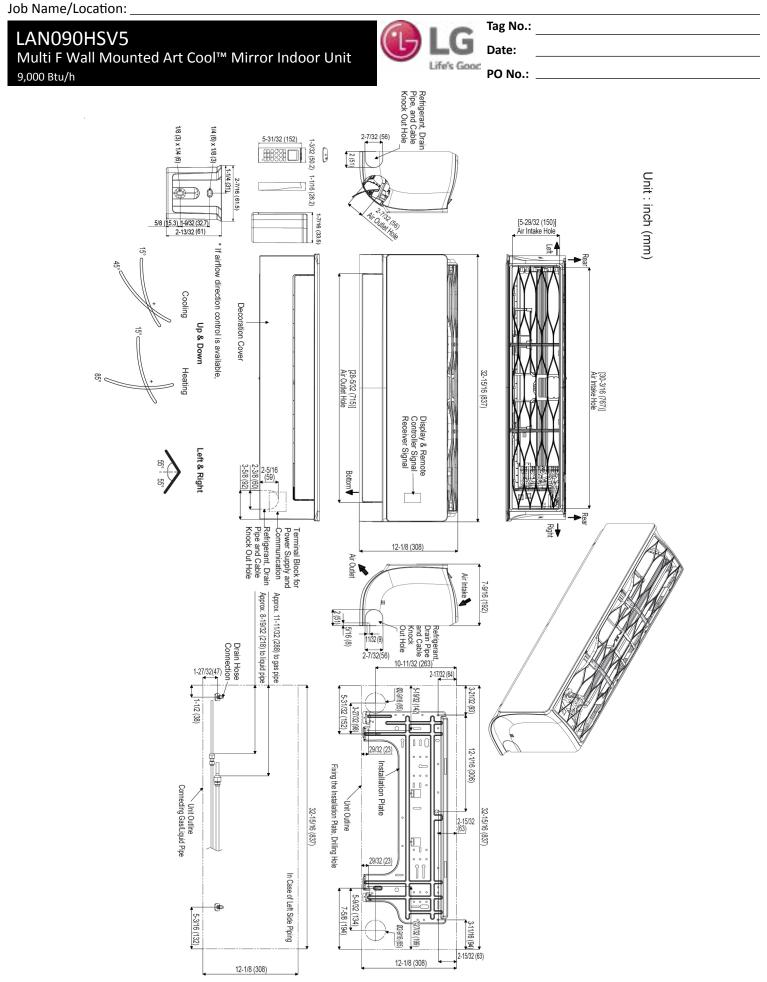






Resubmit

Other\_



Job	Name/	Location:
-----	-------	-----------

### PO No.:

Architect:

Engr:

Rep: (Company)

# LAN181HSV5

Nominal Cooling Capacity (Btu/h)

Nominal Heating Capacity (Btu/h)

**Performance:** 

Cooling Nominal Test Conditions:

Power Supply (V<sup>1</sup>/Hz/Ø)

Installed Liquid Pipe (in., O.D.)

Installed Vapor Pipe (in., O.D.)

Liquid Connection (in., O.D.)

Vapor Connection (in., O.D.)

Indoor: 80°F DB / 67°F WB

Rated Amps (A)

**Electrical:** 

**Piping:** 

Outdoor: 95°F DB / 75°F WB

Multi F Wall Mounted Art Cool™ Mirror Indoor Unit 18,000 Btu/h



Resubmit

Other.

# **Entering Mixed Air:**

Tag #:

Cooling (°F WB)	57 ~ 77
Heating (°F DB)	59 ~ 81

## Unit Data:

Refrigerant Type	R410A
Refrigerant Control	EEV
Sound Pressure (H/M/L) (±3 dB[A]) <sup>2</sup>	44 / 38 / 34
Primary Filter	Washable Pre-filter
Secondard Filter	3M Micro Dust
Net Weight (lbs.)	29.8
Shipping Weight (lbs.)	36.4

Cross Flow
1
Brushless Digitally Controlled/Direct
558 / 438 / 353

### **Controls Features:**

Drain (in., O.D. / I.D.)

**Temperature Sensor** 

- 4-Way auto swing
- 24-Hour on/off timer • Auto operation

Auto restart

· Chaos wind

Jet cool/Jet heat

#### **Included Accessories:**

Inverter (variable speed fan)

Wireless Remote Controller — AKB74955602

#### **Optional Accessories:**

- □ MultiSITE™ CRC1 PREMTBVC0 □ MultiSITE CRC1+ PREMTBVC1 □ Dry Contact PDRYCB300

- Notes:

- Notes:
  1. Acceptable operating voltage: 187V-253V.
  2. Sound Pressure levels are tested in an anechoic chamber under ISO Standard 3745.
  3. See Engineering Manual for sensible and latent capacities.
  4. All communication / connection (power) cable from the outdoor unit to the indoor unit is field supplied and must be a minimum of four-conductor, 18 AWG, stranded, shielded or unshielded (if shielded, it must be grounded to the chassis of the outdoor unit only), and must comply with applicable local and national codes.
  5. Power wiring cable isze must comply with the applicable local and national code.
  6. The indoor unit comes with a dry helium charge.
  7. Corresponding refrigerant piping length is in accordance with standard length of each outdoor unit and the level difference is 0 ft. All capacities are net with a combination ratio between 95 105%.
  8. Must follow installation instructions in the applicable LG installation manual.
  9. Multi compatible 18k IDUs include socket adapters for refrigerant pipe connections with Multi F systems.





SB MultiF ArtCool Mirror IDU LAN181HSV5 2022 11 09 122712 Page 1 of 2

- HSV5 Outdoor Units

For a complete list of available accessories, contact your LG representative.

SB\_MultiF
 Gordentinual product development, LG reserves the right to change specifications without notice.
 SB\_MultiF
 Continual product development, LG reserves the right to change specifications without notice.
 SB\_MultiF
 Control of the serves of the serves

27/32,5/8

Thermistor

18.000

21,600

- 3M Micro Filter Self-cleaning indoor coil
- Sleep mode

Heating Nominal Test Conditions:

Indoor: 70°F DB / 60°F WB

Outdoor: 47°F DB / 43°F WB

- Condensate sensor connection
- Built-in Wi-Fi via Smart ThinQ app
- Compatible with Single Zone

ø1/4 ø1/2 ø3/8 ø5/8

208-230/60/1

0.4

For:

GC:

Mech:

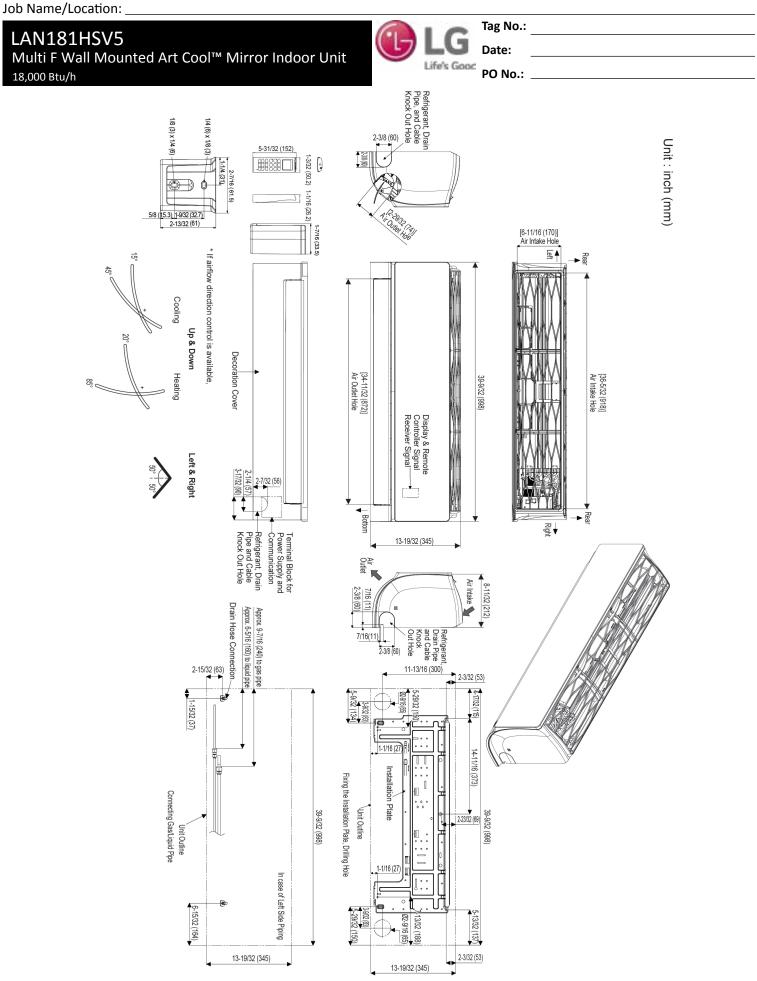
(Project Manager)

File

Approval

Fan:	
Туре	Cro
Type Quantity	

Cross Flow
1
s Digitally Controlled/Direct
558 / 438 / 353



For continual product development, LG reserves the right to change specifications without notice. SB\_MultiF © LG Electronics U.S.A., Inc., Englewood Cliffs, NJ. All rights reserved. "LG Life's Good" is a registered trademark of LG Corp. /www.lghvac.com

SB\_MultiF\_ArtCool\_Mirror\_IDU\_LAN181HSV5\_2022\_11\_09\_122712 ghvac.com Page 2 of 2