Job Name/Location: Tag No:

For: File Resubmit Date: Approval Other PO No.:

Architect: GC: Mech: Engr:

Rep:

(Project Manager)

LMU363HV

Multi F Inverter Heat Pump Outdoor Unit

Performance:

Cooling Capacity (MinRated-Max., Btu/h)	8,400~32,800~38,400
Heating Capacity (MinRated-Max., Btu/h)	10,080~36,000~41,600
Max. Heating Capacity at 5°F (Btu/h)	25,200
Max. Heating Capacity at 0°F (Btu/h)	22,750
Max. Heating Capacity at -4°F (Btu/h)	20,800
EER2	12.5
SEER2	21.5
COP	3.9
HSPF2	9.0

Cooling Nominal Test Conditions: Heating Nominal Test Conditions: Indoor: 80°F DB / 67°F WB Indoor: 70°F DB / 60°F WB Outdoor: 95°F DB / 75°F WB Outdoor: 47°F DB / 43°F WB

Electrical:

Power Supply (V/Hz/Ø) ¹	208-230V, 60, 1
MOP (A)	25
MCA (A)	18.4
Recommended Fuse Size (A)	25
Cooling Rated Amps (A)	15.03
Heating Rated Amps (A)	15.03
Compressor (A)	13.5
Fan Motor (A)	0.73
Locked Rotor Amps (A)	19.0

MOP - Maximum Overcurrent Protection

MCA - Minimum Circuit Ampacity

Piping:

Refrigerant Charge (lbs.)	6.17
Liquid Line Connection (in., O.D.)	1/4 x 4
Vapor Line Connection (in., O.D.)	3/8 x 4
Maximum Total Piping ² (ft.)	246.1
Min. / Max. ODU to IDU Piping (ft.)	9.8 / 82.0
Piping Length (no add'I refrigerant, ft.)	98.4
Maximum Elevation between ODU and IDU (ft.)	49.2
Maximum Elevation between IDU and IDU (ft.)	24.6

ODU = Outdoor Unit IDU = Indoor Unit

Features:

- Auto operation
- Auto restart
- Inverter (variable speed compressor)
- Defrost / Deicing
- Restart delay (three [3] minutes)
- Self diagnosis
- Soft start
- Low ambient cooling down to 14°F



Operating Range:

Cooling (°F DB)	14 to 118
Heating (°F WB)	-4 to +64

Unit Data:

Refrigerant Type	R410A
Refrigerant Control	EEV
Sound Pressure (Cool / Heat) ±1 dB(A) ³	51 / 54
Net / Shipping Weight (lbs.)	138.9 / 154.3
Heat Exchanger Coating	Gold Fin™
Minimum No. of Indoor Units	2
Maximum No. of Indoor Units	4

Compressor:

Туре	Twin Rotary
Quantity	1
Oil / Type	FVC68D

Fan:

Type Quantity	Propeller
Quantity	1
Motor / Drive	Brushless Digitally Controlled/Direct
Max. Airflow Rate (CFM)	2.119

Notes:

- 1. Acceptable operating voltage: 187V 253V.
- 2. Piping lengths are equivalent.
- 3. Sound pressure levels are tested in an anechoic chamber under ISO Standard
- 4. All power / communication cable to be minimum 14 AWG, 4-conductor, stranded, shielded or unshielded wire, and must comply with applicable local and national codes. If shielded, the wire must be grounded to the chassis at the outdoor unit only.
- 5. Power wiring size must comply with the applicable local and national codes.
- 6. This data is rated 0 ft. above sea level, with 0 ft. level difference between outdoor and indoor units, and the following refrigerant pipe lengths:

LMU183HV: 16.4 ft. x 2 = 32.8 ft. LMU243HV: 16.4 ft. x 3 = 49.2 ft.

LMU303HV: 16.4 ft. x 4 = 65.6 ft.

LMU363HV: 16.4 ft. x 4 = 65.6 ft.

All capacities are net with a combination ratio between 95 - 105%.

- 7. Must follow installation instructions in the applicable LG installation manual.
- 8. Refer to the Combintion Data Manual for combination capacity tables.
- 9. See the Performance Data Manual for sensible and latent capacities.

Optional Accessories:

☐ PI-485 - PMNFP14A1 ☐ MultiSITE Comm. Mgr. -PBACNBTR0A

☐ AC Smart 5 - PACS5A000

☐ ACP 5 - PACP5A000

☐ Power Distribution Indicator (PDI)

Premium - PQNUD1S41

☐ Mobile LGMV - PLGMVW100 ☐ Drain Pan Heater - PQSH1200 □Low Ambient Baffle Kit (Cooling operation to -4°F) - ZLABGP04A










SB_MultiF_LMU363HV_2022_07_18_084716

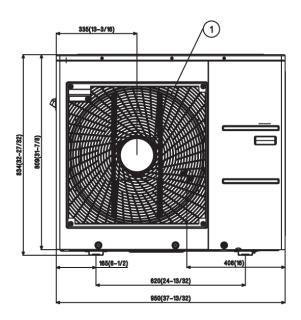
LMU363HV Multi F Inverter Heat Pump Outdoor Unit

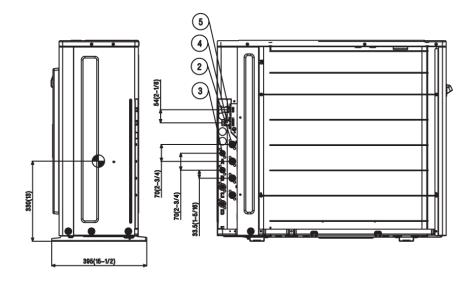


f	26	(1-1/32)		. г∨т	28(1–1/8)
397(16–21/32)	330(13)		•		
387			♦		
ŧ				LvJ	35(6-1/2)

[Unit : mm(inch)]

Gravity point





No	Dort Name	
No. Part Name		
1	Air discharge grille	
2	Vapor pipe connection	
3	Liquid pipe connection	
4	Main service valve (Liquid)	
5	Main service valve (Vapor)	

Notes:

- 1. Unit must be installed in compliance with the installation manual.
- 2. Unit must be grounded in accordance with the local or state regulations and applicable national codes.
- 3. All field-supplied electrical components and materials must comply with local, state, and national codes.
- 4. Electrical characteristics must be considered for electrical work and design. The capacity of power cable and circuit breaker for the outdoor unit must follow local, state, national, and manufacturer requirements.

Job Name/Location: Tag #: For: File Resubmit Date: Approval Other_ PO No.: GC: Architect: Mech: Engr: Rep: (Project Manager) LO120HV4 LG Single Zone Low Wall Console Outdoor Unit (ODU) - LUU127HV, Indoor Unit (IDU) - LQN120HV4 Performance: **Operating Range:** Cooling: **Outdoor Unit:** Cooling (Min~Rated~Max, Btu/h) 4,500 ~ 10,200 ~ 13,460 Cooling (°F DB) 0 to 118 SEER2 Heating (°F WB) -4 to 64 20.8 EER2 Indoor Unit: 12.6 SEER - Seasonal Energy Efficiency Ratio Cooling (°F WB) 57 to 77 EER - Energy Efficiency Ratio Heating (°F DB) 59 to 81 Heating: Heating (Min~Rated~Max, Btu/h) 5,970 ~ 13,000 ~ 15,000 **System Data:** HSPF2 10.2 Refrigerant Type R410A - Heating Seasonal Performance Factor Cooling Nominal Test Conditions: Heating Nominal Test Conditions: **Refrigerant Control** EΕV Indoor: 80°F DB / 67°F WB Indoor: 70°F DB / 60°F WB Refrigerant Charge (lbs.) 2.425 Outdoor: 95°F DB / 75°F WB Outdoor: 47°F DB / 43°F WB ODU Sound Pressure Max (Cool / Heat) ±3 dB(A)3 49 / 52 **Flectrical:** Power Supply¹ (V/Hz/Ø) 208-230/60/1 IDU Sound Pressure (H/M/L) ±3 dB(A)3 39 / 32 / 27 Outdoor Unit: 74.5 / 80 ODU Net / Shipping Weight (lbs.) MOP (A) IDU Net / Shipping Weight (lbs.) 35.9 / 42.5 15 MCA (A) 12.3 **Heat Exchanger Coating** GoldFin™ Cooling Rated Amps (A) 9.95 Fan: Heating Rated Amps (A) 9.95 **ODU Type** Propeller Compressor(A) 9 0 IDU Type Sirocco Fan Motor (IDU + ODU) (A) 0.7 + 0.25Fan Speeds (Fan/Cool/Heat) 4/5/5 Cooling Power Input (kW) 0.4 ~ 0.81 ~ 1.35 1 + 1Fan Quantity (ODU + IDU) Heating Power Input (kW) 0.55 ~ 1.25 ~ 1.58 Motor/Drive Brushless Digitally Controlled/Direct MOP - Maximum Overcurrent Protection MCA - Minimum Circuit Ampacity ODU Air Circulation (CFM) 988 Piping: Air Flow (Max/H/M/L) (CFM) 353 / 318 / 244 / 184 Liquid Line (in., O.D.) 1/4 Dehumidification Rate (pts/hr) 2.5 Vapor Line (in., O.D.) 3/8 Additional Refrigerant (oz./ft.) 0.22 Notes: Notes:

1. Acceptable operating voltage: 187V-253V.

2. Piping lengths are equivalent.

3. Sound Pressure levels are tested in an anechoic chamber under ISO Standard 3745.

4. All communication / connection (power) cable from the outdoor unit to the indoor unit is field supplied and is to be minimum four-conductor, 14 AWG, stranded, shielded or unshielded (if shielded, it must be grounded to the chassis of the outdoor unit only), and must comply with applicable local and national codes.

5. See Engineering Manual for sensible and latent capacities.

6. Power wiring cable size must comply with the applicable local and national code.

7. The indoor unit comes with a dry helium charge.

8. This data is rated 0 ft. above sea level, with 24.6 ft. of refrigerant line and a 0 ft. level difference between outdoor and indoor units.

9. Must follow installation instructions in the applicable LG installation manual. Max. Pipe Length² (ft.) 66 Piping Length (no add'l refrig., ft.) 24.6 Max. Elevation (ft.) 49 Features: Timer (on/off) Hot start Auto restart Control lockGroup control Sleep ModeOptional Wi-Fi Control • Inverter (variable speed **Included Accessories:** Wireless Remote Controller — AKB75735410 **Optional Accessories:** ☐ MultiSITE™ CRC1 - PREMTBVC0 ☐ MultiSITE CRC1+ - PREMTBVC1 ☐ MultiSITE Comm. Mgr. - PBACNBTROA ☐ Drain Pan Heater - PQSH1202 ☐ Dry Contact for Thermostat -PDRYCB320 ☐ AC Smart 5 - PACS5Ă000 ☐ Simple Dry Contact (1 Contact, CERTIFIED Simple Controller - PREMTC00U 24VAC external power) - PDRYCB100 Wi-Fi module with cable -□ Dry Contact for Economizer -PDRYCB400 Low Ambient Wind Baffle ☐ Premium Remote Controller -

(Cooling operation to -4°F)

ZLABGP01A

PREMTA000

☐ PI-485 - PMNFP14A1

Page 1 of 3

LO120HV4

Single Zone Low Wall Console

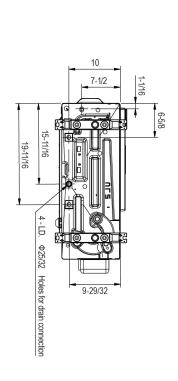
Outdoor Unit (ODU) - LUU127HV, Indoor Unit (IDU) - LQN120HV4

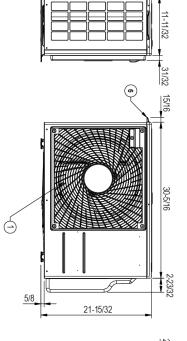


2-9/16

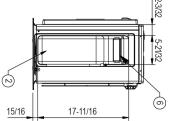
Tag No.: ______

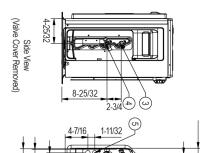
PO No.:






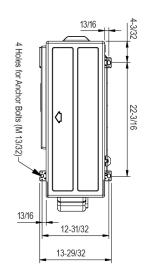
17-11/16

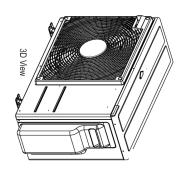




Œ,







[Unit: inch]

Job Name/Location:

LQ120HV4

Single Zone Low Wall Console
Outdoor Unit (ODU) - LUU127HV, Indoor Unit (IDU) - LQN120HV4



Tag No.: _______

Date: ______

PO No.: ______

