

# BEVERAGE DISPENSING EQUIPMENT CATALOG





















3248 Northwestern Dr., San Antonio, Texas 78238 • 800-779-8488 • Fax 210-646-6009 • sales@taprite.com taprite.com

### **Helping Companies Profit From Every Pour!**

Taprite is a preferred supplier to many well known brands in the soda and beer industries around the world. Our regulators have been an industry standard for over 75 years and are regarded as best in the field. Taprite is owned by Aalberts Industries, which globally is the largest supplier of CO<sub>2</sub> regulators in the beverage industry. Taprite's quality products, innovative designs, and commitment to the industry make it the brand of choice!

#### **Taprite Products Include:**

- Draft Beer Taps
- Keg Couplers
- Draft Towers
- Party Pumps
- Conversion Stands

- CO<sub>2</sub> Regulators
- Bag-in-Box Racks
- Stainless Steel Ice Chests
- Carbonation Testers
- Gauge Protectors

### Quality Beverages Deserve Quality Delivery Systems!

#### MADE IN THE USA















Regulatory Agency Listings:





Note: Not all items are NSF approved; only items marked with NSF are NSF approved.

## BEER EQUIPMENT INDEX



2
3
4-8
9-12
13-17
18-19
20-21
22-24
25-27
28-32
33-36
37-40
41-45
46-49
50-52
53-54
55
56-58
59
60-62
63-75
76-78
79-104
105
106

Not responsible for typographical or photographic errors.

© **July 2015 Taprite.** All rights reserved.

Taprite is committed in meeting and exceeding the highest standards.

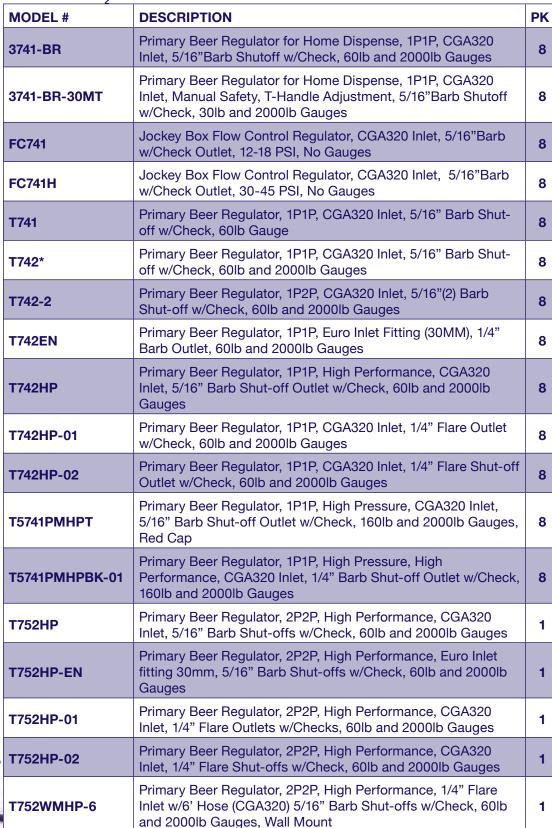
## REGULATORS



### REGULATORS - PRIMARY

Taprite manufactures a wide variety of regulators for beer dispense. Our High Performance models are designed to provide maximum gas flow without freeze up. Taprite's beer dispense regulators are designed to operate in the range of 0-60psi (unless otherwise noted).

#### PRIMARY CO, REGULATORS






3741-BR





**T742HP** 



T742HP-01

\*For a detailed product view, please refer to page 63



## **REGULATORS - NITROGEN**

#### PRIMARY N, REGULATORS

\*Single Body Regulators (dual or single gauge) packed 8 per case

MODEL #	DESCRIPTION	PK
5741PMHPN	Primary Beer Regulator, 1P1P, N <sub>2</sub> , CGA580 Inlet, 1/4" Flare w/Check Outlet, 160lb and 3000lb Gauges	8
5741PMHPNT	Primary Beer Regulator, 1P1P, N <sub>2</sub> , CGA580 Inlet, 5/16" Barb Shut-off w/Check Outlet, 160lb & 3000lb Gauges	8
5741WMHPNT-6	Primary Beer Regulator, 1P1P, N <sub>2</sub> , 1/4" Flare Inlet w/6' Hose (CGA580), 5/16" Barb Shut- off Outlet w/Check, 160lb and 3000lb Gauges, Wall Mount	1
742HPN	Primary Beer Regulator, N <sub>2</sub> , 1P1P, CGA580 Inlet, 5/16" Barb Shutoff w/Duckbill Check, 60lb & 3000lb Gauges	8
742N	Primary Beer Regulator, N <sub>2</sub> , 1P1P, CGA580 Inlet, 5/16" Barb Shutoff w/Ball Check, 60lb & 3000lb Gauges	8



- Taprite regulators are built and tested in accordance with UL Standard 252 for compressed gas Regulators and UL 252A for compressed gas regulator accessories
- All Taprite regulator components and accessories are inspected by our Quality Department upon receipt in accordance with the requirements of MIL-STD-105E
- High CO<sub>2</sub>volumetric flow provides continuity in product dispensing
- Polycarbonate bonnet will not chip, break, or fade
- 10 Micron Filter built in to keep contaminants out of regulator
- One repair kit for primary and secondary regulators















742N











## **REGULATORS – SECONDARY**

T1661ST



T1661ST-02



T1672ST

### **SECONDARY REGULATORS (METAL MOUNTING BRACKET INCLUDED)**

MODEL #	DESCRIPTION	PK
T1661ST	Secondary Beer Regulator, 1P1P, 5/16" Barb Inlet, 5/16" Barb Shut-off, 60lb Gauge	8
T1661ST-02	Secondary Beer Regulator, 1P1P, 3/8" Barb In/Thru, 5/16" Barb Shut-off, 60lb Gauge	8
T1661ST-2N	Secondary Beer Regulator, 1P1P, 5/16" Barb In/Thru, 5/16" Barb Shut-off, 60lb Gauge	8
T1661STC	Secondary Beer Regulator, 1P1P, 5/16" Barb Inlet, 5/16" Barb Shut-off w/Check, 60lb Gauge	8
T1661STC-01	Secondary Beer Regulator, 1P1P, 5/16" Barb In/Thru, 5/16" Barb Shut-off w/Check, 60lb Gauge	8
T1672ST	Secondary Beer Regulator, 2P2P, 5/16" Barb Inlet, 5/16" Barb Shut-offs, 60lb Gauges	1
T1672ST-2N	Secondary Beer Regulator, 2P2P, 5/16" Barb In/Thru, 5/16" Barb Shut-offs, 60lb Gauges	1
T1672STC	Secondary Beer Regulator, 2P2P, 5/16" Barb Inlet, 5/16" Barb Shut-offs w/Check, 60lb Gauges	1
T1672STC-01	Secondary Beer Regulator, 2P2P, 5/16" Barb In/Thru, 5/16" Barb Shut-offs w/Check, 60lb Gauges	1
T1683ST	Secondary Beer Regulator, 3P3P, 5/16" Barb Inlet, 5/16" Barb Shut-off, 60lb Gauges	1
T1683ST-2N	Secondary Beer Regulator, 3P3P, 5/16" Barb In/Thru, 5/16" Barb Shut-off, 60lb Gauges	1
T1683STC	Secondary Beer Regulator, 3P3P, 5/16" Barb Inlet, 5/16" Barb Shut-offs w/Check, 60lb Gauges	1

#### **CONTINUE TO NEXT PAGE**

\*For detailed product views, please refer to pages 63-76









## REGULATORS - REPAIR KITS

#### **REPAIR KITS**

MODEL#	DESCRIPTION	PK
3740-17	Regulator Repair Kit for 3700 Series CO <sub>2</sub> Regulators, with Diaphragm, Capsule, and O-Ring Tank Seal	1
7740-15	Regulator Repair Kit for 2" Diaphragm, CO <sub>2</sub> Regulators, with Diaphragm, Capsule, and Flat Tank Seal	1
7740-15N	Regulator Repair Kit for 2" Diaphragm, N <sub>2</sub> Regulators, with Diaphragm, Capsule, and O-Ring Tank Seal	1



3740-17

### SECONDARY REGULATORS (METAL MOUNTING BRACKET INCLUDED) CONTINUED

MODEL #	DESCRIPTION	PK
T1683STC-01	Secondary Beer Regulator, 3P3P, 5/16" Barb In/Thru, 5/16" Barb Shut-off w/Check, 60lb Gauges	1
T1694ST	Secondary Beer Regulator, 4P4P, 5/16" Barb Inlet, 5/16" Barb Shut-off, 60lb Gauges	1
T1694ST-2N	Secondary Beer Regulator, 4P4P, 5/16" Barb In/Thru, 5/16" Barb Shut-off, 60lb Gauges	1
T1694STC	Secondary Beer Regulator, 4P4P, 5/16" Barb Inlet, 5/16" Barb Shut-offs w/Check, 60lb Gauges	1
T1694STC-01	Secondary Beer Regulator, 4P4P, 5/16" Barb In/Thru, 5/16" Barb Shut-off w/Check, 60lb Gauges	1
T1695ST	Secondary Beer Regulator, 5P5P, 5/16" Barb Inlet, 5/16" Barb Shut-off, 60lb Gauges	1
T1695ST-2N	Secondary Beer Regulator, 5P5P, 5/16" Barb In/Thru, 5/16" Barb Shut-off, 60lb Gauges	1
T1696ST	Secondary Beer Regulator, 6P6P, 5/16" Barb Inlet, 5/16" Barb Shut-off, 60lb Gauges	1
T1696ST-2N	Secondary Beer Regulator, 6P6P, 5/16" Barb In/Thru, 5/16" Barb Shut-off, 60lb Gauges	1





7740-15N

OTHER
REGULATOR
CONFIGURATIONS
MAY BE
AVAILABLE!
PLEASE CALL
800-779-8488



T1696ST



## REGULATORS ACCESSORIES & PARTS

5605





6603

#### **BONNETS & GAUGES**

MODEL #	DESCRIPTION	PK
5605	Pressure Gauge, 0-160 PSI, 1/4" NPT Bottom Inlet, Right Hand Threads	10
624	Pressure Gauge, 0-60 PSI, 1/4" NPT Bottom Inlet, Right Hand Threads	10
6603	Pressure Gauge, 0-3000 PSI, Right Inlet, 1/4" NPT, Left Hand Threads	10
6603-2000	Pressure Gauge, 0-2000 PSI, Right Inlet, 1/4" NPT, Left Hand Threads	10
600GPS-01	Gauge Protector Boot, Black Rubber	10
744GP	Metal Gauge Guard for 2 Gauges, Black Powder Coat	1
3740-2PA	Regulator Bonnet Assembly, Black Zinc, for 3700 Series Regulators	1
740-2NPA	Regulator Bonnet Assembly for N <sub>2</sub> Regulators	1
740-601	Regulator Bonnet Assembly, Polycarbonate, Gold Cap, for Secondary Regulators	1
740-602	Regulator Bonnet Assembly, Polycarbonate, Silver Cap, for Primary Regulators	1
740-604	Regulator Bonnet Assembly, Polycarbonate, Red Cap, for High Performance Primary Regulators	1



6603-2000



600GPS-01







740-2NPA



740-604

### REGULATORS ACCESSORIES & PARTS (CONT.)

#### **MOUNTING ACCESSORIES & HOSES**

MODEL #	DESCRIPTION	PK
15-0017-60	Regulator Mounting Panel, 11" x 8.5", Galvanized	1
15-0018-60	Regulator Mounting Panel, 16" x 8.5", Galvanized	1
15-0019-60	Regulator Mounting Panel, 21"x 8.5", Galvanized	1
43-0006-00	Regulator Mounting Kit with S/S Bracket, Bolt, & Washer	1
7000-3A	High Pressure Hose Assembly, 3' Length, 1/4"Female Flare Swivel x CGA320 CO <sub>2</sub> Fitting, Vinyl Cover	1
7000-3ANIT	High Pressure Hose Assembly, 3' Length, 1/4"Female Flare x ${\rm CGA580~N_2}$ Fitting	1
7000-3-2FL	High Pressure Hose Assembly, 3' Length, 1/4" Female Flare Swivel Fittings(2), Vinyl Cover	1
7000-6A	High Pressure Hose Assembly, 6' Length, 1/4"Female Flare Swivel x CGA320 CO <sub>2</sub> Fitting, Vinyl Cover	1
7000-6ANIT	High Pressure Hose Assembly, 6' Length, 1/4"Female Flare x CGA580 N <sub>2</sub> Fitting	1
7000-6-2FL	High Pressure Hose Assembly, 6' Length, 1/4" Female Flare Swivel Fittings(2), Vinyl Cover	1
7000-6EA-28	High Pressure Hose Assembly, 6' Length, 1/4"Female Flare Swivel x Euro CO <sub>2</sub> Fitting (28MM), Vinyl Cover	1
7000-6EA-30	High Pressure Hose Assembly, 6' Length, 1/4"Female Flare Swivel x Euro CO <sub>2</sub> Fitting (30MM), Vinyl Cover	1



15-0017-60



43-0006-00



7000-3A



440-18



440-19



740-18NB


#### **TOOLS**

MODEL #	DESCRIPTION	PK
440-18	Bonnet and CO <sub>2</sub> Nut Wrench, 1 1/8" x 1 5/16" for Zinc Bonnet Regulators	1
440-19	Bonnet and CO <sub>2</sub> Nut Wrench, 1 1/8" x 1 5/8" for Poly Bonnet Regulators	1
740-18NB	CO <sub>2</sub> Nut Wrench, 1 1/8" Hex, Offset, Closed End	1

\*See more tools in **Cleaning Kits & Accessories** Pg. 56



### REGULATORS ACCESSORIES & PARTS (CONT.)



440-13UD

#### **SHUT-OFFS & FITTINGS**

MODEL #	DESCRIPTION	PK
1600A	Shut-off Valve, 1/4"NPT x 5/16" Hose Barb (for 5/16" ID Hose)	1
1600CA	Shut-off Valve, 1/4"NPT x 5/16" Hose Barb, w/Check Valve	1
1600C-250	Shut-off Valve, 1/4"NPT x 1/4" Hose Barb, w/Check Valve (for 1/4" ID Hose)	1
2406-11	Tank Nipple Inlet O-Ring, .424ID x .103CS 70DURO	10
440-13UD	Hex Nut for CO <sub>2</sub> Tank Connection, CGA 320, 1-1/8" HexHex Nut for CO <sub>2</sub> Tank Connection, CGA 320, 1-1/8" Hex	1
440-17R	Flat Ring Seal for CO <sub>2</sub> Inlet	10
5460	Y' Fitting Body, 1/4"NPT (Male) x (2) 1/4"NPT (Female), No Outlet Fittings	1
665U	Hex Plug, 1/4" NPT, 9/16" Hex, Right-Hand Threads, for Secondary Regulators	1
6600A	Shut-off Valve, 1/4"NPT x 1/4"Flare, No Check Valve	1

**CONTINUE TO NEXT PAGE** 



6600CA

### REGULATORS ACCESSORIES & PARTS (CONT.)

### SHUT-OFFS & FITTINGS CONTINUED

MODEL #	DESCRIPTION	PK
6600CA	Shut-off Valve, 1/4"NPT x 1/4"Flare, w/Check Valve	1
70030L-DB312	Shut-off Valve, 1/4" NPT x 5/16" Barb, with Duckbill Check Valve (for 5/16" ID Hose)	1
740-12	CO <sub>2</sub> Inlet Nipple with O-Ring Tank Seal, Left Hand Threads	1
740-12N	N <sub>2</sub> Inlet Nipple, CGA 580, with O-Ring Tank Seal, Left Hand Threads	1
740-13N	N <sub>2</sub> Tank Nut, CGA 580, Male Threads	1
740-16	1/4" NPT Plug, Left Hand Threads, Allen Socket Head, for Primary Regulators	1
740-19	Regulator Nipple Assembly w/ Flat Ring Tank Seal, CGA320 CO <sub>2</sub> Nut, Left-Hand Thread	1
763	Fiber Washer	10
763D	Protective CO <sub>2</sub> Washer, Red Delrin	10



Questions? Call us at 800-779-8488 for technical assistance



## REGULATOR TROUBLE SHOOTING

PROBLEM	ROOT CAUSE	SOLUTION
	Capsule seat leak	Reseat Capsule & apply proper torques (self centering -60 in/lbs; ball and socket -40 in/lbs)  Replace capsule seat
Leak at top Bonnet hole	Diaphragm leak	Reseat Diaphragm if self-centering type; replace diaphragm
	Improper capsule/diaphragm assembly	Check that capsule ball is inside diaphragm hex slot, tighten/align per assembly instructions
	Bonnet not seated properly	Check for cross threading; Reseat bonnet and apply proper torque
Leak at the Bonnet thread	Loose bonnet	Retighten bonnet with proper torque (zinc -190 in/lbs; poly-190in/lbs)
	Paint in thread (zinc only)	Scrap Bonnet and replace with a new one
Leak at the fittings	Fitting not tight	Remove fitting and apply teflon tape and loc-tite Install fitting until tight
	Crossed threads	Remove fitting and replace with a new one
	Fitting not tight on tank	Retighten fitting until tight on tank valve
Leak at tank fitting	Damaged or worn out seal	Replace seal (o-ring/washer)
Intung	Damaged nut or tank fitting	Replace nut/tank fitting
Leak at the safety	Debris at sealing surface	Remove safety and check the quad ring for debris & clean
Unable to turn	Adjustment screw threads are crossed	Replace zinc bonnet assembly
top adjustment cap/knob	Adjustment knob is stripped	Replace poly bonnet assembly

Refer to pages 4 - 12 for detailed product listings of available Taprite regulators, spare parts and accessories.

## HOW DO I SET A REGULATOR?

Once the regulator is securely attached to the gas cylinder and the coupler attached to the keg:




With the shutoff valve on the regulator closed, open the valve on the gas cylinder completely. The handle on the shutoff should be perpendicular to the tubing.



With your fingers or a pair of pliers, loosen the adjustment nut, allowing the screw to be turned. Turn the screw counterclockwise until it can no longer be turned.

If you are using a regulator with a polycarbonate bonnet, pull the bonnet cap out by hand to allow adjustment. Turn the knob counterclockwise to the stop position (turning past the stop position will damage the adjustment knob).



Slowly turn the regulator adjustment screw or knob clockwise until the desired pressure is shown on the on the output pressure gauge. Turning clockwise will increase the output pressure and you will feel greater resistance as psi setting goes up. Tighten the adjustment screw or snap the cap back down to "lock in" your pressure setting.

Note: Most domestic beer companies recommend setting the regulator at 12psi for Lager or Ale. As this may not be true for higher altitudes or special beer brands, please consult your keg provider or brewer for details.



Open the shutoff valve on the regulator to allow gas to flow from the regulator to the keg coupler. You will now hear the keg pressurizing. The output pressure needle will drop momentarily and the return to your set pressure once this is complete.



The keg coupler is designed with a built-in pressure relief valve (PRV). Pull the ring on the PRV and hold it open for 5-6 seconds, allowing gas to vent. This will permit full gas flow through the regulator and help to obtain a more accurate reading on the output gauge.



Re-check the output pressure on the regulator and readjust if necessary, using steps B and C, until the desired pressure is reached.

Note: It is always wise to follow up on any adjustments to the regulator with a brief pull of the PRV ring to ensure accurate output reading.

#### How many kegs of draught beer can be dispensed from one CO2 tank?

As a general rule of thumb, it takes about a 1lb of  $CO_2$ to dispense a ½ barrel of draught beer. A properly filled gas tank will show a pressure of about 750psig at 72°F, but may be slightly lower or higher depending on temperature. The pressure should read in the 750psig range until the liquid  $CO_2$  in the cylinder is depleted.

#### When proper CO2 pressure and temperature are maintained, keg beer being dispensed will remain fresh:

- Approximately 45-60 days for non-pasteurized draught beers.
- Approximately 90-120 days for pasteurized draught beers.
  - If, for some reason, you must disconnect the CO<sub>2</sub> supply from your keg for an extended period of time, be sure to remove the coupler from the keg to keep additional air out of the system.

#### **Quick checklist:**

- > Is the keg stored between 36-38°F, and is the same temperature maintained all the way to the point of dispense?
- > Is the CO2 pressure between 12-14psi (38psi for Stout beer)?
- Have the faucet, beer line, keg coupler, and beer glasses been cleaned (with chemicals specifically manufactured for beer hose cleaning) on a regular basis?

#### Almost all dispensing problems are the result of:

- Improper Temperature (>38°)
- Improper Pressure (<10 or 14psi<)
- Cleaning Issues (Beer Stone)





### TAPRITE ADVANTAGE: REGULATORS

Many of our clients often ask us, "What does Taprite's regulator have that others' don't?"

Well, not to toot our own horn, but Taprite brand regulators are superior to many regulators in the industry for several reasons. Here's a few:

- 1. The most obvious to spot is that the Taprite Regulator has a hand dial (red circular dial in the center of the regulator) as opposed to the other regulators having a screw driver dial. The hand dial makes it very convenient to adjust your pressure at any time without having to grab a screwdriver to do so. Although this doesn't sound like that big of deal, having the hand dial makes life a whole hop easier!
- 2. The Taprite regulators maintain better pressure, even when your tank gets low. Some regulators have a hard time keeping accurate pressure as the CO2 tank empties, but with the Taprite regulator, your kegs will always be under the exact pressure that you want!
- 3. Taprite regulators have superior seals; they have a permanent Quad-Ring Seal on the inlet nipple, which helps eliminate a source of leaks. So, that pesky task of replacing your fiber washer every time you change your tank is long gone! Permanent seals means less leaks, and a longer life.
- 4. Taprite Regulators are approved for use by all major breweries.
- 5. The Taprite Regulator has a "Shut down" safety system (blow off at 55 to 60 PSI.)
- 6. Taprite regulators also use Heavy duty UL rated dual gauges.

We can vouch for our Taprite Regulator's until we're blue in the face, but until you experience Taprite's Regulator for yourself, we're just boiling mash.

We hope this helps you *Weizen* up when it comes time to purchase your next regulator!

### 16

## **REGULATOR SERIES INFORMATION**

Series 740 includes models like T741, T742, T742HP, and T742HP. All of these regulators are beer, primary regulators for use with CO2. They are made to dispense beer at pressures up to 50lbs (safety blow off pressure is 60±5psi); most lager type beers are dispensed at 12-14psi. Most of these regulators have a 5/16" barb outlet fitting. The standard 740 regulator comes with a grey bonnet cap; "HP" models come with a red bonnet cap.

Series 1660 includes models like T1661ST, T1672STC-02, T1683ST-2N, and T1694STWMK. All of these models are beer, secondary regulators. Beer secondary regulators can be used with either CO2, Nitrogen, or blended "beer gas". They are made to dispense beer at pressures up to 50lbs (safety blow off pressure is 60±5psi); most lager type beers are dispensed at 12-14psi.) Most of these regulators have a 5/16" barb outlet fitting. 1600 series regulators have a gold bonnet cap.

Series 5740 includes models like T5741PMHPBK, T5752HP-01, and T5754WMHP-TAY. All of these models are primary regulators for use with CO2. They can be used with either beer or soda dispense; most sodas and some beers require dispense pressures that exceed the 60psi rating of the 740 and 1600 series. They are made to dispense beverages at pressures up to 120psi (safety blow off pressure is 130±4psi). Most of these regulators have a ¼" flare outlet fitting. 5700 series regulators may have red, black, or blue bonnet caps.

Series 5260 includes models like T5261ST, T5272SNG, and T5283SN. All of these models are soda, secondary regulators. They are made to dispense beverages at pressures up to 120psi (safety blow off pressure is 130±4psi). Most of these regulators have a ¼" flare outlet fitting. 5200 Series regulators come with blue, black, or gold bonnets.

Series 3740 includes models like 3741, 3741-BR, and 3752. These are all primary regulators designed for use with CO2. They are primarily designed for use with soda, but models 3741E, 3741-BR are designed for use with beer. Their maximum dispense pressures and outlet fittings depend on whether they are for beer or soda. Series 3000 regulators all have small, black, zinc bonnets.

Series 5740 and 740 regulators that do not begin with "T", like 742N, 742HPN, 5741PMHPN, and 5741PMHPNT, are all primary, beer regulators designed for use with Nitrogen. Their maximum dispense pressure depends on their series. Their outlet fittings may be either barbs or flare fittings. All regulators for use with Nitrogen have large, black, zinc bonnets. The zinc bonnet is required for the higher tank pressure seen with Nitrogen.



### POLYBONNET NITROGEN CLARIFICATION

Clarification regarding use of Taprite Polycarbonate Bonnet Regulators with Nitrogen Gas

All Taprite regulators are built and tested in accordance with UL Standard 252 for Compressed Gas Regulators and UL 252A for Compressed Gas Regulator Accessories

Taprite primary regulators with polycarbonate bonnets and adjustment knobs are not designed or rated for direct use with Nitrogen Gas, as Nitrogen Cylinders have a fill pressure of 2200psi. These regulators are rated for use only with CO2 or Compressed Air Cylinders, with fill pressures in the 850 – 900psi range.

Taprite secondary regulators with polycarbonate bonnets and adjustment knobs can safely be used downstream of Nitrogen, Argon, CO2, or Compressed Air. This is because the high pressure associated with the cylinder itself is reduced to a safe working pressure through use of a primary regulator.

The imprinted message "NOT FOR USE WITH NITROGEN" seen on Taprite polycarbonate regulators is solely a prohibition against connecting the regulator directly to a Nitrogen Cylinder. Polycarbonate regulators should never be used as primary regulators with Nitrogen Gas. Taprite does offer a range of primary regulators specifically for use with Nitrogen; these regulators feature zinc bonnets designed to withstand the higher pressures associated with Nitrogen Cylinders. All Taprite secondary regulators are safe and approved for use with Nitrogen, Argon, CO2, and Compressed Air.

If you have further questions regarding Taprite regulators and related accessories, please do not hesitate to contact us through our website www.taprite.com.

# 18 WALL MOUNT PANELS



## WALL MOUNT PANELS 19



**T1661STWMK** 



T1672STWMK-01



T1683STWMK-01



T1694STWMK-01


#### PANEL MOUNTED SECONDARY REGULATORS

MODEL #	DESCRIPTION	PK
T1661STWMK	Secondary Beer Regulator, 1P1P, Mounted on 8 1/2" x 11" Panel, w/Beer Y, 5/16" Barb Inlet, 5/16" Barb Shut-off, 60lb Gauge	1
T1661STWMK-01	Secondary Beer Regulator, 1P1P, Mounted on 8 1/2" x 11" Panel, w/Beer Y, Tubing, 5/16" Barb Inlet, 5/16" Barb Shut-off, 60lb Gauge	1
T1672STWMK	Secondary Beer Regulator, 2P2P, Mounted on 8 1/2" x 11" Panel, w/2 Beer Ys, 5/16" Barb Inlet, 5/16" Barb Shut-offs, 60lb Gauges	1
T1672STWMK-01	Secondary Beer Regulator, 2P2P, Mounted on 8 1/2" x 11" Panel, w/2 Beer Y's, Tubing, 5/16" Barb Inlet, 5/16" Barb Shutoffs, 60lb Gauges	1
T1683STWMK	Secondary Beer Regulator, 3P3P, Mounted on 8 1/2" x 16" Panel, w/3 Beer Y's, 5/16" Barb Inlet, 5/16" Barb Shut-offs, 60lb Gauges	1
T1683STWMK-01	Secondary Beer Regulator, 3P3P, Mounted on 8 1/2" x 16" Panel, w/3 Beer Y's, Tubing, 5/16" Barb Inlet, 5/16" Barb Shutoffs, 60lb Gauges	1
T1694STWMK	Secondary Beer Regulator, 4P4P, Mounted on 8 1/2" x 21" Panel, w/4 Beer Y's, 5/16" Barb Inlet, 5/16" Barb Shut-offs, 60lb Gauges	1
T1694STWMK-01	Secondary Beer Regulator, 4P4P, Mounted on 8 1/2" x 21" Panel, w/4 Beer Y's, Tubing, 5/16" Barb Inlet, 5/16" Barb Shutoffs, 60lb Gauges	1
T1695STWMK	Secondary Beer Regulator, 5P5P, Mounted on 8 1/2" x 21" Panel, w/5 Beer Y's, 5/16" Barb Inlet, 5/16" Barb Shut-offs, 60lb Gauges	1

#### **CONTACT US FOR MORE OPTIONS**




# 20 AIR DISTRIBUTORS



## AIR DISTRIBUTORS

#### **AIR DISTRIBUTORS (ANODIZED ALUMINUM)**

MODEL #	DESCRIPTION	PK
1741	1-Way Horizontal Manifold w/o Safety, 3/8" Barb Inlet, 5/16" Barb Shut-off	10
1742	2-Way Horizontal Manifold w/o Safety, 3/8" Inlet, (2) 5/16" Barb Shut-offs	10
1742C	2-Way Manifold w/o Safety, 3/8" Inlet, (2) 5/16" Barb Shut-offs w/Checks	10
17428	2-Way Manifold with Manual Safety, 3/8" Barb Inlet, (2) 5/16" Barb Shut-offs	10
1743	3-Way Horizontal Manifold w/o Safety, 3/8" Barb Inlet, (3) 5/16" Barb Shut-offs	10
1743-C	3-Way Manifold w/o Safety, 3/8" Barb Inlet, (3) 5/16" Barb Shut-offs w/Checks	10
1743S	3-Way Manifold with Manual Safety, 3/8" Barb Inlet, (3) 5/16" Barb Shut-offs	10
1744	4-Way Manifold w/o Safety, 3/8" Barb Inlet, (4) 5/16" Barb Shut-offs	8
1744-C	4-Way Manifold w/o Safety, 3/8" Barb Inlet, (4) 5/16" Barb Shut-offs w/Checks	8



1744



**1744S** 

## 22 TUBING & TRUNK LINE





## TUBING & TRUNK LINE 23



#### **BEVERAGE AND GAS TUBING SERIES 200 THERMOPLASTIC VINYL HOSE**

#### Thermoplastic Vinyl Hose

Bevlex PVC Tubing is used for draft beer transfer and bag-in-box soft drink applications. NSF-51 Listed. Special dual durometer construction

combines a low extraction inner contact surface with a flexible outer layer for excellent kink resistance and taste protection properties.

MODEL #	DESCRIPTION	PK
547B-100	Vinyl Beverage/Gas Tubing, 3/16" ID x 7/16" OD, Black, 100' Roll (Uses Clamp Size 13.3)	1
547C-500	Vinyl Beverage/Gas Tubing, 3/16" ID x 7/16" OD, Clear, 500' Roll (Uses Clamp Size 13.3)	1
547C-100	Vinyl Beverage/Gas Tubing, 3/16" ID x 7/16" OD, Clear, 100' Roll (Uses Clamp Size 13.3)	1
548C-100	Vinyl Beverage/Gas Tubing, 1/4" ID x 1/2" OD, Clear, 100' Roll (Uses Clamp Size 14.5)	1
548C-100	Vinyl Beverage/Gas Tubing, 1/4" ID x 1/2" OD, Clear, 100' Roll (Uses Clamp Size 14.5)	1
549C-500	Vinyl Beverage/GasTubing, 5/16" ID x 9/16" OD, Clear, 500' Roll (Uses Clamp Size 15.7 or 17.0)	1
553R-100	Vinyl Beverage/Gas Tubing, 5/16" ID x 9/16" OD, Red, 100' Roll (Uses Clamp Size 15.7 or 17.0)	1
553R-500	Vinyl Beverage/Gas Tubing, 5/16" ID x 9/16" OD, Red, 500' Roll (Uses Clamp Size 15.7 or 17.0)	1
550B-100	Vinyl Beverage/Gas Tubing, 3/8" ID x 5/8" OD, Black, 100' Roll (Uses Clamp Size 18.5)	1
550C-100	Vinyl Beverage/Gas Tubing, 3/8" ID x 5/8" OD, Clear, 100' Roll (Uses Clamp Size 18.5)	1
550C-500	Vinyl Beverage/Gas Tubing, 3/8" ID x 5/8" OD, Clear, 500' Roll (Uses Clamp Size 18.5)	1
551C-100	Vinyl Beverage/Gas Tubing, 1/2" ID x 3/4" OD, Clear, 100' Roll (Uses Clamp Size 21.0)	1



Blue-tinted Crystal Clear PVC **Construction Braided Vinyl Tubing** 

Food-grade materials — CLEARBRAID® hose is NSF-51 and NSF-61 listed. Glass smooth interior — stays clean and reduces pressure loss.

Spiraled polyester yarn reinforcement with multiple longitudinal polyester yarn provides pressure performance and kink-resistance while reducing elongation under pressure, orange tracer yarn provides easy identification.

	MODEL #	DESCRIPTION	PK
0	548WD-100	Braided Vinyl Tubing, 1/4" ID x .438" OD, Clear, 100' Roll (Uses Clamp Size 13.3)	1
	549WD-100	Braided Vinyl Tubing, 5/16" ID x .531" OD, Clear, 100' Roll (Uses Clamp Size 15.7)	1
	550WD-100	Braided Vinyl Tubing, 3/8" ID x .594" OD, Clear, 100' Roll (Uses Clamp Size 17.0)	1





## 24 TUBING & TRUNK LINE (CONT.)

#### **SERIES 235 NON-BRAIDED BARRIER TUBING**

Non-Braided Barrier Tubing

Bev-Seal Ultra® Series 235 Tubing.

combined with flushability in a coextruded tube. NSF-51 and NSF-61 listed.

Unsurpassed oxygen and flavor protection

MODEL #	DESCRIPTION	PK
548BT-500	Non-Braided Barrier Tubing, 0.265" ID x .375" OD, 500' Roll (Uses Clamp Size 10.5)	1
549BT-500	Non-Braided Barrier Tubing, 0.320" ID x .437" OD, 500' Roll (Uses Clamp Size 13.3)	1
550BT-500	Non-Braided Barrier Tubing, 0.380" ID x .500" OD, 500' Roll (Uses Clamp Size 14.5)	1

### SERIES 971/973 INSULATES BARRIER TUBING BUNDLES Insulated Barrier Tubing Bundles further enhances the insu

Non-cabled and cabled insulated bundles are comprised of flushable Bev-Seal Ultra® tubes each color coded and individually

numbered, and black-colored coolant tubes strategically placed and designed to provide optimum cooling. A tear-resistant aluminized film wrap over the group of tubes

further enhances the insulating properties of the 3/4" thick tubular foam sleeve. A black extruded jacket with slip agent to minimize friction is branded with product identification, NSF listing marks, and footage counter marks. Other jacket colors available (some limitations may apply).

MODEL #	DESCRIPTION	PK
CDI432-250	Insulated Barrier Tubing, 4 - 3/8" x .500, 3" OD, 250' Reel (Uses Clamp Size 14.5)	1
CDI632-250	Insulated Barrier Tubing, 6 - 3/8" x .500, 3.4" OD, 250' Reel (Uses Clamp Size 14.5)	1
CDI832-250	Insulated Barrier Tubing, 8 - 3/8" x .500, 3.5" OD, 250' Reel (Uses Clamp Size 14.5)	1
CDI1034-250	Insulated Barrier Tubing, 10 - 3/8" x .500, 3.8" OD, 250' Reel (Uses Clamp Size 14.5)	1
CDI1234-250	Insulated Barrier Tubing, 12 - 3/8" x .500, 4" OD, 250' Reel (Uses Clamp Size 14.5)	1

#### **TUBING CLAMPS**

MODEL #	DESCRIPTION	PK
36-0105-00	Stepless Oetiker Clamp, Size 10.5 for 3/8" OD Tubing	100/box
36-0123-00	Stepless Oetiker Clamp, Size 12.3 for 7/16" OD Tubing	100/box
36-0133-00	Stepless Oetiker Clamp, Size 13.3 for 7/16" OD Tubing	100/box
36-0145-00	Stepless Oetiker Clamp, Size 14.5 for 1/2" OD Tubing	100/box
36-0157-00	Stepless Oetiker Clamp, Size 15.7 for 9/16" OD Tubing	100/box
36-0162-00	Stepless Oetiker Clamp, Size 16.2 for 7/16" OD Tubing	100/box
36-0170-00	Stepless Oetiker Clamp, Size 17.0 for 9/16" OD Tubing	100/box
36-0185-00	Stepless Oetiker Clamo, Size 18.5 for 5/8" OD Tubing	100/box
36-0210-00	Stepless Oetiker Clamp, Size 21.0 for 3/4" OD Tubing	100/box







36-0123-00



## SPLICERS & TAILPIECES



## 26 SPLICERS & TAILPIECES



1331



MODEL #	DESCRIPTION	PK
1331	Pocket Sized, Beverage Hose Cutter	1
525	Wing Nut with Beer Threads	10
526A	Shank Tailpiece for 3/16" ID Hose	10
526AS	Shank Tailpiece for 3/16" ID Hose, Stainless Steel	10
526B	Shank Tailpiece for 1/4" ID Hose	10
526BS	Shank Tailpiece for 1/4" ID Hose, Stainless Steel	10
526E	Shank Tailpiece for 5/16" ID Hose	10
526ES	Shank Tailpiece for 5/16" ID Hose, Stainless Steel	10
526C	Shank Tailpiece for 3/8" ID Hose	10
526D	Shank Tailpiece for 1/2" ID Hose	10



526A



526C



526E



526B



526D



**525** 

## SPLICERS & TAILPIECES

MODEL #	DESCRIPTION	PK
526AB-SS	Hose Splicer, 1/4" x 3/16" (for 1/4" and 3/16" ID Hose), Stainless Steel	10
526A2-SS	Hose Splicer, 3/16" x 3/16" (for 3/16" and 3/16" ID Hose), Stainless Steel	10
526AE-SS	Hose Splicer, 3/16" X 5/16" (for 3/16" and 5/16" ID Hose), Stainless Steel	10
526AC-SS	Hose Splicer, 3/16" x 3/8" (for 3/16" and 3/8" ID Hose), Stainless Steel	10
526B2-SS	Hose Splicer, 1/4" X 1/4" (for 1/4" ID Hose), Stainless Steel	10
526BE-SS	Hose Splicer, 1/4" X 5/16" (for 1/4" and 5/16" ID Hose), Stainless Steel	10
526E2-SS	Hose Splicer, 5/16" X 5/16" (for 5/16" ID Hose), Stainless Steel	10
526CE-SS	Hose Splicer 5/16" X 3/8" (for 5/16" and 3/8" ID Hose), Stainless Steel	10
526C2-SS	Hose Splicer, 3/8" X 3/8" (for 3/8" ID Hose), Stainless Steel	10
80228	Hex Nut, 1" (Beer Thread, 29/32-14)	10
80228SS	Hex Nut, 1" (Beer Thread, 29/32-14), Stainless Steel	10



**526AB-SS** 



526A2-SS



**526AC-SS** 



526B2-SS



**526BE-SS** 



80228



526E2-SS



526C2-SS



## SHANKS

\* Full Assemblies Includes Shank, Flange, Sleeve, Locking Ring, Coupling Nut & Locking Nut.

### FULL ASSEMBLIES WITH BARBS – LISTED IN ORDER OF SHANK LENGTH

MODEL#	DESCRIPTION	PK
D4N-3A	Draft Tower Shank Assembly, 2 1/4" Long, 1/4" Counterbore, for 2 1/2" Diameter Tower	5
D4N-3-3A	Draft Tower Shank Assembly, 2 1/4" Long, 1/4" Counterbore, for 3" Diameter Tower	5
4333NA	Beer Shank Assembly, 3" Length, 1/4" Bore, 5/16" Barb, Plastic Flange	5
4333NAF	Beer Shank Assembly, 3" Length, 1/4" Bore, 5/16" Barb, Stainless Flange	1
4334NA-3	Beer Shank Assembly, 4 1/8" Length, 1/4 Counterbore, 1/4" Barb, Plastic Flange	1
4334NA	Beer Shank Assembly, 4 1/8" Length, 1/4" Bore, 5/16" Barb, Plastic Flange	1
4334NAF	Beer Shank Assembly, 4 1/8" Length, 1/4" Bore, 5/16" Barb, Stainless Flange	10
4334NA-3	Beer Shank Assembly, 4 1/8" Length, 1/4 Counterbore, 1/4" Barb, Plastic Flange	1
4336NA	Beer Shank, 5 1/8" Length, 1/4" Bore, 5/16" Barb, Plastic Flange	1
4336NAF	Beer Shank, 5 1/8" Length, 1/4" Bore, 5/16" Barb, Stainless Flange	1
4336NA-3	Beer Shank Assembly, 5 1/8" Length, 1/4" Counterbore, 1/4" Barb, Plastic	1

#### **SHANK PARTS**

Flange

MODEL #	DESCRIPTION	PK
610B	Flanged Lock Nut for Beer Shanks, 1-3/16" Hex, 29/32-14 Thread	10
4328	Faucet Shank Locking Ring	10
4330	Faucet Shank Barrel Sleeve	10
4332	Faucet Shank Coupling Nut, Chrome Plate, 1 1/8 - 18	10
4346F	Shank Flange, Stainless Steel	5
4346P	Shank Flange, Black Plastic	5

D4N-3A 610B

D4N-3-3A 4328

4333NA 4330

4334NA 4332



4346F 4336NA



4346P

### 30

## **SHANKS (CONT.)**

#### FULL ASSEMBLIES WITHOUT BARBS - LISTED IN ORDER OF SHANK LENGTH

\* Tailpieces Sold Seperately

MODEL #	DESCRIPTION	PK
4331A	Beer Shank Assembly, 2" Length, 1/4" Bore, Plastic Flange, No Tailpiece	10
4333A	Beer Shank Assembly, 3" Length, 1/4" Bore, Plastic Flange, No Tailpiece	10
4333AF	Beer Shank Assembly, 3" Length, 1/4" Bore, Stainless Flange, No Tailpiece	10
4334A	Beer Shank Assembly, 4 1/8" Length, 1/4" Bore, Plastic Flange, No Tailpiece	10
4334AF	Beer Shank Assembly, 4 1/8" Length, 1/4" Bore, Stainless Flange, No Tailpiece	10
4336A	Beer Shank Assembly, 5 1/8" Length, 1/4" Bore, Plastic Flange, No Tailpiece	10
4336AF	Beer Shank Assembly, 5 1/8" Length, 1/4" Bore, Stainless Flange, No Tailpiece	10
4337A	Beer Shank Assembly, 6" Length, 1/4" Bore, Plastic Flange, No Tailpiece	10
4337AF	Beer Shank Assembly, 6" Length, 1/4" Bore, Stainless Flange, No Tailpiece	10
4338A	Beer Shank Assembly, 8" Length, 1/4" Bore, Plastic Flange, No Tailpiece	10
4338AF	Beer Shank Assembly, 8" Length, 1/4" Bore, Stainless Flange, No Tailpiece	10



4331A



4333A



4334A



4336A



4337A

#### SHANKS WITH BARBS - LISTED IN ORDER OF SHANK LENGTH

\* Shanks Only (Flanges, Sleeves, Rings & Nuts NOT INCLUDED)

MODEL #	DESCRIPTION	PK
4333N	Beer Shank, 3" Length, 1/4" Bore, 5/16" Barb, No Fittings	10
4334N	Beer Shank Assembly, 4 1/8" Length, 1/4" Bore, 5/16" Barb, Plastic Flange	10
4336N	Beer Shank, 5 1/8" Length, 1/4" Bore, 5/16" Barb, No Fittings	10



4333N

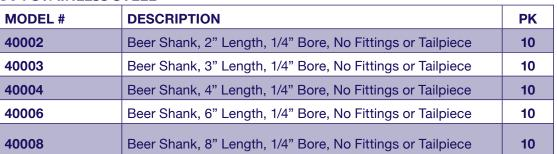


4336N



## SHANKS (CONT.) 31

### SHANKS WITHOUT BARBS - LISTED IN ORDER OF SHANK LENGTH **304 STAINLESS STEEL**





40004

### SHANKS WITHOUT BARBS - LISTED IN ORDER OF SHANK LENGTH **CHROME PLATED "ECONOMY SHANKS"**





4331



4333



4336



4337

## 32

## SHANKS (CONT.)

### FULL ASSEMBLIES WITH BARBS – LISTED IN ORDER OF SHANK LENGTH 304 STAINLESS STEEL

MODEL #	DESCRIPTION	PK
40002A	Beer Shank Assembly, 2" Length, 1/4" Bore, Plastic Flange, No Tailpiece	10
40002AF	Beer Shank Assembly, 2" Length, 1/4" Bore, Stainless Flange, No Tailpiece	10
40003A	Beer Shank Assembly, 3" Length, 1/4" Bore, Plastic Flange, No Tailpiece	10
40003AF	Beer Shank Assembly, 3" Length, 1/4" Bore, Stainless Flange, No Tailpiece	10
40004A	Beer Shank Assembly, 4" Length, 1/4" Bore, Plastic Flange, No Tailpiece	10
40004AF	Beer Shank Assembly, 4" Length, 1/4" Bore, Stainless Flange, No Tailpiece	10
40006A	Beer Shank Assembly, 6" Length, 1/4" Bore, Plastic Flange, No Tailpiece	10
40006AF	Beer Shank Assembly, 6" Length, 1/4" Bore, Stainless Flange, No Tailpiece	10
40008A	Beer Shank Assembly, 8" Length, 1/4" Bore, Plastic Flange, No Tailpiece	10
40008AF	Beer Shank Assembly, 8" Length, 1/4" Bore, Stainless Flange, No Tailpiece	10





40006A

40006AF



<sup>\*</sup> Full Assemblies Includes Shank, Flange, Sleeve, Locking Ring, Coupling Nut & Locking Nut.



## 34 KEG COUPLERS



CH5000



CH5200G-SS



CH5000-45



**CH5300U** 



**CH5004SS** 



CH5400A-SS



CH5001



FT44T



CH5002



**FT86** 



CH5003



FT86SSP



FT86P

MODEL #	DESCRIPTION		
CH5000	Keg Coupler, Sankey "D" Probe, Blue Lever Handle		
CH5000-45	Keg Coupler, Sankey "D" Probe, White Lever Handle	24	
CH5000-45L	Keg Coupler, Sankey "D" Probe, White Lever Handle, w/Locking Leg	24	
CH5004SS	Keg Coupler, Sankey "D" Probe, S/S Probe, Blue Lever Handle	24	
CH5100SS-304	Keg Coupler, Sankey "S" Probe (Euro), 304 S/S Probe, Black Lever Handle	24	
CH5001	Keg Coupler, Sankey "D" Probe, Red Lever Handle	24	
CH5002	Keg Coupler, Sankey "D" Probe, Black Lever Handle	24	
CH5003	Keg Coupler, Sankey "D" Probe, Gold Lever Handle	24	
CH5006	Keg Coupler, Sankey "D" Probe, Green Handle	24	
CH5100SS-304	Keg Coupler, Sankey "S" Probe (Euro), 304 S/S Probe, Black Lever Handle		
CH5200G-SS	Keg Coupler, Type G ("Grundy"/"Trilobe"), S/S Probe, S/S Body, Black Lever Handle		
CH5300U	Keg Goupler, Type U ("Guinness"), S/S Probe, Black Lever Handle	6	
CH5400A-SS	Keg Coulper, Type A ("German Slider"), S/S Probe, S/S Body, Black Lever Handle	6	
FT44T	Low Profile Sankey "D" Keg Coupler, Black Wing Handle	24	
FT86	Keg Coupler, Sankey "D" Probe, Metal Wing Handle ("Fast Tap")	24	
FT86P	Keg Coupler, Sankey "D" Probe, Plastic Wing Handle ("Fast Tap")	24	
FT86SSP	Metal Wing Handle ("Fast Tap") Keg Coupler, 304 Stainless Sankey "D" Probe, for Beer, Wine, and Cide	24	
FT90	Metal Wing Handle ("Fast Tap") Keg Coupler, Sankey "S" Probe (Euro)	24	
FT90P	Plastic Wing Handle ("Fast Tap") Keg Coupler, Sankey "S" Probe (Euro)	24	

REFER TO PAGE 70-71



## KEG COUPLER PARTS 35

MODEL #	DESCRIPTION	PK	
24253A	Bottom Body Seal for Couplers & Party Pumps		
440-1903	O-Ring Seal for Bronco Pump and Coupler PRV Valves ("Beer Seal")		
759	Coupling Washer for use with 80228 and 525 ("Beer Washer")		
80218-01	Keg Coupler Handle Assembly, Blue		
80218-02	Keg Coupler Handle Assembly, Black		
80218- 02AB	Keg Coupler Handle Assembly, Gold		
80218-03	Keg Coupler Handle Assembly, Red	1	
80218-04	Keg Coupler Handle Assembly, White	1	
80237-02	Keg Coupler Handle Assembly, Black, for Type A, G, and U Couplers	1	
80219	Ball Retainer, Sankey Coupler (Probe)	10	
44-25116-3	Coupler Ball Retainer, U,G,A Couplers, DSI		
80220	Ball, Sankey Coupler (Probe)		
44-25117-4	Coupler Ball, U,G,A Couplers, DSI		
80221	Concave Check Valve, Gray		
80225	Coupler Hinge Pin		
80227	Coupler Hose Nipple, 3/8" Barb (for use w/ 80221)	10	
80227SS	Coupler Hose Nipple, 3/8" Barb (for use with 80221), Stainless Steel	10	
80228	Hex Nut, 1" (Beer Thread, 29/32-14)		
80228SS	Hex Nut, 1" (Beer Thread, 29/32-14), Stainless Steel		
80231	Probe O-Ring for Sankey D and Sankey S Couplers		
FT85-8A	Metal Wing Handle Assembly for FT86 and FT90 Couplers		
FT85-8PA	Plastic Wing Handle Assembly for FT86 and FT90 Couplers	1	



24253A



44-25117-4



440-1903



80221





80225



80218-01



80227



80218-02



80228



80218-02AB



80231



80218-04



FT85-8A



80219



FT85-8PA



80220



taprite.com 800-779-8488

## 36 COUPLER REFERENCE CHART











COUPLER TYPE	Sankey "D"	"S"	"A"	"G"	"U"
TAPRITE PART NO. (HANDLE COLOR, OTHER INFO)	CH5000 (blue) CH5000-45 (white) CH5000-45L (white,locking leg) CH5000SS (gray,s/s probe) CH5001 (red) CH5001SS (red,s/s probe,1/4barb) CH5002 (black) CH5003 (gold) CH5004SS-304 (blue,s/s probe)	CH5100-SS-304 (black) CH5100BL (blue) CH5100L (black,locking leg)	CH5400A-SS (black)	CH5200G-SS (black)	<b>CH5300U</b> (black)
Beer Brands	Abita Anheuser-Busch InBev Bass Boston Boulevard New Belgium SAB Miller Coors Shiner Sierra Nevada Majority of US breweries, unless noted	Amstel Becks Belle-Vue De Koninck Erdinger Heineken John Courage Lindeman Lion Nathan Marstons Moretti Murphys Pilsner Urquell Piraat Saint Pauli Girl Scottish & Newcastle Stella Artois Tetleys	Ayinger Bitburger Fischer Franziskaner Hacker-Pschorr Hoegaarden Isenbeck Lowenbrau Paulaner Spaten Starpramen Victoria Warsteiner Weihenstephan	Anchor Boddingtons Fullers Grolsch Old Speckled Hen Tennents Watneys	Guinness Harp Smithwicks

\*For detailed product descriptions of Taprite Couplers, please refer to page 70-71





# 38 PARTY PUMPS

MODEL #	DESCRIPTION	PK
43-0142-00	Universal Picnic Tap with 4" Cylinder Pump, for use with any Existing Keg Coupler (Coupler Not Included)	12
43-0143-00	Universal Picnic Tap with 8" Cylinder Pump, for use with any Existing Keg Coupler (Coupler Not Included	12
4097Q	Super Pump with Hose and Faucet, Sankey "D" Probe	24
PP501	Pony Pump Picnic Tap	24
PP601	Bronco Pump with Hose and Faucet, Sankey D Probe, Black Body	24
PP601-4	Bronco Pump Multi-Tap, 4 Faucets, Sankey D Probe, Black Body	12
PP602	Bronco Pump with Hose and Faucet, Sankey S Euro Probe, Black Body	24
PP602-4	Bronco Pump Multi-Tap, 4 Faucets, Sankey S Euro Probe, Black Body	12
FT37	Picnic Tap for Cylinder Pumps, Sankey "D" Probe (Pump Not Included)	12
FT37PF	Picnic Tap with 8" Cylinder Pump, Plastic Wing Handle, Sankey "D" Probe	12

#### **CONTINUE TO NEXT PAGE**









43-0142-00

PP601-4





**FT37** 

4097Q





**PP501** 

FT37PF





**PP601** 

FT37PF-4



## PARTY PUMPS 39

FT37MPF



FT50PFS



**FT50** 



FT50PF-4



FT50PF



580N



580N-4

#### **CONTINUED**

MODEL #	DESCRIPTION	PK
FT37PF-4	Picnic Tap with 4" Cylinder Pump, Plastic Wing Handle, Sankey "D" Probe	12
FT37MPF	Picnic Tap with 8" Cylinder Pump, Metal Wing Handle, Sankey "D" Probe	12
FT50	Picnic Tap for use with Cylinder Pumps, Sankey "D" Probe, Black Lever Handle (Pump Not Included)	12
FT50E	Picnic Tap for use with Cylinder Pumps, Sankey "S" Probe, Black Lever Handle (Pump Not Included)	12
FT50PF	Picnic Tap with 8" Cylinder Pump, Sankey "D" Probe, Blue Lever Handle	12
FT50PFS	Picnic Tap with Manual PRV, 8" Cylinder Pump, Sankey "D" Probe, Blue Lever Handle	12
FT50PF-4	Picnic Tap with 4" Cylinder Pump, Sankey "D" Probe, Blue Lever Handle	12
FT50PFS-4	Picnic Tap with Manual PRV, 4" Cylinder Pump, Sankey "D" Probe, Blue Lever Handle	12
FT50PFE	Picnic Tap with 8" Cylinder Pump, Sankey "S" Probe, Black Lever Handle	12
FT50PFES	Picnic Tap with Manual PRV, 8" Cylinder Pump, Sankey "S" Probe, Black Lever Handle	12
FT50PFE-4	Picnic Tap with 4" Cylinder Pump, Sankey "S" Probe, Black Lever Handle	12
FT50PFES-4	Picnic Tap with Manual PRV, 4" Cylinder Pump, Sankey "S" Probe, Black Lever Handle	12
580N	Cylinder Pump for FT Series Picnic Pumps, 8", with Check Valve Tip	12
580N-4	Cylinder Pump for FT Series Picnic Pumps, 4", with Check Valve Tip	12

# 40 PARTY PUMP REPAIR KITS

MODEL #	DESCRIPTION	PK
24222	Locking Ring for Bronco & Pony Pumps	5
24253A	Bottom Body Seal for Couplers & Party Pumps	10
5436-100	Duckbill Check Valve for Bronco, Pony, and Super Pumps	10
70230-01	Bronco Pump Body Assembly with Piston, Seals, and Safety	1
70502	Plastic Faucet for Picnic Pumps	10
70503	Plastic Faucet & Hose Assembly for Picnic Pumps	5
70534	Piston O-Ring for Bronco & Pony Pumps	10
752	Thomas Vent (Check Valve) for Cylinder Pumps	10
440-1903	O-Ring Seal for Bronco Pump and Coupler PRV Valves ("Beer Seal")	10
CC401L	Cleaning Cup for Bronco Pumps	1







24222



70534



24253A



**752** 



5436-100



70230-01



70502



440-1903



CC401L



# 42 TOWERS & PARTS





**D4743DTSS** 





**D4743TSS** 

**D4743TTSS** 

Call us for custom quotes.

COLUMN TOWERS	COL	.UMN	<b>TOWERS</b>	
---------------	-----	------	---------------	--

MODEL #	DESCRIPTION	PK
D4740SS	Draft Tower, 2 1/2" Diameter, S/S Column, 1 Faucet w/Stainless Lever Faucet	1
D4740KSS	Draft Tower, 2 1/2" Diameter, S/S Column, 1 Faucet w/Brass Lever	1
D4740WT-12	Single Faucet Wine Tower, 2 1/2" Diameter, Stainless Steel Column, 304 Faucet and Shank, Barrier Tubing w/304 Tailpiece	1
D4743TSS	Draft Tower, 3" Diameter, S/S Column, 1 Faucet w/Stainless Lever	1
D4743TKSS	Draft Tower, 3" Diameter, S/S Column, 1 Faucet w/Brass Lever	1
D4743DTSS	Draft Tower, 3" Diameter, S/S Column, 2 Faucets w/Stainless Levers	1
D4743DTKSS	Draft Tower, 3" Diameter, S/S Column, 2 Faucets w/Brass Levers	1
D4743DWT-14	Double Faucet Wine Tower, 3" Diameter, Stainless Steel Column, 304 Faucet and Shank, Barrier Tubing w/304 Tailpiece	1
D4743TTSS	Draft Tower, 3" Diameter, S/S Column, 3 Faucets w/Stainless Levers	1
D4743TTKSS	Draft Tower, 3" Diameter, S/S Column, 3 Faucets w/Brass Levers	1
D4743TWT-14	Triple Faucet Wine Tower, 3" Diameter, Stainless Steel Column, 304 Faucets and Shanks, Barrier Tubing w/304 Tailpieces	1
D4743DTKSS-03	Double Faucet Stout Beer Tower, 3" Diameter, Stainless Steel Column, 304 Stainless Steel Stout Faucets	1
D4743TKSS-03	Single Faucet Tower, 3" Diameter, Stainless Steel Column, with Brass Lever Faucet	1
D4743WT-14	Single Faucet Wine Tower, 3" Diameter, Stainless Steel Column, 304 Faucet and Shank, Barrier Tubing w/304 Tailpiece	1

### TOWERS & PARTS

### T-TOWERS WITH SINGLE, 3" PEDESTALS

MODEL #	DESCRIPTION	PK
TT3SS	3 Product T-Tower, Air Cooled, Polished Stainless, with Chrome Plated Faucets	1
TT4SS	4 Product T-Tower, Air Cooled, Polished Stainless, with Chrome Plated Faucets	1
TT4CR-G	4 Product T-Tower, Glycol Ready, Polished Stainless, with Chrome Plated Faucets	1
TT5SS	5 Product T-Tower, Air Cooled, Polished Stainless, with Chrome Plated Faucets	1
TT6SS	6 Product T-Tower, Air Cooled, Polished Stainless, with Chrome Plated Faucets	1
TT6CR-G	6 Product T-Tower, Glycol Ready, Polished Stainless, with Chrome Plated Faucets	1
TT8CR-G	8 Product T-Tower, Glycol Ready, Polished Stainless, with Chrome Plated Faucets	1
TT8SS	8 Product T-Tower, Air Cooled, Polished Stainless, with Chrome Plated Faucets	1



TT3SS









**STAP**RITE

TT8CR-G

### 44 TOWERS & PARTS (CONT.)



4301



4332



**D12-2PA** 



D12-3PA



**D16** 





MODEL #	DESCRIPTION	PK
4301	Faucet Lever Knob, Black Plastic	10
4332	Faucet Shank Coupling Nut, Chrome Plate, 1 1/8 - 18	10
D12-2PA	Draft Tower Cap Assembly for 2 1/2" Diameter Towers, Chrome Plated	1
D12-3PA	Draft Tower Cap Assembly for 3" Diameter Towers, Chrome Plated	1
D15-2PSS	Bottom Flange Cover for 2 1/2" Diameter Draft Tower, Stainless Steel	1
D16	Draft Tower Column Gasket for 2 1/2" Diameter Draft Tower	1
D16-3	Draft Tower Column Gasket for 3" Diameter Draft Tower	1
D6M-3LP	Faucet Flange for 3" Diameter Draft Tower	1
D6PL	Faucet Flange for 2 1/2" Diameter Draft Tower	1

**CONTINUE** 



D<sub>6</sub>PL



D6M-3LP



**D15-2PSS** 

Call us for custom quotes.



### DRAFT ARM AND TOWER REPAIR PARTS & ACCESSORIES (CONT.)

#### **CONTINUED**

MODEL #	DESCRIPTION	PK
D4N-3M	Draft Tower Shank , 2 1/4" Long, 1/4" Counterbore, for 2 1/2" and 3" Diameter Tower, Collar and Nuts not Included	5
D4N-3A	Draft Tower Shank Assembly, 2 1/4" Long, 1/4" Counterbore, for 2 1/2" Diameter Tower	5
D4N-3-3A	Draft Tower Shank Assembly, 2 1/4" Long, 1/4" Counterbore, for 3" Diameter Tower	5
D7P	Faucet Column Spacer for Draft Towers (Inner Spacer)	1
D8	Lock Nut, 1 1/16 Hex, with Beer Threads, for Draft Towers	10
D4743ADD-1	"Add-A-Tap" 3" Diameter Draft Tower Adaptor, 1 Product Addition	1



D4743ADD-1



D4743ADD-2



**D8** 



D7P



**D4N-3M** 



**D4N-3A** 



D4N-3-3A

Call us for custom quotes.



# 46 BEER FAUCETS



## BEER FAUCETS





4301 70103-05



70102-01 70103-05-304



70102-02 70104



70103-04



BF3000

MODEL #	DESCRIPTION	PK
BF1001	Beer Faucet, Chrome Plated with Brass Lever	24
BF1001SC	Beer Faucet, Chrome Plated with Brass Lever, Self-Closing	24
BF1002	Beer Faucet, Chrome Plated with Stainless Lever	24
BF1001SC	Beer Faucet, Chrome Plated with Brass Lever, Self-Closing	24
BF1002SC-SS	Beer Faucet, Stainless Steel with Stainless Lever, 304 Body with 303 Shaft, Self-Closing	24
BF1002SS	Beer Faucet, Stainless Steel Faucet with Stainless Steel Lever, 304 Body with 303 Shaft	24
BF1002SS-304	Beer, Wine, and Cider Faucet, Stainless Steel Body with Stainless Lever, All 304	24
BF1003	Beer Faucet, Brass with Gold (PVD) Finish and Brass Lever	24
BF1004	Beer Faucet, Brass with Gold (PVD) Finish and Stainless Lever	24
SF2003	Stout Faucet, 304 Stainless Steel, Polished Finish	6
SF2004	Stout Faucet, 304 Stainless Steel, Gold (PVD) Finish	6
BF3000	Beer Faucet with Flow Control Compensator, 304 Stainless Steel, with Shank	1
BF3000		_

MODEL #	DESCRIPTION	PK
4301	Faucet Lever Knob, Black Plastic	10
70102-01	Faucet Lever, Brass	10
70102-02	Faucet Lever, Stainless Steel	10
70103-04	Faucet Shaft Assembly with Seat, Chrome Plated Brass	10
70103-05	Faucet Shaft Assembly with Seat, 303 Stainless	10
70103-05-304	Faucet Shaft Assembly with Seat, 304 Stainless	10
70104	Faucet Ball Washer	10

# 48 FAUCET PARTS

MODEL #	DESCRIPTION	PK
70105	Faucet Lever Collar, Chrome	10
70107	Faucet Body Gasket	10
70108	Faucet Friction Washer	10
70109	Faucet Shaft Nut, Nickle Plated Brass	10
70110	Faucet Shaft Valve Seat	10
70166-01	Faucet Bonnet, Chrome Plated Brass	10
BF1000SC- Kit	Faucet Retrofit Kit - Convert Standard Faucet to Self-Closing	1
SF2000-13	Stout Faucet Nozzle O-Ring	1
SF2000-14	Stout Faucet Jet Disc, Stainless Steel	1
SF2000-15	Stout Faucet Regulation Cone, Plastic	1
SF2000-16	Stout Faucet Leak Out Pipe, Stainless Steel	1
SF2000-2	Stout Faucet Lever Screw, Stainless Steel	1
SF2000-3	Stout Faucet Sliding Cap, Plastic	1
SF2000-4	Sout Faucet Screw Cap O-Ring	1
SF2000-9	Stout Faucet Upper Piston O-Ring	1
SF2000-1	Stout Faucet Lever, Chrome Plated Brass	1



70105



70107



70108



70166-01



BF1000SC-Kit



#### For Ale & Lager type beers, the pouring process is:


Start with a glass clean of any residue, including soap film.



- 1. Place the glass at a 45° angle, one inch below the faucet. Do not let the glass touch the faucet. Open the faucet completely in one, swift motion.
- 2. After the glass has reached ½ full, gradually bring the glass to an upright position.
- 3. Let the remaining beer pour straight down the middle. This ensures proper release of CO2 by producing a ¾" to 1" foam head.
- 4. Close the faucet completely and quickly.

#### For Stout type of beers, the pouring process is:

Start with a glass clean of any residue, including soap film.



- 1. Place the glass at a 45° angle, one inch below the faucet. Do not let the glass touch the faucet. Open the faucet completely in one, swift motion.
- 2. Once the glass is ¾ full, close the faucet completely in one, quick motion.
- 3. Place the glass on the bar counter and allow the surging beer to settle.
- 4. Once the surge has settled, fill the glass to the brim, pouring straight down the middle of the glass. Close the faucet completely in one, swift motion.



# 50 KEGERATOR CONVERSION KITS



## KEGERATOR CONVERSION KITS

MODEL #	DESCRIPTION	PK
43-0110-00	Kegerator to homebrew conversion kit	1
43-0121-00	Wine Dispense Kit with 2.5" Stainless Tower, 304 Faucet and Shank, Wine Tubing, SS Coupler, 742N Regulator (Dual Gauge, $N_2$ ), $N_2$ Tank	1
43-0123-00	Single to Double Draft Tower Conversion Kit with 3" Stainless Tower, Faucets, Couplers, Hoses, Tee, and Wrench	1
43-0124-00	Single to Triple Draft Tower Conversion Kit with 3" Stainless Tower, Faucets, Couplers, Hoses, Tee, and Wrench	1
43-0125-00	Kegerator Stout Conversion Kit with 742HPN Regulator (Dual Gauge, N <sub>2</sub> ), CH5300U (Guinness) Coupler, Stainless Stout Faucet, Gas Hose, and Wrench	1
43-0126-00	"Add-A-Tap" Kit, 1 Tap Addition with Faucet, Tubing, Coupler, and Tee	1
43-0127-00	"Add-A-Tap" Kit, 2 Tap Addition with Fauctes, Tubing, Couplers, and Tee	1
43-0128-00	Jockey Box Kit, 1 Tap, with T742 Regulator (Dual Gauge), Coupler, and Hoses	1
43-0129-00	Jockey Box Kit, 2 Taps, with T742-2 Regulator (Dual Gauge, 1P2P), Coupler, and Hoses	1
43-0130-00	"Fridge Door" Dispense Kit with T742 Regulator (Dual Gauge), Coupler, Shank, Faucet, and Tubing	1
43-0131-00	"Fridge Door" Stout Dispense Kit with 742N Regulator (Dual Gauge, N <sub>2</sub> ), Shank, Faucet, and Tubing	1
43-0132-00	Kegerator Dispense Kit with 2.5" Stainless Tower, 1 Tap, T742 Regulator (Dual Gauge), Coupler, and Tubing	1
43-0133-00	Kegerator Dispense Kit with 3" Stainless Tower, 2 Taps, T742-2 Regulator (Dual gauge, 1P2P), Couplers, and Tubing	1
43-0134-00	"Fridge Door" Double Dispense Kit with T742-2 Regulator (Dual Gauge, 1P2P), Couplers, Shanks, Faucets, and Tubing	1
43-0135-00	Deluxe Dispense Kit with 3" x 14" Stainless Tower, 1 Tap, SS Faucet, SS Probe Coupler, 3741-SN Regulator (Single Gauge), and Tubing	1
43-0140-00	Deluxe Dispense Kit with 3" x 14" Stainless Tower, 2 Taps, SS Faucets, SS Probe Couplers, 3741-SN Regulator (Single Gauge), and Tubing	1
43-0145-00	Deluxe Dispense Kit with 3" x 14" Stainless Tower, 3 Taps, SS Faucets, SS Probe Couplers, 3741-SN Regulator (Single Gauge), and Tubing	1
43-0146-00	Wine Dispense Kit with 3" x 14" Stainless Tower, 1 Tap, 304 Faucet and Shank, Wine Tubing, SS Coupler, 742N Regulator (Dual Gauge, N <sub>2</sub> ), N <sub>2</sub> Tank	1
43-0147-00	Wine Dispense Kit with 3" x 14" Stainless Tower, 2 Taps, 304 Faucets and Shanks, Wine Tubing, SS Couplers, 742N Regulator (Dual Gauge, $N_2$ ), $N_2$ Tank	1
43-0150-00	Dispense Kit, 3" Stainless Tower, 3 Taps, Couplers, Tubing, Manifold, and 3741-SN Regulator (Single Gauge)	1

**CONTINUE TO NEXT PAGE** 



taprite.com 800-779-8488

### **52**

### KEGERATOR CONVERSION KITS (CONT.)

#### **CONTINUED**

· · · · · · · · · · · · · · · · · · ·		
MODEL #	DESCRIPTION	
DK2.5/CP SS	Dispense Kit, 2.5" Stainless Tower, Coupler, Tubing, and 3741-SN Regulator (Single Gauge)	1
DK3.0/CP SS	Dispense Kit, 3" Stainless Tower, Coupler, Tubing, and 3741-SN Regulator (Single Gauge)	1
DK3.0/CP SS-02	Dispense Kit, 3" Stainless Tower, 2 Taps, Couplers, Tubing, Tee, and 3741-SN Regulator (Single Gauge)	1
DK3.0/CP SS-03	Corny Keg Dispense Kit, 3" Stainless Tower, 2 Taps, Ball Lock Couplers, Tubing, Tee, and 3741-SN Regulator (Single Gauge)	
DK3.0/CP SS-04	Keg Dispense Kit, 3" Stainless Tower, 2 Taps, Ball Lock Couplers, Sankey D Couplers, Tubing, Tee, and 3741-SN Regulator (Single Gauge)	1

## FOB & CARBONATION TESTERS



## FOB & CARBONATION TESTERS

#### **FOAM DECTECTOR & TESTER**

MODEL #	DESCRIPTION	
FOB	Foam on Beer Detector, Deluxe Model, w/Bottom Inlet and Outlet	20
FOB-CL	Foam on Beer Detector, Classic Style, w/Side Inlet and Bottom Outlet	20

MODEL #	DESCRIPTION	PK
2701-BCT	Beer Carbonation Tester w/Case	1

The Taprite Beer Carbonation Tester is designed to be used in the field to verify carbonation levels during equipment installation and keg change-outs. It is a cost effective and accurate tool for troubleshooting and quality control. The Carbonation Tester's sturdy, acrylic canister includes a handy label noting the appropriate CO2 volume based on your temperature and pressure reading. The Tester's cap and fittings are made of leightweight metal with easy to grip knurling. Taprite's Beer Carbonation Tester is easy to handle, easy to use, and easy to clean. Each Tester comes with a cushioned carrying case, as well as inlet and outlet hoses with quick disconnects.



## CHILLRITE CHILLERS




### **GLYCOL CHILLERS (POWER PACKS ONLY)**

MODEL #	DESCRIPTION	
CDR-25	Crusader 225 Glycol Chiller System for maximum line runs of 225' (cumulative line runs of 2 + 7 configuration)	1
CDR-350 Crusader 350 Glycol Chiller System for maximum line runs of 350' (cumulative line runs of 2 + 7 configuration)		1

# 56 CLEANING KITS & ACCESSORIES



## CLEANING KITS & ACCESSORIES



MODEL #	DESCRIPTION	PK
1842	1 Quart Cleaning Kit for Home Beer Dispense Systems, w/FT585 Pump, Spanner Wrench, Ball Lifter, Cleaning Brushes, and Line Cleaner Powder (PBLC)	1
1842G	Gravity Cleaning Kit for Home Beer Dispense Systems, with 1 Quart Bottle, Faucet & Hose Brushes, Coupling Nut, Wrench, Powder Beer Line Cleaner, Ball Lifter, Instructions	1
1841	1 Quart Cleaning Bottle for Home Beer Dispense Systems, w/FT585 Pump	
4350	Faucet Spanner Wrench	1
4350S	Combination Spanner, Hex Nut, and Screw Drive Wrench	
D4740-W	Wrench Set for Draft Towers, Side & Center Access	1
4353	Male Beer Thread Cleaning Attachment, 5/16" Hose Barb End	1
70380	Faucet Spanner Wrench with Red Handle	1
902	Duplex Coupling	1
904A	Hose Brush for 3/16" ID Hose, 66" Long	5
904B	Hose Brush for 1/4" ID Hose, 66" Long	5
904C	Hose Brush for 3/8" ID Hose, 66" Long	5

#### **CONTINUE TO NEXT PAGE**





## 58 CLEANING KITS & ACCESSORIES (CONT.)

#### **CONTINUED**

MODEL #	MODEL # DESCRIPTION	
904D	Hose Brush for 1/2" ID Hose, 66" Long	
905W	Faucet Brush, 3/4" X 3/8" X 8 3/4"	5
905WL	Cleaning Brush, 5/8" x 3" x 14" Long	5
FT101L	Probe and O-Ring Lubricant, 1oz Can	1
FT108	Single Flusher for Single Hole Keg Valve Taps	1
FT109S	xxx	1
FT110AB	Double Flusher for Single Hole Keg Valve Taps	1
FT115BA	Series Cleaning Adaptor	1
FT85-117	Keg Coupler Ball Lifter	1
FT86-12	Keg Coupler Probe and Hex Nut Wrench	1
FT872	Elbow Fitting for FT86P & FT86 Taps	1
FT874C	Cap & Washer for Male Beer Thread End of Single Flusher	1
FT938	Probe and O-Ring Lubricant, 8oz Can	1
PBLC	Powdered Beer Line Cleaner, 1/2lb bag	1





# PUMPS & VALVES 59

#### **FLOJET BEER PUMPS & REVERSAL VALVES**

MODEL #	DESCRIPTION
50-1135-00	Flojet G56 Beer Pump
50-1136-00	Flow Reversal Valve for Draft Beer Systems, for use with Flojet G56 Pump (50-1135-00)





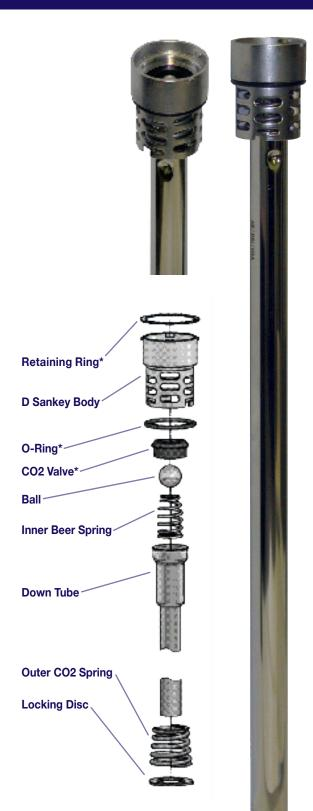


50-1136-00

# 60 KEG SPEARS & TOOLS



### KEG SPEARS



Since 1980, over 25 million DSI Keg Valves have been in service with the largest brewers and keg manufacturers worldwide. Our CO2 Valves, O-Rings, and Retaining Rings are interchangeable and serve as a direct replacement with those of other competitive Keg Valve providers. Our Keg Valves' single piece casting eliminates weld seams and reduces the risk of microbiological contamination. Both Poppet Style and Ball Style CO2 Valves are available to meet your OEM requirements. Our complete American D-Sankey Keg Valve is available in drop-in or threaded versions and in lengths that meet specifications of all brewers and keg manufacturers worldwide.

PART NUMBER	TYPE	LENGTH	KEG SIZE	PK
50-1130-00	Sankey D	552MM	1/2 & 1/6 Barrels (except for Franke 1/6	1
50-1143-00	Sankey D	516MM	Franke 1/6 Barrel only	1
50-1139-00	Sankey S, Thredded	TBD	TBD	1
50-1132-00	Sankey D, Thredded	558MM	TBD	1
50-1142-00	А Туре	531MM	TBD	1

- Stainless Steel
- Secure installation fittings
- Built in safety features
- Easy to tap and clean
- Electro-polished surface
- Robust ball valve
- Damage-resistant body design
- · Easy mounting and dismounting
- High resistant rubber for gaskets and O-Rings with FDA certification
- Tumbled body results in superior surface for ease of cleaning
- Designed for high speed, non-turbulent filling of kegs
- One piece cast body with no weld seams

Questions? Contact us at sales@taprite.com



### **62** KEG SPEAR COMPONENTS & TOOLS

### **Component Parts**



06-2058-00 Retaining Ring\*



45-0017-00 O-Ring\*



06-2067-00 CO2 Valve for Poppet Type Spear\*



50-1125-00 CO2 Valve for US Sankey Ball Type Spear\*



47-0003-00 Ball



47-0001-00 Inner Beer Spring



47-0002-00 Outer CO2 Spring



47-0004-00 Locking Disc



47-0006-00



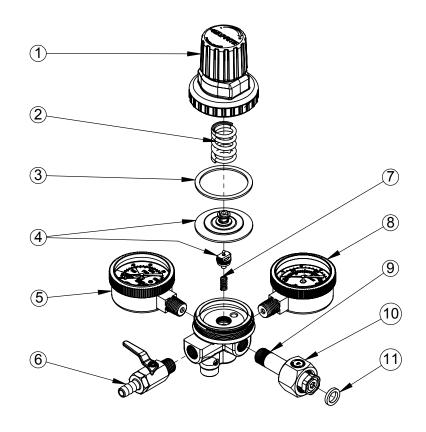


47-0006-00

<sup>\*</sup> Interchangeable and compatible with other competitive keg valve manufacturers

### **T742 REGULATOR ASSEMBLY**

PARTS BREAKDOWN



ITEM	PART NO	DESCRIPTION
1.	740-602 ***	-POLY BONNET ASSEMBLY, SILVER CAP -LOW PRESSURE DIAPHRAGM SPRING
2. 3	***	-DIAPHRAGM/BONNET GASKET
2. 3. 4.	7740-15	-DIAPHRAGM REPAIR KIT - 2" BALL/SOCKET TYPE
5.	6603-2000	DIAPHRAGM, CAPSULE, AND FLAT SEAL (ITEM 11) -2000 PSI TANK GAUGE, LEFT HAND THREAD
5. 6. 7. 8. 9.	1600C ***	-5/16" BARB, SHUT-OFF WITH BALL CHECK -CAPSULE SPRING
8.	624	-60 PSI GAUGE
9.	C740-12	-CO2 TANK NIPPLE WITH FLAT SEAL, LEFT HAND THREAD
10.	440-13UD	-CO2 TANK NUT
11.	440-17R	-FLAT SEAL FOR CO2 TANK FITTING

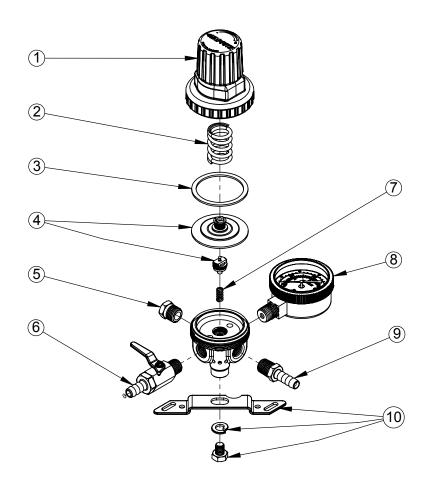
\*\*\* NOT NORMALLY REPLACED WHEN REPAIRING REGULATOR



### T1661ST SECONDARY REGULATOR

### **T1661ST REGULATOR ASSEMBLY**

PARTS BREAKDOWN



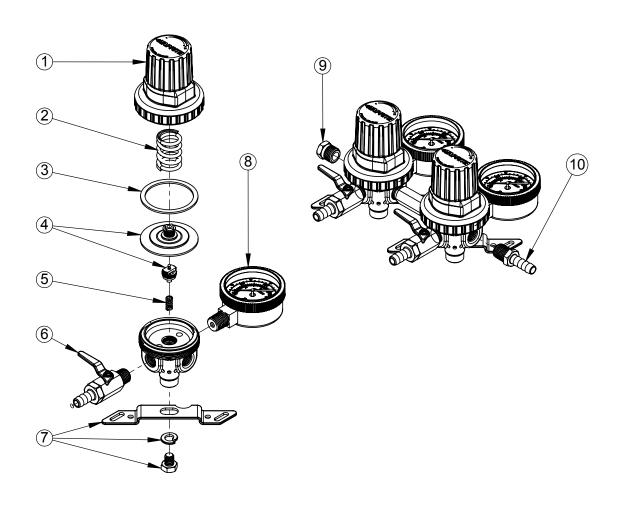
ITEM	PART NO	DESCRIPTION
1. 2. 3.	740-601 ***	-POLY BONNET ASSEMBLY, GOLD CAP -LOW PRESSURE DIAPHRAGM SPRING -DIAPHRAGM/BONNET GASKET
4.	7740-15	-DIAPHRAGM REPAIR KIT - 2" BALL/SOCKET TYPE DIAPHRAGM, CAPSULE, AND FLAT SEAL
5.	665U	-PLUG, HEX HEAD
6.	1600	-5/16" BARB, SHUT-OFF
7.	***	-CAPSULE SPRING
8.	624	-60 PSI GAUGE
9.	617BN	-5/16" BARB FITTING
10.	43-0006-00	-METAL BRACKET KIT

\*\*\* NOT NORMALLY REPLACED WHEN REPAIRING REGULATOR



### **T1672ST REGULATOR ASSEMBLY**

PARTS BREAKDOWN



ITEM	PART NO	DESCRIPTION
1.	740-601 ***	-POLY BONNET ASSEMBLY, GOLD CAP -LOW PRESSURE DIAPHRAGM SPRING
2. 3.	***	-DIAPHRAGM/BONNET GASKET
4.	7740-15	-DIAPHRAGM REPAIR KIT - 2" BALL/SOCKET TYPE
_		DIAPHRAGM, CAPSULE, AND FLAT SEAL
5.	***	-CAPSULE SPRING
5. 6.	1600	-5/16" BARB, SHUT-OFF
7.	43-0006-00	-METAL BRACKET KIT
8.	624	-60 PSI GAUGE
9.	665U	-PLUG, HEX HEAD
10.	617BN	-5/16" BARB FITTING

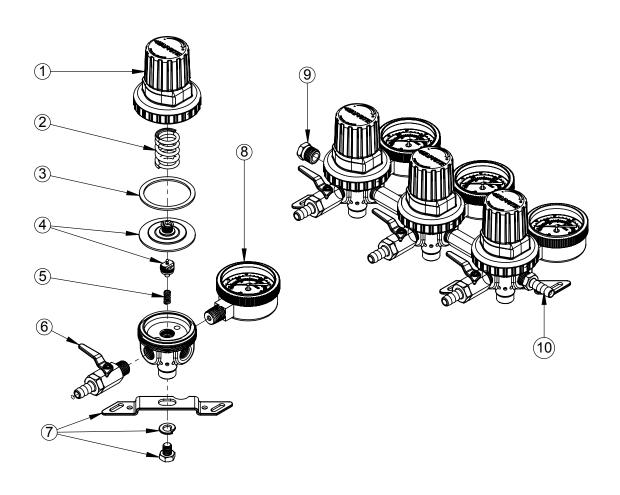
<sup>\*\*\*</sup> NOT NORMALLY REPLACED WHEN REPAIRING REGULATOR



### 66 T1683ST SECONDARY REGULATOR

### **T1683ST REGULATOR ASSEMBLY**

PARTS BREAKDOWN



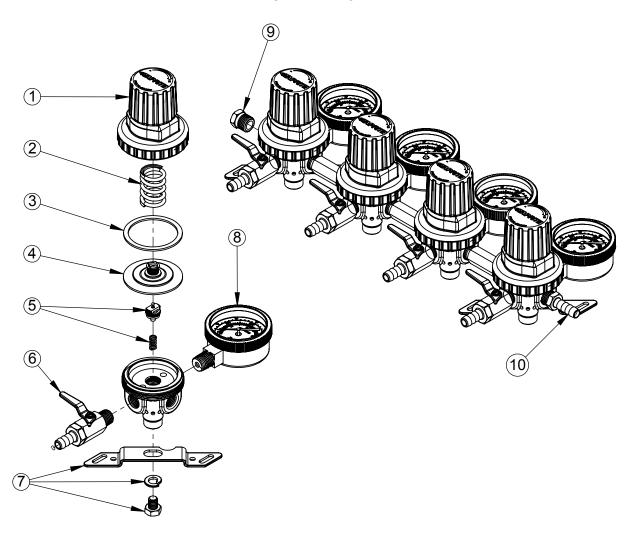
ITEM	PART NO	DESCRIPTION
1. 2. 3.	740-601 ***	-POLY BONNET ASSEMBLY, GOLD CAP -LOW PRESSURE DIAPHRAGM SPRING
4.	7740-15	-DIAPHRAGM/BONNET GASKET -DIAPHRAGM REPAIR KIT - 2" BALL/SOCKET TYPE DIAPHRAGM, CAPSULE, AND FLAT SEAL
5.	***	-CAPSULE SPRING
6.	1600	-5/16" BARB, SHUT-OFF
7.	43-0006-00	-METAL BRÁCKET KIT
8.	624	-60 PSI GAUGE
9.	665U	-PLUG, HEX HEAD
10.	617BN	-5/16" BARB FITTING

\*\*\* NOT NORMALLY REPLACED WHEN REPAIRING REGULATOR



### **T1694ST REGULATOR ASSEMBLY**

PARTS BREAKDOWN



ITEM	PART NO	DESCRIPTION
1. 2. 3.	740-601 *** ***	-POLY BONNET ASSEMBLY, GOLD CAP -LOW PRESSURE DIAPHRAGM SPRING -DIAPHRAGM/BONNET GASKET
4.	7740-15	-DIAPHRAGM REPAIR KIT - 2" BALL/SOCKET TYPE DIAPHRAGM, CAPSULE, AND FLAT SEAL
5.	***	-CAPSULE SPRING
6.	1600	-5/16" BARB, SHUT-OFF
7.	43-0006-00	-METAL BRACKET KIT
8.	624	-60 PSI GAUGE
9.	665U	-PLUG, HEX HEAD
10.	617BN	-5/16" BARB FITTING

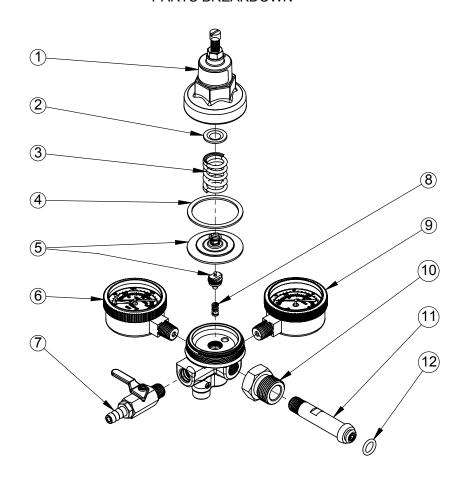
<sup>\*\*\*</sup> NOT NORMALLY REPLACED WHEN REPAIRING REGULATOR



### 742HPN REGULATOR ASSEMBLY

### 742HPN REGULATOR ASSEMBLY

PARTS BREAKDOWN

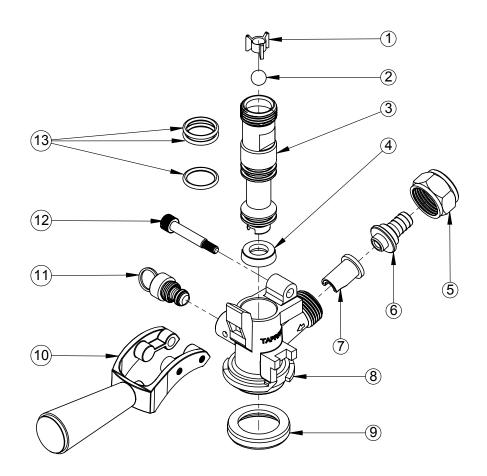


ITEM	PART NO	DESCRIPTION
1.	740-2NPA ***	-ZINC BONNET, BLACK -SPRING RETAINER
2. 3. 4.	***	-SPRING RETAINER -LOW PRESSURE DIAPHRAGM SPRING
4.	***	-DIAPHRAGM/BONNET GASKET
5.	7740-15N	-DIAPHRAGM REPAIR KIT - 2" BALL/SOCKET TYPE
_		DIAPHRAGM, CAPSULE, AND O-RING (ITEM 12)
<u>6</u> .	6603	-3000 PSI TANK GAUGE, LEFT HAND THREAD
7. 8. 9. 10.	***	-5/16" BARB, SHUT-OFF WITH DUCK BILL VALVE -CAPSULE SPRING
9. 9	624	-60 PSI GAUGE
10.	740-13N	-NITROGEN TANK NUT
11.	740-12N	-NITROGEN TANK NIPPLE WITH O-RING,
		LEFT HAND THREAD
12.	2406-11	-O-RING FOR NITROGEN TANK FITTING

\*\*\* NOT NORMALLY REPLACED WHEN REPAIRING REGULATOR



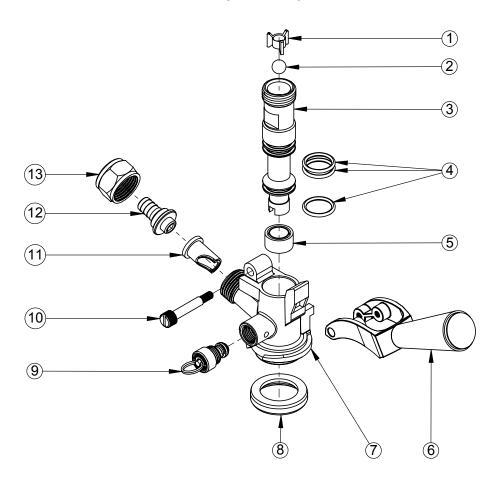
### CH5002 COUPLER, SANKEY D, BLACK HANDLE PARTS BREAKDOWN



ITEM	PART NO	DESCRIPTION
1. 2. 3. 4. 5. 6. 7. 8. 9. 10.	80219 80220 80222-01 FT40-15 80228 80227 80221 80217 24253 80218-02 80233	-BALL RETAINER -COUPLER BALL, NYLON -PROBE, D STYLE, NICKEL PLATED -PROBE SEAL -HEX NUT -TAILPIECE, 3/8" BARB -CHECK VALVE -COUPLER BODY -COUPLER SEAL -HANDLE ASSEMBLY, BLACK -PRESSURE RELIEF ASSEMBLY
12. 13.	80225 80231	-HANDLE HINGE PIN -O-RINGS

# 70 CH5100 COUPLER

# CH5100 COUPLER, "S" TYPE, EURO PROBE, BLACK HANDLE PARTS BREAKDOWN

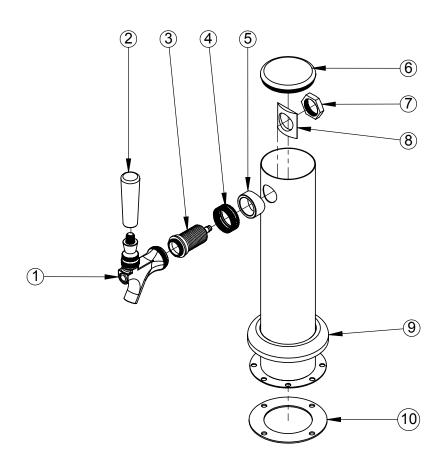


<u>ITEM</u>	PART NO	DESCRIPTION
1. 2. 3. 4. 5. 6. 7. 8. 9. 10. 11. 12. 13.	80219 80220 80223-01 80231 70532 80218-02 80217 24253 80233 80225 80221 80227 80228	-BALL RETAINER -COUPLER BALL, NYLON -PROBE, S STYLE, NICKEL PLATED -O-RINGS -PROBE SEAL, S STYLE -HANDLE ASSEMBLY, BLACK -COUPLER BODY -COUPLER SEAL -PRESSURE RELIEF ASSEMBLY -HANDLE HINGE PIN -CHECK VALVE -TAILPIECE, 3/8" BARB -HEX NUT
10.	00220	



### **2 1/2" DRAFT TOWER**

PARTS BREAKDOWN

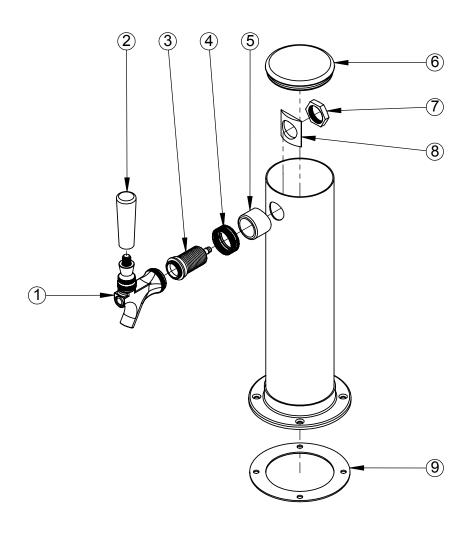


<u>ITEM</u>	PART NO	DESCRIPTION
1. 2. 3. 4. 5. 6. 7. 8. 9. 10.	*** 4301 D4N-3 4332 D6PL D12-2PA D8 D7 D15-2P D16 D4N-3A	-FAUCET: S/S, CHROME, OR GOLD FINISH -KNOB, FAUCET, BLACK -SHANK, 2 1/4" X 3/16" BORE, 1/4" BARB -COUPLING NUT, FAUCET, KNURLED -FAUCET FLANGE FOR 2 1/2" DIAMETER TOWER -CAP ASSEMBLY, 2 1/2", CHROME PLATED -NUT, 1 1/16" HEX, BEER THREAD -SPACER, INNER, COLUMN FAUCET -BOTTOM FLANGE COVER FOR 2 1/2" DRAFT -BOTTOM GASKET, 2 1/2" -SHANK ASSEMBLY (SHANK WITH COMPONENTS
		INCLUDES ITEMS 3, 4, 5, 7, & 8



### **3" DRAFT TOWER**

PARTS BREAKDOWN



<u>ITEM</u>	PART NO	DESCRIPTION
1. 2. 3. 4. 5.	4301 D4N-3 4332	-FAUCET: S/S, CHROME, OR GOLD FINISH -KNOB, FAUCET, BLACK -SHANK, 2 1/4" X 3/16" BORE, 1/4" BARB -COUPLING NUT, FAUCET, KNURLED
5. 6. 7. 8. 9. 10.	D6M-3LP D12-3PA D8 D7 D16-3 D4N-3-3A	-FAUCET FLANGE FOR 3" DIAMETER TOWER -CAP ASSEMBLY, 3", CHROME PLATED -NUT, 1 1/16" HEX, BEER THREAD -SPACER, INNER, COLUMN FAUCET -BOTTOM GASKET, 2 1/2" -SHANK ASSEMBLY (SHANK WITH COMPONENTS) INCLUDES ITEMS 3, 4, 5, 7, & 8

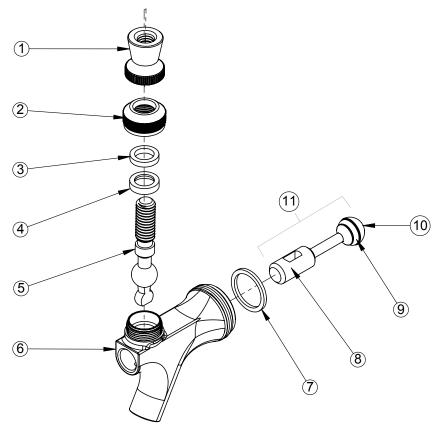


# BF1001-1003 FAUCETS

BF1001- CHROME FAUCET W/ BRASS LEVER

BF1002- CHROME FAUCET W/ STAINLESS STEEL LEVER

BF1003- GOLD FAUCET W/ BRASS LEVER

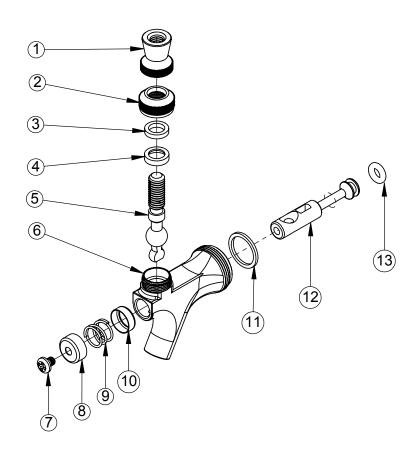


ITEM NO:	PART NO:	DESCRIPTION:
1	70105	COLLAR, FAUCET, CHROME
2 3	70166-01	BONNET, FAUCET WASHER, FRICTION
3 4	70108 70104	WASHER, BALL
5	70102-01	LEVER, FAUCET, BRASS (BF1001/ BF1003)
· ·	70102-02	LEVER, FAUCET, S/S (BF1002)
6	70101-01	BODY, FAUCET, CHROME (BF1001/ BF1002)
	70101-02	BODY, FAUCET, GOLD (BF1003)
7	70107	GASKET, FAUCET, BODY
8	70103-01	SHAFT CHROME
9	70110	SEAT, FAUCET SHAFT
10	70109	SHAFT NUT, CHROME
11	70103-04	SHAFT ASSEMBLY

# BF1001SC FAUCET

### **BF1001SC**

SELF CLOSING CHROME FAUCET WITH BRASS LEVER



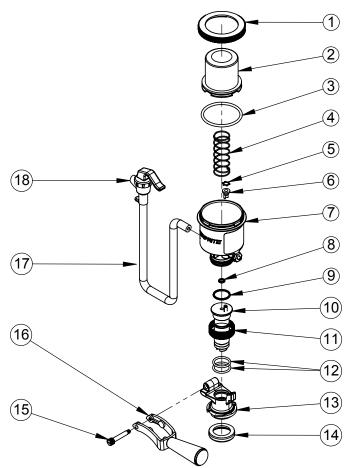
ITEM NO:	PART NO:	DESCRIPTION:
1 2 3 4 5 6 7 8 9 10 11 12 13	70105 70166-01 70108 70104 70102-01 70101-01 4321-1 4321-2 4321-3 4321-4 70107 4322LN 4324N	COLLAR, FAUCET, CHROME BONNET, FAUCET WASHER, FRICTION WASHER, BALL LEVER, FAUCET, BRASS BODY, FAUCET, CHROME SCREW, S/S RETAINER, S/S RETAINER, S/S SPRING SPRING RETAINER, S/S GASKET, FAUCET, BODY SHAFT, SELF-CLOSING, CHROME
10	7024IN	O-RING, SHAFT



# PP601 PARTY PUMP

### **PP601 BRONCO PUMP**

PARTS BREAKDOWN



ITEM	PART NO	DESCRIPTION
1.	24222	-LOCKING RING
2.	70225	-PISTON ASSEMBLY
3.	70534	-PISTON O-RING
3. 4. 5.	70221	-PISTON SPRING
5.	70513	-RETAINING RING
6.	5436-100	-CHECK VALVE
7.	70222-01	-BRONCO BODY ASSEMBLY, INCLUDES
		RING AND CHECK VALVE (ITEMS 5 & 6)
8. 9.	440-1903	-BEER SEAL
9.	70227	-AIR SEAL
10.	70217-02	-PROBE ASSEMBLY
11.	70220	-COUPLER NUT
12.	70228	-COUPLER BODY O-RINGS
13.	70216	-COUPLER BODY
14.	24253	-BOTTOM SEAL
15.	70219	-HANDLE HINGE PIN
16.	70218-02	-HANDLE ASSEMBLY, BLACK
17.	70503	-HOSE AND FAUCET ASSEMBLY
18.	70502	-FAUCET ONLY



taprite.com 800-779-8488

# 76 CUSTOM TOWERS



# CUSTOM TOWER CONFIGURATIONS

FOR CUSTOM TOWER CONFIGURATIONS PLEASE CALL: 800-779-8488


















# 78 CUSTOM TOWER CONFIGURATIONS













# SODA EQUIPMENT INDEX 79



Index	79
Regulators	80-84
Primary	81
Wall Mount	82
Secondary	83
Accessories	84
BIB Racks	85-91
Inclined with Louvered Panels	86
Inclined with Hole Panels	87
Flat, Vertical with Louvered Panels	88
Flat, Vertical with Hole Panels	89
Accessories	90-91
Ice Chests	92-95
Soda Carbonation Tester	96-97
Hoses, Nipples, Diaphragm & Capsule Seat Assemblies	98-99
Detailed Product Exploded Views	100-104
Policies and Procedures	105
Warranty Information	106

Not responsible for typographical or photographic errors. © July 2015 Taprite. All rights reserved.

Taprite is committed in meeting and exceeding the highest standards.



# 80 REGULATORS



# PRIMARY REGULATORS



3741 (Zinc Bonnet)



3752

Taprite Regulators have the highest flow rate in the industry! Robust design delivers performance, reliability, and is unlikely to experience freeze up issues. Extremely durable and user friendly, polycarbonate bonnets make adjustments a snap! Pull the cap to adjust the pressure and push back to lock it in.

### PRIMARY REGULATORS

MODEL #	DESCRIPTION	PK
3741	1P x 1P, 160lb. & 2000lb. gauge, CO <sub>2</sub> tank fitting, ¼" flare with check valve outlet, black zinc bonnet	8
3741EN-01	Primary Soda Regulator, 1P1P, Euro Inlet Fittings (30MM Nut), 1/4" Barb w/Check Outlet, 160lb & 2000lb Gauges	8
3752	2P x 2P, 160lb. & 2000lb. gauge, CO <sub>2</sub> tank fitting, ¼" flare with check valve outlet, black zinc bonnet	8
T5741PMHP	1P X 1P, 160lb & 2000lb gauge, 1/4" flare with check valve, red cap	8
T5741PMHPB	1P X 1P, 160lb & 2000lb gauge, 1/4" flare with check valve, blue cap	8
Т5741РМНРВК	1P X 1P, 160lb & 2000lb gauge, 1/4" flare with check valve, black cap	8







**T5741PMHPB** 

Questions? Contact us at sales@taprite.com

### **CONTINUE**

### THE TAPRITE ADVANTAGE

- High CO<sub>2</sub> volumetric flow ensures product dispensing continuity while maintaining constant high flow of CO<sub>2</sub> as the tank discharges
- UL approved
- Polycarbonate bonnet eliminates tools for fast and accurate adjustments
- Service friendly main components are accessible from the front for replacement
- 10 Micron Filter at the inlet port to keep contaminants out of the regulator
- Fewer parts to manage



# WALL MOUNT REGULATORS

### PRIMARY REGULATORS

### CONTINUED

MODEL #	DESCRIPTION	PK
T5741PMHPT	Primary Beer Regulator, 1P1P, High Pressure, CGA320 Inlet, 5/16" Barb Shut-off Outlet w/Check, 160lb and 2000lb Gauges, Red Cap	8
T5741PMHPBK-01	Primary Soda Regulator, 1P1P, CGA320 Inlet, 1/4" Barb Shut- off w/Check, 160lb and 2000lb Gauges, Black Bonnet	8
T5745HPBK	1P X 5P, 160lb & 2000lb gauge, (5) X 1/4" flare with check valve (vertical manifold), red cap	8
T5752HP-02	2P x 2P, 160LB & 2000LB gauge, 1/4" flare with check valve, red cap	8



**T5741PMHPBK** 



T5741WMHP-6

### **WALL MOUNT REGULATORS**

MODEL #	DESCRIPTION	PK
T5741WMHP	1P X 1P, 160lb & 2000lb gauge, 1/4" flare inlet, 1/4" flare with check valve, red cap	8
T5741WMHP-3	1P X 1P, 160lb & 2000lb gauge, ¼" flare inlet, ¼" flare with check valve, red cap, 3 foot hose with CO <sub>2</sub> tank fitting	1
T5741WMHP-6	1P X 1P, 160lb & 2000lb gauge, 1/4" flare inlet, 1/4" flare with check, red cap, 6 foot hose with CO <sub>2</sub> tank fitting	1
T8861-6B	2P X 2P, ual body primary regulator, wall mount with 6 ft. hose, blue poly bonnet	1



**T5741WMHP** 



T8861-6B



## SECONDARY REGULATORS







T5261ST



T5261SN60



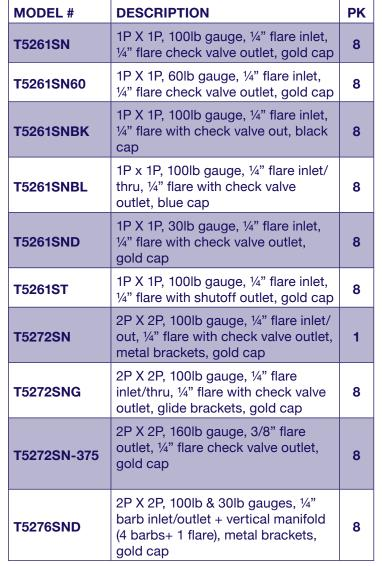
**T5272SN** 



**T5261SNBK** 



**T5272SNG** 



### **GAUGES**

MODEL #	DESCRIPTION	PK
5602	0-30 PSI, 1/4" NPT, right hand thread	10
5603	0-3000 PSI, ¼" NPT, right hand thread	10
5605	0-160 PSI, 1/4" NPT, right hand thread	10
624	0-60 PSI, ¼" NPT, right hand thread	10
624-1	0-60 PSI, 1/4" NPT, right hand thread	10
6603	Gauge 0-3000 PSI, 1/4" NPT, left hand thread	10
6603-2000	Gauge 0-2000 PSI, 1/4" NPT, left hand thread	10



**T5261SND** 

### REGULATOR PARTS & ACCESSORIES

### IGE MOUNTING/PARTS AND PROTECTION

MODEL #	DESCRIPTION	PK
08-1080-00	Plastic glide bracket for regulator	1
43-0006-00	Metal bracket kit contains stainless steel bracket, bolt and lock washe	1
600GPS-01	Gauge protection boot for use with primary or secondary regulator guages	10
744GP	Metal regulator gauge protector painted black (1-piece, welded)	1
2406-11	Tank Nipple Inlet O-Ring, .424ID x .103CS 70DURO	25
440-17R	Flat Ring Seal for CO <sub>2</sub> Inlet	25
440-18	Bonnet and CO <sub>2</sub> Nut Wrench, 1 1/8" x 1 5/16" for Zinc Bonnet Regulators	1
440-19	Bonnet and CO <sub>2</sub> Nut Wrench, 1 1/8" x 1 5/8" for Poly Bonnet Regulators	1
740-28-30	CO2 Nut Wrench for 28MM and 30MM Tank Fittings	1

**DESCRIPTION** 

Regulator Repair Kit for 3700 Series

Regulator Repair Kit for 2" Diaphragm,

CO<sub>2</sub> Regulators, with Diaphragm,

CO<sub>2</sub> Regulators, with Diaphragm, Capsule, and Flat Tank Seal

Capsule, and O-Ring Tank Seal





6603-2000

08-1080-00





**744GP** 

600GPS-01



PK

1

1



7740-15

1690-3S





43-0006-00

1690-2N-1



**REPAIR KITS MODEL**#

3740-17

7740-15

5602



624



740-28-30



5605











### BIB RACKS - INCLUDED WITH LOUVERED PANELS





- Available in 1, 2, 3-Box Wide racks with top pump mounts and top shelves
- Syrup Pumps and Regulators (with glide brackets) slide securely onto panel louvers without hardware or tools
- Powder-coated steel tubing provides durable surface protection that is environmentally friendly and won't discolor
- Compatible footprint with other Taprite BIB Racks
- ETL Listed (NSF Std 2 Compliant)

1-BIFJG

2-BPM6FJG

### **BIB RACKS - INCLINED WITH LOUVERED PANELS**









3-BPM8FJG





3-BIFJG

1-BTSFJG





2-CPMFJG

2-BTSFJG



Please contact us regarding **BIB Rack Assembly options!** 

3-BTSFJG

### BIB RACKS – INCLINED WITH HOLE PANELS

- Available in 1, 2, 3-Box Wide racks with top pump mounts and top shelves
- Pump Panels have 1/8" holes instead of slots
- Hole patterns accommodate all major pumps and components
- Powder-coated steel provides durable surface protection and is environmentally friendly
- Compatible footprint with other Taprite BIB Racks
- ETL Listed (NSF Compliant)





3-CPMFJG

3-BPM8FJ

### **BIB RACKS - INCLINED WITH HOLE PANELS**

MODEL #	DESCRIPTION	PK
1-BIFJ	1 Box Wide Inclined Shelf (15"W X 17"D X 12"H)	4
2-BIFJ	2 Box Wide Inclined Shelf (27"W X 17"D X 12"H)	4
3-BIFJ	3 Box Inclined Shelf (39"W X 17"D X 12"H)	4
1-BPM4FJ	1 Box Wide Top Mount Double, 4 Pumps (15"W X 24"H)	4
2-BPM6FJ	2 Box Wide Top Mount Double, 6 Pumps (27"W X 24"H)	4
3-BPM8FJ	3 Box Wide Top Mount Double, 8 Pumps (39"W X 24"H)	4
1-BTSFJ	1 Box Wide Top Shelf (15"W X 17"D X 8 ½"H)	2
C2-BTSFJ	2 Box Wide Top Shelf (28"W X 17"D X 8 ½" H)	2
3-BTSFJ	3 Box Wide Top Shelf (39"W X 17"D X 8 ½"H)	2





2-BIFJ

3-BIFJ





1-BPM4FJ

1-BTSFJ





2-BPM6FJ

C2-BTSFJ

### Please contact us regarding **BIB Rack Assembly options!**

Note: Bulk packaged options available





3-BTSFJ

Questions? Contact us at sales@taprite.com



### BIB RACKS - FLAT, VERTICLE WITH LOUVERED PANELS





2-BVFFJG

C2-BTSFJG





3-BVFFJG

3-BTSFJG





C2-BPM6FJG

3-CPMVFJG



3-BPM8FJG

- Louvered panels accommodate latest Pump Mount Glide Brackets
- Front/Back supports are 3/16" X 1" flat, no end caps required
- Front/Back supports have holes for routing tubing
- Holds 3 boxes (vertically positioned) per shelf
- All rack and accessories are powder-coated black
- ETL Listed (NSF Std 2 Compliant)

### BIB RACKS - FLAT, VERTICAL WITH LOUVERED PANELS

MODEL #	DESCRIPTION	PK
2-BVFFJG	2 Box Wide Vertical Flat with Glide (28W" X 17"D X 14"H)	3
3-BVFFJG	3 Box Wide Vertical Flat with Glide (39"W X 17"D X 14"H) Holds 3 boxes (flat) or 4 boxes (on end)	3
C2-BPM6FJG	2 Box Wide Dual Bar Top Mount, 6 pump capacity, with glide panels (28"W X 24"H)	4
3-BPM8FJG	3 box Wide Dual Bar Top Mount, 8 pump capacity, with glide panels (39"W X 24"H)	4
C2-BTSFJG	2 Box Wide Top Shelf with Glide (28"W X 17"D X 8 ½"H)	2
3-BTSFJG	3 Box Wide Top Shelf with Glide (39"W X 17"D X 8 ½"H)	2
3-CPMVFJG	3 Box Wide Vertical Center Pump Mount with Glide (39"W X 17"D X 17 1/2"H) with removable panel	1
2-BFFJG	BIB Rack, 2 Box Wide, Flat Shelf, w/Glides, 28 W X 17"D X 11"H, 120lb Weight Capacity	1

### BIB RACKS – FLAT, VERTICLE WITH HOLE PANELS

- Pump Panels have 1/8" holes instead of slots
- Front/Back supports 3/16" X 1", no end caps required
- Front/Back supports have holes for routing tubing
- Holds 3 boxes (vertically positioned) per shelf
- All rack and accessories are powder-coated black
- ETL Listed (NSF Std 2 Compliant)

### BIB RACKS - FLAT, VERTICAL WITH HOLE PANELS

MODEL #	DESCRIPTION	PK
2-BVFFJ	2 Box Wide Vertical Flat Shelf (28"W X 17"D X 14"H) Holds 2 Boxes (on side) or 3 Boxes (flat)	3
3-BVFFJ	3 Box Wide Vertical Flat Shelf (39"W X 17"D X 14"H) Holds 3 Boxes (flat) or 4 Boxes (on end)	3
C2-BVPM6FJ	2 Box Wide Top Mount-Double, 6 Pumps (28"W X 24"H)	4
3-BPM8FJ	3 Box Wide Top Mount-Double, 8 Pumps (39"W X 24"H)	4
C2-BTSFJ	2 Box Wide Top Shelf (28"W X 17"D X 8 ½"H)	2
3-BTSFJ	3 Box Wide Top Shelf (39"W X 17"D X 8 ½"H)	2
1-BFFJ	BIB Rack, 1 Box Wide, Flat Shelf, w/Holes, 15"W X 17"D X 11"H, 60lb Weight Capacity	1
2-BFFJ	BIB Rack, 2 Box Wide, Flat Shelf, w/ Holes, 28"W X 17"D X 11"H, 120lb Weight Capacity	1
3-BFFJ	BIB Rack, 3 Box Wide, Flat Shelf, w/ Holes, 39"W X 17"D X 11"H, 180lb Weight Capacity	1





3-BTSFJ C2-BTSFJ



Please contact us regarding BIB Rack Assembly options!



# 90 BIB ACCESSORIES

Taprite offers a complete line of accessories for your BIB rack setups. Taprite accessories make it easier to adjust any setup for more convenient handling.





2-PB

50-1020-00





3-PB

04-1001-00





CH-220

04-1002-00





CH-50-20

RC-1

### **BIB ACCESSORIES**

MODEL "	DECODIBEION	DI
MODEL #	DESCRIPTION	PK
2-PB	Pump Board (4" H X 11"W) for 2 Flojet pumps with installation screws	1
3-PB	Pump Board (4"H X 18"W) for 3 Flojet pumps with installation screws (4"H X 18"W)	
CH-220 Cylinder holder for 20lb with positive latch-type lock; mounts on wall, BIB rack, or truck bed. (17" X 16 3/4" X 8 3/4"), powder-coated black		1
CH-50-20	CO <sub>2</sub> Cylinder holder for 50 lb or 20 lb with positive latch-type lock; mounts on wall or rack. (21" X 4 " X 9 3/8"), powder-coated black	1
50-1020-00	Black 2" plastic connectors for stacking BIB shelves	
50-0036-00	BIB connectors for attaching pump mounts, 4", gray nylon	4
04-1001-00	BIB Caster	1
04-1002-00 Locking Brake for BIB caster		1
50-1019-00	Black plastic end caps	
ISA-1FJ	ISA-1FJ Incline adapter for converting flat shelf to incline shelf, powder-coated black	
Incline shelf adapter to mount of counter or on any flat shelf, proceeds to black		1
RC-1 3ft restraining chain for CO2 cylinders. Holds 20lb or 50lb cylinders to BIB rack		1

Please contact us regarding BIB Rack Assembly options!



# BIB ACCESSORIES

### **BIB ACCESSORIES**

MODEL #	DESCRIPTION	PK
RL-1	Adjustable leveler for BIB rack, 3/8" to 1 1/4"	1
PR#517	FloJet Pump with tube and Coca- Cola connector	1
RC-1S	CO <sub>2</sub> Restraining Chain 3' with clip	1
CM-1FJ	Mount for Lancer and McCann carbonators; mounts on wall or shelf. (13 3/4" X 19" X 13 1/4")	1
CM-3FJ	Mount for Lancer and McCann carbonators. Stands on floor or can be mounted on wall. (8" X 19 1/4" X 12 1/4"), powder-coated black	1
36-0133-00	Oetiker Clamp #13.3	100/box
36-0170-00	Oetiker Clamp #17.0	100/box
C2-SFFJ	Spacer Frame for 2-BFFJ (17"D X 28"L X 11"H)	4/box
C3-SFFJ	Spacer Frame for 3-BFFJ (17"D X 39"L X 11"H)	4/box







ISA-2FJ

CM-1FJ





RL-1

CM-3FJ





Please contact us regarding BIB Rack Assembly options! Questions? Contact us at sales@taprite.com

36-0170-00

36-0133-00



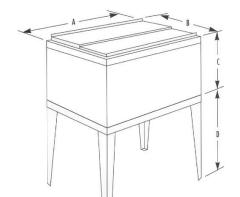
RC-1S

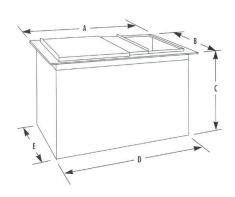


# 92 ICE CHESTS & ACCESSORIES



# ICE CHESTS











FS-1522-8



FS-2123-7



FS-2123-9

### **KEEP IT COOL WITH TAPRITE ICE CHESTS!**

- All stainless steel construction
- Guaranteed void-free, foamed-in-place insulation
- Available with sealed-in 7,8,9 circuit cold plates Ice chests available in free-standing and drop-in sizes; includes 60lb, 80lb, and 100lb capacities.

### **FREE STANDING**

OPTIONS	ICE CAPACITY	Α	В	С	D
1522	60lbs	22"	15"	14 1/4"	19 1/4"
2123	80lbs	23"	21"	14 1⁄4"	19¼"
2123	100lbs	23"	21"	18 1⁄4"	15¼"

### **DROP-IN**

OPTIONS	ICE CAPACITY	Α	В	С	D	С
1522	60lbs	23 7/8"	16 7/8"	14 1/4"	22"	15"
2123	80lbs	24 ¾"	22 ¾"	14 1/4"	23"	21"
2123	100lbs	24 ¾"	22 ¾"	18 1⁄4"	23"	21"

### **FREE STANDING**

\*Stainless steel construction; complete with lids

Starriess Steer construction, complete with has			
MODEL #	DESCRIPTION	ICE CAPACITY	
FS-1522-7	15" X 22" Ice chest with 7 circuit pre-mix cold plate	60 lbs	
FS-1522-8	15" X 22" Ice Chest with 8 circuit post-mix cold plate	60 lbs	
FS-2123-7	21" X 23" Ice Chest with 7 circuit pre-mix cold plate	80 lbs	
FS-2123-9	21" X 23" Ice Chest with 9 circuit post-mix cold plate	80 lbs	
FS-2123-9-100	21" X 23" Ice Chest with 9 circuit post-mix cold plate	100 lbs	



FS-2123-9-100



# 94 ICE CHESTS

### **DROP-IN**

**MODEL #** 

FS-1522-8LS

FS-2123-9LS

**LEG STANDS** 

**MODEL** #

LS-1522-KD

LS-2123-100

\*Stainless steel construction; complete with lids

FREE STANDING COMBO KITS

\*Note: Ice chests in combo kits are NSF approved.

**DESCRIPTION** 

with knock-down leg stand (one box)

with knock-down leg stand (one box)

**DESCRIPTION** 

MODEL #	DESCRIPTION
DI-1522-7	15" X 22" Ice Chest with 8 circuit post- mix cold plate Ice Capacity - 60 lbs
DI-1522-8	15" X 22" Ice Chest with 8 circuit post- mix cold plate Ice Capacity - 60 lbs
DI-2123-7	21" X 23" Ice Chest with 7 circuit premix cold plate Ice Capacity - 80 lbs
DI-2123-9	21" X 23" Ice Chest with 9 circuit post- mix cold plate Ice Capacity - 80 lbs
DI-2123-9-100	21"X 23" Ice Chest with 9 circuit post- mix cold plate Ice Capacity - 100 lbs



DI-1522-7 FS-1522-8LS





DI-1522-8

FS-2123-9LS





DI-2123-7

LS-1522-KD





DI-2123-9

21" x 23" Knock-Down leg stand LS-2123-KD

Free Standing 1522, 8 circuit, PSMX

Free Standing 2123, 9 circuit, PSMX

15" x22' Knock-Down leg stand

21" x 23" Welded leg stand - 100lb

capacity

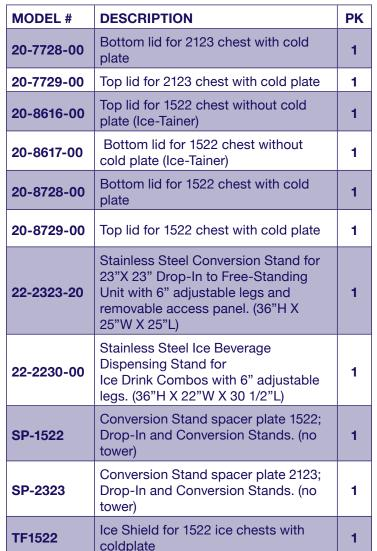



LS-2123-100





### 95

# TAPRITE OFFERS A WIDE RANGE OF QUALITY ICE CHEST ACCESSORIES!











# 96 SODA CARBONATION TESTER



# SODA CARBINATION TESTER



The Taprite  $\mathrm{CO}_2$  Carbonation Tester is agreat maintenance tool when carbonation levels need to be checked. Simply samplethe soda in the canister, record the pressureand temperature, then cross-reference thedata on the easy-to-read table.

### **SODA CARBONATION TESTER 2701G**

- A must use for your maintenance program!
- Black anodized aluminum cap for durability
- Factory-calibrated for accuracy
- Easy-to-read carbonation table for quick diagnosis
- Gauge protection rubber boot to minimize wear & tear



Questions? Contact us at sales@taprite.com



### HOSES, NIPPLES, DIAPHRAGM & CAPSULE SEAT ASSEMBLIES

# 740-12 740-19

7000-3A

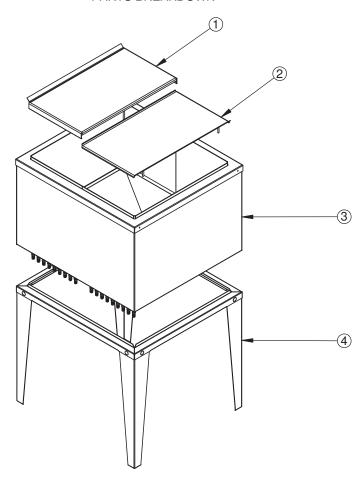
### **ICE CHEST ACCESSORIES**

CE CHEST ACCESSORIES			
MODEL#	DESCRIPTION	PK	
440-12	Nipple assembly, ¼" NPT right hand X CO <sub>2</sub> , 1 1/2" long	хх	
618L	Nipple ¼" NPT right hand x ¼" NPT left hand	xx	
6618BL-2	Nipple ¼" NPT left hand X ¼" NPT left hand, 1 7/8" long	хх	
740-12	Nipple assembly, CO <sub>2</sub> with O-ring left hand, 2 5/8" Long	1	
740-12N	Nipple assembly, 3" L, for nitrogen tank, with O-ring left hand	xx	
740-19	Nipple Assembly with flat seal, left hand and CO <sub>2</sub> nut	1	
740-20	Nipple Assembly with O-ring, left hand and CO <sub>2</sub> nut	хх	
740-19N	Nipple Assembly & Nitrogen Nut	xx	
<b>7000-3A</b> 3 foot high pressure hose assembly 1/4" flare female X CO <sub>2</sub>		1	
7000-6A	6 foot high pressure hose assembly, 1/4" flare female (swivel) X CO <sub>2</sub>	1	
7000-6NA	6 foot high pressure hose assembly, 1/4" NPT female X CO <sub>2</sub>	xx	
7000-9A	9 foot high pressure hose assembly, 1/4" flare female X CO <sub>2</sub> 7500-1 Hose Assemb	xx	
7500-1 Hose Assembly 18", ¼" NPT flare female X ¼" flare female, elbow		xx	

7000-6A

# **100** FS-2123-9LS ICE CHEST

# FS-2123-9LS FREE STANDING ICE CHEST PARTS BREAKDOWN

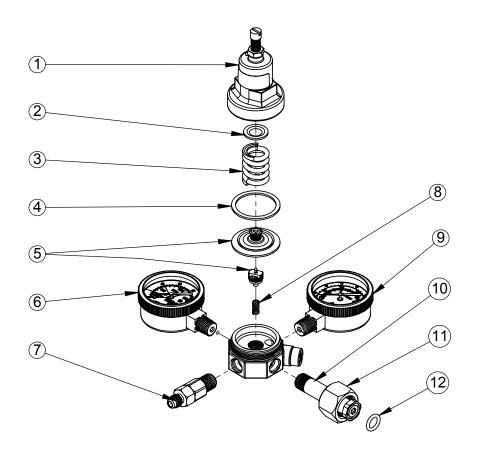


ITEM	PART NO	DESCRIPTION
1. 2. 3.	20-7729-00 20-7728-00 FS-2123-9	-TOP LID, 2123 -BOTTOM LID, 2123 -FREE STANDING 2123 CHEST WITH 9 CIRCUIT, POSTMIX COLD PLATE
4.	LS-2123-KD	-2123 KNOCK-DOWN LEG STAND



### **3741 REGULATOR ASSEMBLY**

PARTS BREAKDOWN



<u>ITEM</u>	PART NO	DESCRIPTION
1.	3740-2PA ***	-SMALL ZINC BONNET, BLACK
2. 3.	***	-SPRING RETAINER
3. 4.	***	-HIGH PRESSURE DIAPHRAGM SPRING -DIAPHRAGM/BONNET GASKET
5.	3740-17	-DIAPHRAGM REPAIR KIT - 1.6" BALL & SOCKET
•	2222 2222	TYPE DIAPHRAGM, CAPSULE, AND O-RING (ITEM 12)
6.	6603-2000	-2000 PSI TANK GAÚGE, LEFT HAND THREAD
7.	5436A	-1/4" SAE FLARE FITTING WITH BALL CHECK
8.	***	-CAPSULE SPRING
8. 9.	5605	-160 PSI GAUGE
10.	740-12	-CO2 TANK NIPPLE, WITH O-RING, LEFT HAND THREAD
11.	440-13UD	-CO2 TANK NUT
12.	2406-11	-O-RING FOR TANK FITTING

\*\*\* NOT NORMALLY REPLACED WHEN REPAIRING REGULATOR

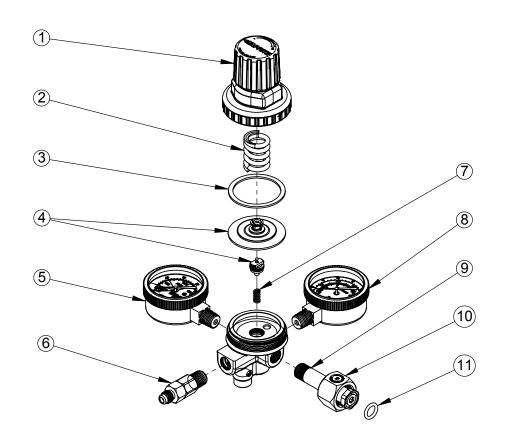


taprite.com 800-779-8488

# 102 T5741PMHPBK REGULATOR ASSEMBLY

### **T5741PMHPBK REGULATOR ASSEMBLY**

PARTS BREAKDOWN



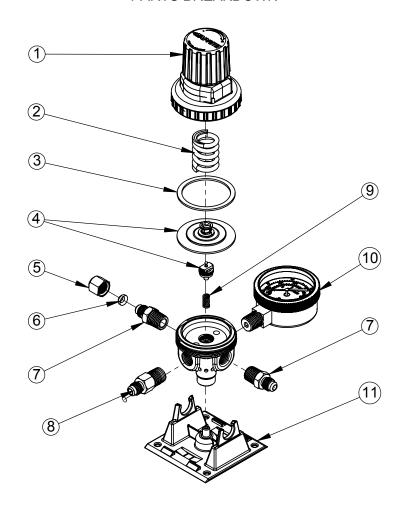
<u>ITEM</u>	PART NO	DESCRIPTION
1. 2.	740-603 ***	-POLY BONNET ASSEMBLY, BLACK CAP -HIGH PRESSURE DIAPHRAGM SPRING
2. 3.	***	-DIAPHRAGM/BONNET GASKET
4.	7740-15N	-DIAPHRAGM REPAIR KIT - 2" BALL/SOCKET TYPE DIAPHRAGM, CAPSULE, AND O-RING (ITEM 11)
5.	6603-2000	-2000 PSI TANK GAUGE, LEFT HAND THREAD
6. 7.	5436A ***	-1/4" SAE FLARE FITTING WITH BALL CHECK -CAPSULE SPRING
8.	5605	-160 PSI GAUGE
9.	740-12	-CO2 TANK NIPPLE WITH O-RING, LEFT HAND THREAD
10.	440-13UD	-CO2 TANK NUT
11.	2406-11	-O-RING FOR CO2 TANK FITTING

\*\*\* NOT NORMALLY REPLACED WHEN REPAIRING REGULATOR



### **T5261SN REGULATOR ASSEMBLY**

PARTS BREAKDOWN



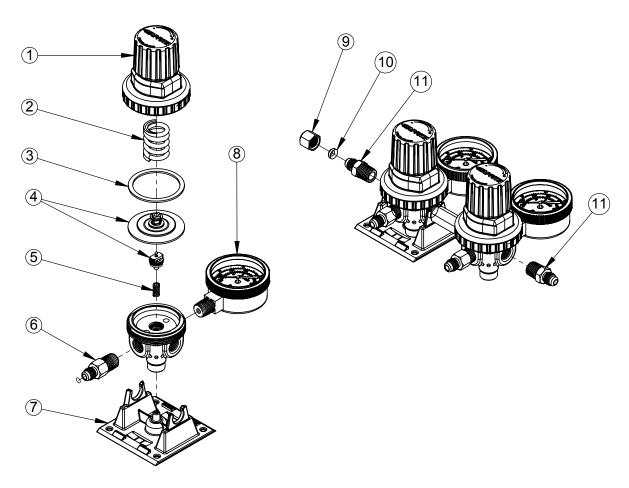
<u>ITEM</u>	PART NO	DESCRIPTION
1.	740-601 ***	-POLY BONNET ASSEMBLY, GOLD CAP
2. 3.	***	-HIGH PRESSURE DIAPHRÄGM SPRING -DIAPHRAGM/BONNET GASKET
4.	7740-15	-DIAPHRAGM REPAIR KIT - 2" BALL/SOCKET TYPE
5.	5232B	DIAPHRAGM, CAPSULE, AND FLAT SEAL -CAP, 1/4" SAE FLARE
5. 6.	3232D ***	-CAP, 1/4 SAE FLARE -FLARE WASHER
7.	5153B	-1/4" SAE FLARE FITTING
8.	5436	-1/4" SAE FLARE FITTING WITH BALL CHECK
9.	***	-CAPSULE SPRING
10.	624-1	-100 PSI GAUGE
11.	08-1080-00	-POLY BRACKET, SNAP FIT

<sup>\*\*\*</sup> NOT NORMALLY REPLACED WHEN REPAIRING REGULATOR



# 104 T5272SNG REGULATOR ASSEMBLY

### **T5272SNG REGULATOR ASSEMBLY**



<u>ITEM</u>	PART NO	DESCRIPTION
1.	740-601 ***	-POLY BONNET ASSEMBLY, GOLD CAP -HIGH PRESSURE DIAPHRAGM SPRING
2. 3.	***	-DIAPHRAGM/BONNET GASKET
4.	7740-15	-DIAPHRAGM REPAIR KIT - 2" BALL/SOCKET TYPE
5.	***	DIAPHRAGM, CAPSULE, AND FLAT SEAL -CAPSULE SPRING
5. 6.	5436	-1/4" SAE FLARE FITTING WITH BALL CHECK
7.	08-1080-00	-POLY BRACKET, SNAP FIT
8. 9.	624-1 5232B	-100 PSI GAUGE -CAP, 1/4" SAE FLARE
9. 10.	3232D ***	-FLARE WASHER
11.	5153B	-1/4" SAE FLARE FITTING

\*\*\* NOT NORMALLY REPLACED WHEN REPAIRING REGULATOR



# POLICIES AND PROCEDURES 105

While many items can be shipped within 24-48 hours of order placement, the standard lead time on build-to-stock items is 5-7 business days, not including transit time. Lead time on non-stock items, custom items and other items may vary.

Complete orders received before 12:00 p.m. CST will be processed the same business day. LTL orders marked for same-day shipping must be received before noon. Small package orders marked for same-day shipping must be received before 12:00 p.m. CST. Same day shipping may not be available for TL or all LTL shipments.

Minimum order/invoice amount is \$200.00USD. Orders that do not meet the minimum are subject to a \$25.00 service fee, which will be added to the total amount invoiced.

Taprite will make every effort to ensure the accuracy of information in customer orders. We do reserve the right to make corrections or substitutions if errors occur. Prices and product specifications are subject to change without notice.

Returns unrelated to product defects may be subject to a 25% restocking fee. Such items must be returned unused, in original condition and include original packaging, documentation, warranty cards, manuals, and accessories. No special order or custom merchandise will be accepted for return. Before merchandise is returned to Taprite, for any reason, a Return Material Authorization (RMA) number must be obtained from our Customer Service Department (800-779-8488 or sales@taprite.com). Please contact our Customer Service Department for further information on returns policy.

All catalogs and pricing editions produced by Taprite are for the wholesale beverage equipment trade only. All sales are strictly business-to-business.

# 106 LIMITED WARRANTY

Taprite warrants its products to be free of defects in material and or workmanship for a period of one (1) year after the purchase by the customer from Taprite. During the one (1) year period, the product must have been installed properly by a qualified technician and utilized in or on equipment compatible with said product. During the one (1) year period, Taprite will, at its option, at no charge to the customer either repair or replace the product with a new or reconditioned product, but not labor to remove or re-install the product.

This limited warranty does not include service to diagnose a claimed malfunction in this product at any location other than at Taprite headquarters, nor to repair damage due to accident or misuse, improper installation, incompatibility with chemicals or accessories not manufactured by Taprite. Claims for warranty are limited to transaction between Taprite and the original buyer of record. Consumers and/or end users who have made purchases through third parties, i.e., through resellers, should submit any claims for warranty through the original buyer of record.

All other expressed and implied warranties for this product including the warranties of merchantability and fitness for a particular purpose are hereby disclaimed. (Some jurisdictions do not allow exclusion of implied warranties, nor limitations on how long an implied warranty lasts, so the above limitations may not apply to you.)

If this product is not free from defect as warranted above your sole and exclusive remedy shall be repair or replacement as provided herein. In no event will Taprite be liable to the customer or third party for any damages in excess of the purchase price of the product. This limitation applies to damage of any kind including any direct or indirect damages, lost profits, lost investments capital or savings, other special incidental exemplary or consequential damages, whether for breach of contract, tort or otherwise, or whether arising out of the use or inability to use such product even if Taprite has been advised or the possibility of such damages or any other party.

This warranty gives you your legal rights. You may also have additional rights which may vary from jurisdiction to jurisdiction.





# "Don't risk system failures with inferior equipment! Do it right - choose Taprite!"





# Helping Companies Profit From Every Pour!





3248 Northwestern Dr. San Antonio, TX 78238 sales@taprite.com 800-779-8488 www.taprite.com

