

WINE REFRIGERATORS

L3015UI1WPR – 15 Inch Single Zone Undercounter Wine Refrigerator, Panel Ready



FEATURES:

- The soft close Everglide[™] shelves and Everglide[®] hinges help dampen vibration and ensure a smooth cooling and storage experience
- Fully adjustable shelves move up and down vertical tracking to allow for a wide range of heights
- Best-in-class cabinet lighting runs the entire interior length of three sides with versatile LED color options: blue, white and amber
- · Commercial grade 304 stainless steel interior and exterior cabinet
- Precision cooling to drive air evenly throughout the interior, preventing unwanted hotspots
- Low-E, double-pane glass door with a layer of argon gas to maximize energy efficiency and deter harmful UV rays

ADDITIONAL FEATURES:

- Includes five (5) full extension wine shelves plus one (1) shallow bottom shelf to fully utilize interior space
- The integrated door lock, door ajar alarm and temperature alarm provide an added layer of security
- Vibration-dampening wire shelves with stainless steel decorative fronts are both stylish and functional
- Zero-clearance door hinges allow for a seamless installation with adjacent cabinetry
- Temperature range: 39°F–65°F

Please note: Panel ready appliances are designed to utilize custom panels to match your cabinetry. The panel ready finish option does not include the pictured wood paneling.

WARRANTY:

- Three (3) Years Parts and Labor
- Six (6) Years Sealed System Parts
- See Complete Warranty for Details



Model	Voltage	Door Swing	Finish
L3015UI1WPR-LH	115V	Left Hinge	Panel Ready
L3015UI1WPR-RH	115V	Right Hinge	Panel Ready

ACCESSORIES:

Model	Description	Finish
HDLPRO	PRO Style Handle for Undercounter Models	Stainless Steel
PL3024UI2WSG28	Replacement Carbon Filter	Gray
PL3015UI1WSG31	Additional Main Wine Shelf with Trim and Sliding Rack	Black

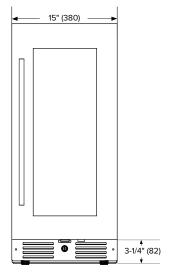


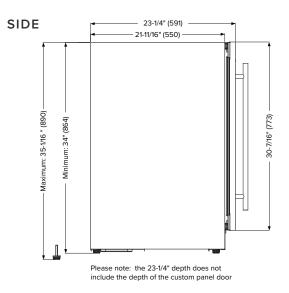




DIMENSIONS:

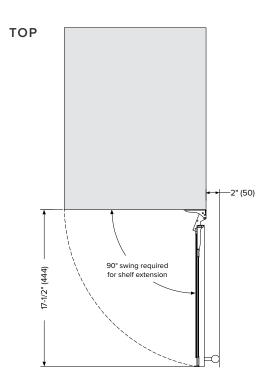
FRONT





SPECIFICATIONS:

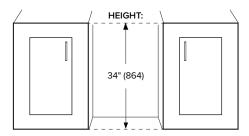
Model#	L3015UI1WPR
Capacity (750 mL Wine Bottles)	23
Capacity (Volume)	2.89 cu ft
Product Depth	23-1/4"
Product Height (Min)	34"
Product Width	15"
Product Weight	134 lbs.
Refrigerant Type	R600a
Temperature Range	39°F-65°F
Power Cord Length	6.5'
Amps	1.5
Electric Supply	115 VAC, 60 Hz

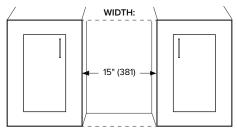


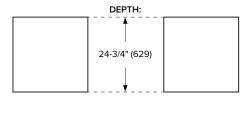
INSTALLATION NOTES:

- The plug requires an additional 2" for clearance; a recessed receptacle may be required for fully recessed installations
- Dimensions in parentheses are in millimeters
- Cutout dimensions are based off a standard 3/4" panel overlay

CUTOUT DIMENSIONS







NEMA 5-15P