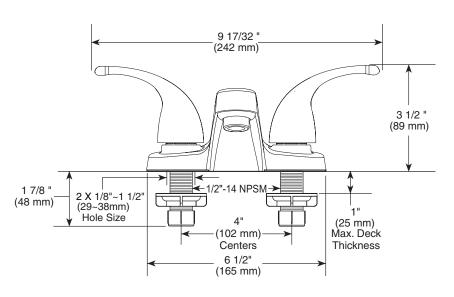
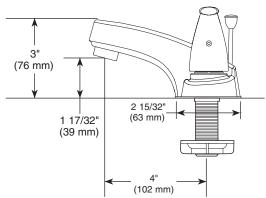
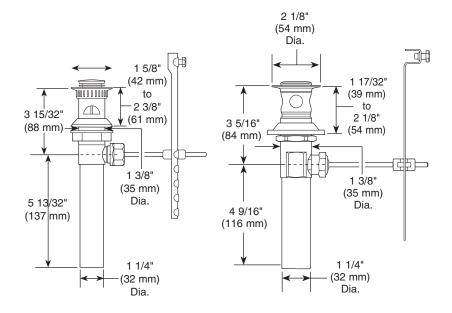
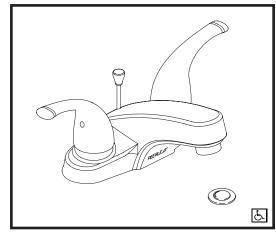
# 









### **LAVATORY FAUCET**

• Two handle, metal lever, centerset lavatory faucet; model P299628LF plastic pop-up drain assembly, and model P299628LF-M with metal pop-up drain assembly.

### **STANDARD SPECIFICATIONS**

- Two handle lavatory faucets for exposed mounting on 3 hole sinks with 4" centers.
- The fully replaceable, washerless valve design rotates from the full-off position to the full-on position
- The valve stems on the hot and cold stems are interchangeable.
- 1/2" 14 NPSM threaded male inlet shanks.
- Max. 1.5 gpm @ 60 PSI, 5.7 L/min @ 414 kPa

# **WARRANTY**

- Lifetime limited warranty on parts (other than electronic parts and batteries) and finishes: or, for commercial users, for 5 years from date of purchase.
- 5 year limited warranty on electronic parts (other than batteries); or, for commercial users, for 1 year from the date of purchase. No warranty is provided on batteries.



## **COMPLIES WITH:**

- ASME A112.18.1 / CSA B125.1ASME A112.18.2 / CSA B125.2
- Landicates compliance to ICC/ANSI A117.1
- EPA WaterSense®

Verified compliant with 0.25% weighted average Pb content regulations.