Specification Sheet Model: AIMG151GSSI ICE MAKER



15-Inch Indoor Gourmet Ice Maker with Gravity Drain, Stainless Steel Door

Features

- 56 lbs total daily ice production capacity (50° water/70° air temperature)
- Clear, gourmet-style ice cubes, perfect for a variety of beverages
- 26-lbs bin storage capacity
- Wash mode for easy maintenance
- Ice scoop and 5/8" I.D. drain hose included
- ETL listed to the NSF-12 sanitation standard

Warranty

- One (1) year parts and labor
- Five (5) years sealed system parts
- See complete warranty for details



Model Details

Model	Voltage	Door Swing	Finish
AIMG151GSSILH	115V	Left Hinge	Stainless Steel
AIMG151GSSIRH	115V	Right Hinge	Stainless Steel

Accessories

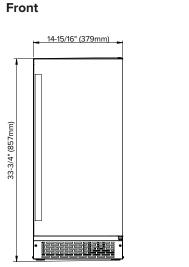
Model	Description	Finish
AIMPUMP1	Add-On Drain Pump for AIMG151 Models	Black/Clear

Ice Cube Details

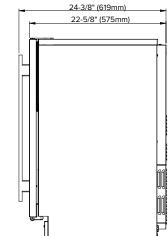
Cube Type	Ice Cube Dimensions	Ice Shape
Gourmet	1-1/4" W x 1-3/8" L x 1-3/8" H	



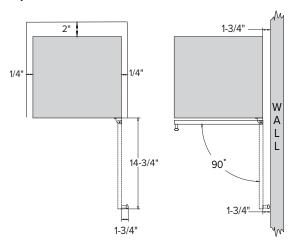




Side



Тор



Installation Notes

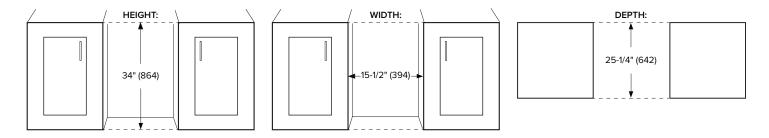
- Dimensions in parentheses are in millimeters
- Note: It is strongly advised to always use a water filter with your ice maker

Specifications	
Model#	AIMG151GSSI
Daily Production Capacity (lbs/24hr)	56*
Storage Capacity (Ibs)	26
Cube Type	Gourmet
Product Depth	22-5/8"
Depth with Handle	24-3/8"
Product Height	33-3/4"
Product Width	14-15/16"
Net Weight (lbs)	104
Water Inlet Size	1/4"
Drain Inlet Size	5/8"
Refrigerant	R134a
Cord Length (in.)	92
Amperage	4
Electric Supply	115V, 60 Hz

*50° water/70° air temp under electric supply (70° water/90° air temp = 46 lbs/day ice production)



Cutout Dimensions



Specifications are subject to change without notice. Visit Avallon.com for the latest information.